RESEARCH ARTICLE



Chasitermes pax, a new genus and species of soldierless termite (Termitidae, Apicotermitinae) from the island of Trinidad

Rudolf H. Scheffrahn¹, Tiago F. Carrijo²

I Fort Lauderdale Research and Education Center, Institute for Food and Agricultural Sciences, University of Florida, 3205 College Avenue, Davie, Florida 33314, USA 2 Centro de Ciências Naturais e Humanas, Universidade Federal do ABC, Rua Arcturus 03, Jardim Antares, 09606-070, São Bernardo do Campo, SP, Brazil

Corresponding author: Rudolf H. Scheffrahn (rhsc@ufl.edu)

Academic editor: Eliana Cancello Received 16 September 2022 Accepted 28 November 2022 Published 11 January 2023	
https://zoobank.org/DEE0DCAA-0348-4B4A-9990-A989D913651E	

Citation: Scheffrahn RH, Carrijo TF (2023) *Chasitermes pax*, a new genus and species of soldierless termite (Termitidae, Apicotermitinae) from the island of Trinidad. ZooKeys 1139: 127–136. https://doi.org/10.3897/zookeys.1139.94972

Abstract

Chasitermes pax Scheffrahn & Carrijo **gen. et sp. nov.** is described from workers collected from a single colony in the Northern Range of Trinidad. The shape and texture of the unsclerotized enteric valve, tubular shape of the enteric valve seating, and prominent spherical mesenteric tongue of *C. pax* are the diagnostic characters for both the genus and species. A Bayesian phylogenetic analysis using the COI gene and including all neotropical Apicotermitinae genera described to date supports the new genus as a distinct terminal.

Keywords

Anoplotermes-group, enteric valve, Isoptera, Neotropics, new species, taxonomy

Introduction

The soldierless termites of the New World form a monophyletic clade (Romero Arias et al. 2021) that comprises 16–47% of the termite diversity in Amazonian ecosystems (Bourguignon et al. 2016b). Although the richness of soldierless taxa is recognized, most have not yet been described (Bourguignon et al. 2016b). Originally, all neotropical soldierless termites were placed in the genus *Anoplotermes* Müller, 1873. Recognition

Copyright Rudolf H. Scheffrahn & Tiago F. Carrijo. This is an open access article distributed under the terms of the Creative Commons Attribution License (CC BY 4.0), which permits unrestricted use, distribution, and reproduction in any medium, provided the original author and source are credited. of much greater taxonomic diversity began with Mathews (1977) who described *Grigiotermes* and *Ruptitermes*, and Fontes (1986) who described *Aparatermes* and *Tetimatermes*. Fontes (1992) provided the first identification key for workers of these five genera. The descriptions of *Longustitermes* (Bourguignon et al. 2010), *Compositermes* (Scheffrahn 2013), *Amplucrutermes, Humutermes, Hydrecotermes, Patawatermes*, and *Rubeotermes* (Bourguignon et al. 2016a), *Disjunctitermes* (Scheffrahn et al. 2017), *Echinotermes* and *Rustitermes* (Castro et al. 2018, 2020, respectively) and, for now, *Tonsuritermes* and *Dissimulitermes* (Constantini et al. 2018, 2020, respectively) have expanded the defined diversity of neotropical soldierless taxa.

Trinidad and Tobago are continental islands that separated from Venezuela during the Holocene (Comeau 1992; Mychajliw et al. 2020). As such, they have a rich diversity of Amazonian flora and fauna. The University of Florida Termite Collection (UFTC) database shows that 24 described and undescribed genera of Apicotermitinae occur on the islands (Scheffrahn 2019); about the same number as northern Venezuela (Scheffrahn 2019) and possibly somewhat more in French Guiana (Davies 2002; Bourguignon et al. 2013).

In this paper we describe *Chasitermes pax* gen. et sp. nov. based on the morphology of the worker caste and molecular data.

Materials and methods

Workers were collected and preserved in 85% ethanol. External and internal dissections were suspended in Purell Instant Hand Sanitizer in a plastic Petri dish and photographed using a Leica M205C stereomicroscope controlled by Leica Application Suite ver. 3.0 montage software. The enteric valve (EV) was prepared by removing the entire worker proctodeal segment (P2) section in ethanol. Food particles were expelled from the P2 tube by pressure manipulation. The tube was quickly submerged in a droplet of PVA medium (BioQuip Products Inc.) which, by further manipulation, eased muscle detachment. The remaining EV cuticle was left intact or longitudinally cut, splayed open, and mounted on a microscope slide using the PVA medium. The EV was photographed with a Leica CTR 5500 compound microscope with phase-contrast optics using the same montage software. Terminology of the worker gut follows that of Sands (1972) and Noirot (2001). Mandible terminology as in Sands (1972) except for the left subsidiary fourth marginal tooth which was clarified and redefined as the "premolar process" (Constantini et al. 2020).

The barcode region of the mitochondrial gene cytochrome c Oxidase subunit I (COI) of *Chasitermes pax* was obtained by DNA extraction and PCR performed by the Canadian Centre for DNA Barcoding (BOLD systems) following standard high-throughput protocols (deWaard et al. 2008). The PCR employed the primers *LepF1* and *LepR1* (Hebert et al. 2003) which generated 658bp. A gene tree was created under Bayesian Inference (BI) using the COI. In addition to the sequence of *C. pax*, a total of 56 GenBank or BOLD sequences were used: 36 sequences of neotropical

Apicotermitinae (23 species, 15 genera), eight Old World Apicotermitinae genera, five non-Apicotermitinae Termitidae, and one Rhinotermitidae, [*Heterotermes crinitus* (Emerson)] as the outgroup. Sequences were aligned under MUSCLE algorithm implemented in Geneious ver. 9.1.8 (Biomatters Ltd., Auckland, New Zealand). Substitution model used (GTR+I+G) was selected through the Akaike Information Criterion (AIC) with the software jModelTest2 (Darriba et al. 2012). The XML input files were generated with BEAUti ver. 1.8.0, and the BI was performed with BEAST ver. 1.8.0 (Drummond et al. 2012). A Yule speciation process was used as the tree prior. Three Markov chain Monte Carlo (MCMC) searches were conducted independently, each one for 20,000,000 generations, and they were combined to search the most probable tree. Convergence and stationarity were assessed with Tracer ver. 1.5 (Rambaut et al. 2014) and the first 100 trees were discarded as burn-in with TreeAnnotator ver. 1.8.0 and visualized using FigTree ver. 1.3.1.

Taxonomy

Chasitermes Scheffrahn & Carrijo, gen. nov. https://zoobank.org/84F91A07-5829-4250-84EB-305E9BCFE300

Type-species. Chasitermes pax Scheffrahn & Carrijo, sp. nov.

Diagnosis. The combination of unsclerotized rectangular EVA cushions, a tubular extension of EVS, and a prominent spherical mesenteric tongue make *C. pax* unique among all Apicotermitinae genera.

Description. Imago unknown. Worker. (Figs 1-4). Monomorphic. Head capsule and antennae light yellowish. Head covered with ca 50 longer (0.1 mm) setae and a few shorter ones (Fig. 1). In lateral view, dorsal surface of the head capsule slightly convex; postclypeus is moderately inflated. Antennae with 14 articles (formula $2>3\approx4<5$). Pronotum with about 20 long setae concentrated mainly at the borders and a few shorter ones. Mandibles with apical teeth very prominent; left mandible with M1 triangulate, shorter than apical; premolar process longer than M3 (Fig. 2A). Apical tooth of right mandible as long as that of left but narrower; M1 as long as M2. Fore tibia moderately inflated (Fig. 2C) with about a dozen thick posterior setae concentrated at the distal half; lateral and anterior surfaces with thinner long and shorter setae. Digestive tube (Fig. 3 with abbreviations) with voluminous crop; mesenteron forming half circle; mixed segment with prominent spherical mesenteric tongue. First proctodeal segment (P1) widens to maximum diameter before P2, enteric valve seating (EVS) slightly trilobed. Third proctodeal segment (P3) with long tubular extension of the EVS seating to main reservoir (Fig. 4C) then narrowing again toward P4 (Fig. 3D). Cuticle of EVA without sclerotization (Fig. 4A, B) forming six rectangular cushions with about 100 scales each (Fig. 4A). Scales proximal to P1 subrectangular, each with 5-10 creases; scales in distal one-third lacking creases, more scale-like with long fringes (Fig. 4B). Measurements are provided in Table 1.




Figure 1. *Chasitermes pax* gen. et sp. nov. A right lateral habitus of worker B lateral and C dorsal views of head.

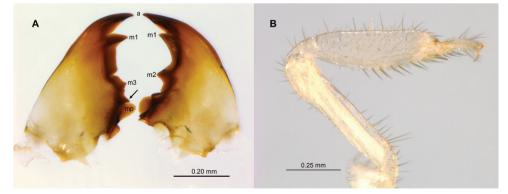


Figure 2. *Chasitermes pax* gen. et sp. nov. **A** mandibles (abbreviations: a = apical, m1-m3 = marginal teeth, mp = molar process, arrow = premolar process (Constantini *et al.* 2020) **B** right fore tibia.

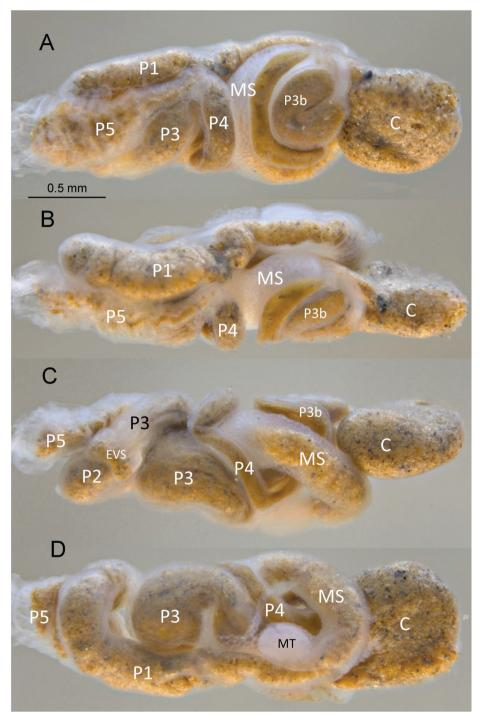


Figure 3. *Chasitermes pax* gen. et sp. nov. digestive tube **A** dorsal **B** right **C** left, and **D** ventral (abbreviations: C = crop, EVS = enteric valve seating, MS = mesenteron, MT = mesenteric tongue, P1–P5 = proctodeal segments).

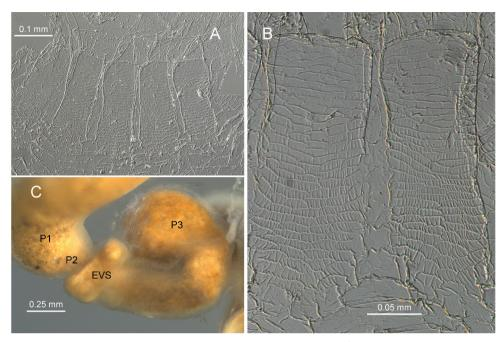


Figure 4. *Chasitermes pax* gen. et sp. nov. **A** spliced whole mount of enteric valve armature (rightmost cushion torn) **B** close-up of two cushions **C** region encompassing EVS (abbreviations as in Fig. 3).

Table 1. Measurements (mm, N = 10) of *Chasitermes pax* gen. et sp. nov. workers.

	Max.	Min.	Mean
Length of head to lateral base of mandibles	0.77	0.70	0.73
Maximum head width	0.93	0.82	0.85
Length of hind tibia	0.77	0.67	0.72
Length of postclypeus	0.25	0.18	0.21
Width of postclypeus	0.44	0.39	0.40
Length of fore tibia	0.67	0.53	0.60
Width of fore tibia	0.18	0.12	0.15
Fore tibia width:length ratio	0.30	0.21	0.25

Remarks. The single most diagnostic character of the *C. pax* worker is the enteric valve armature which has unsclerotized rectangular cushions composed of creased or fringed scales. The tubular extension of the EVS in *C. pax* is closest to *Patawatermes nigripunctatus* (Emerson, 1925) but is much longer in the former and *P. nigripunctatus* lacks a trilobed enteric valve seating. The left mandible of *C. pax* has prominent premolar process closest to *Patawatermes turricola* (Silvestri, 1901) but it is narrower and longer in the former.

Etymology. Named in honor of the collector, James A. Chase.

Chasitermes pax Scheffrahn & Carrijo, sp. nov. https://zoobank.org/3458C43A-3215-49A1-BE7F-A27761032D7D

Type locality. Tunapuna, island of Trinidad.

Material examined. REPUBLIC OF TRINIDAD AND TOBAGO, TUNAPUNA (10.667, -61.396), elev. 248 m, 4JAN2012, J. Chase, UFTC no. TT2188 holotype worker and about 75 additional workers.

Diagnosis and description. As described for the genus.

Etymology. The species is named for the Pax Guest House where we stayed during our expeditions to Trinidad. It is on the tranquil and inspirational property of the Mount Saint Benedict Abby which encompasses the type locality of *C. pax.* "Pax" is latin for "peace", and represents a noun in apposition.

Ecology and distribution. The *C. pax* workers were collected under a stone. Gut contents confirm that *C. pax* feeds on soil organic matter. So far, this species is only known from the Northern Range on the island of Trinidad.

Molecular analysis. The gene tree recovered *Chasitermes pax* as sister group to *Rubeotermes*, but with very low posterior probability. The low branch support for most major clades in the neotropical Apicotermitinae should be interpreted as a polytomy (Fig. 5).




Figure 5. Bayesian phylogenetic tree of the Apicotermitinae subfamily using the COI region. *Chasitermes pax* gen. et sp. nov. is shown in red. Branch support is posterior probability.

Discussion

Advances in the taxonomy, phylogeny, biogeography, ecology of the Apicotermitinae are ongoing (Bourguignon et al. 2016b, Romero Arias et al. 2021). One area of study that remains poorly understood is the physiology, especially, digestive physiology and its relationship with the gut morphology of these mostly soil-feeding insects. Work by Andres Brune and colleagues (e.g., Schmitt-Wagner and Brune 1999; Brune and Friedrich 2000) provided some insight into the digestive process of the soil-feeding Cubitermitinae. Are there similarities with the Apicotermitinae? What role does such different EVAs, like those of *Chasitermes* gen. nov. and *Patawatermes*, have in the inoculation of the food bolus (Scheffrahn 2013) by the myriad of bacteria (Bourguignon et al. 2018) occurring in the enteric valve seating (suggestively called a "bacterial pouch" by Noirot (2001)? Finally, is the singular P3 shape of *Chasitermes pax* related to a different diet or bacterial biota? The present work does not directly contribute to the advances in this particular field, but we hope to instigate terminologists to seek the answers linking the morphology, such as those described here, to the function and biology of the groups.

Acknowledgements

The authors thank Jim Chase for his uncompromising, energetic, and enthusiastic attitude toward termite collection over a span of more than 25 years. TFC was funded through a grant from São Paulo Research Foundation (FAPESP, #2020/06041-4).

References

- Bourguignon T, Scheffrahn RH, Křeček J, Nagy ZT, Sonet G, Roisin Y (2010) Towards a revision of the Neotropical soldierless termites (Isoptera: Termitidae): redescription of the genus *Anoplotermes* and description of *Longustitermes*, gen. nov. Invertebrate Systematics 24(4): 357–370. https://doi.org/10.1071/IS10012
- Bourguignon T, Šobotník J, Hanus R, Krasulov J, Vrkoslav V, Cvačka J, Roisin Y (2013) Delineating species boundaries using an iterative taxonomic approach: The case of soldierless termites (Isoptera, Termitidae, Apicotermitinae). Molecular Phylogenetics and Evolution 69(3): 694–703. https://doi.org/10.1016/j.ympev.2013.07.007
- Bourguignon T, Scheffrahn RH, Nagy ZT, Sonet G, Host B, Roisin Y (2016a) Towards a revision of the Neotropical soldierless termites (Isoptera: Termitidae): redescription of the genus *Grigiotermes* Mathews and description of five new genera. Zoological Journal of the Linnean Society 176(1): 15–35. https://doi.org/10.1111/zoj.12305
- Bourguignon T, Šobotník J, Dahlsjö CA, Roisin Y (2016b) The soldierless Apicotermitinae: Insights into a poorly known and ecologically dominant tropical taxon. Insectes Sociaux 63(1): 39–50. https://doi.org/10.1007/s00040-015-0446-y

- Bourguignon T, Lo N, Dietrich C, Šobotník J, Sidek S, Roisin Y, Brun A, Evans TA (2018) Rampant host switching shaped the termite gut microbiome. Current Biology 28(4): 649–654. https://doi.org/10.1016/j.cub.2018.01.035
- Brune A, Friedrich M (2000) Microecology of the termite gut: Structure and function on a microscale. Current Opinion in Microbiology 3(3): 263–269. https://doi.org/10.1016/ S1369-5274(00)00087-4
- Castro D, Scheffrahn RH, Carrijo TF (2018) *Echinotermes biriba*, a new genus and species of soldierless termite from the Colombian and Peruvian Amazon (Termitidae, Apicotermitinae). ZooKeys 748: 21–30. https://doi.org/10.3897/zookeys.748.24253
- Castro D, Constantini JP, Scheffrahn RH, Carrijo TF, Cancello EM (2020) *Rustitermes boteroi*, a new genus and species of soldierless termites (Blattodea, Isoptera, Apicotermitinae) from South America. ZooKeys 922: 35–49. https://doi.org/10.3897/zookeys.922.47347
- Comeau PL (1992) Geological events influencing natural vegetation in Trinidad. Living World, Journal of the Trinidad and Tobago Field Naturalists' Club, 1991–1992: 29–38.
- Constantini JP, Carrijo TF, Palma-Onett V, Scheffrahn R, Carnohan LP, Šobotník J, Cancello EM (2018) *Tonsuritermes*, a new soldierless termite genus and two new species from South America (Blattaria: Isoptera: Termitidae: Apicotermitinae). Zootaxa 4531(3): 383–394. https://doi.org/10.11646/zootaxa.4531.3.4
- Constantini J, Janei V, Costa-Leonardo AM, Cancello EM (2020) Dissimulitermes, a new soldierless termite genus (Blattaria: Isoptera: Termitidae: Apicotermitinae) from the Neotropics and the histology of its dehiscent organ. Insect Systematics & Evolution 52(4): 412–427. https://doi.org/10.1163/1876312X-bja10014
- Darriba D, Taboada GL, Doallo R, Posada D (2012) jModelTest 2: More models, new heuristicsand parallel computing. Nature Methods 9(8): 772–772. https://doi.org/10.1038/ nmeth.2109
- Davies RG (2002) Feeding group responses of a Neotropical termite assemblage to rain forest fragmentation. Oecologia 133(2): 233–242. https://doi.org/10.1007/s00442-002-1011-8
- deWaard JR, Ivanova NV, Hajibabaei M, Hebert PD (2008) Assembling DNA barcodes: analytical protocols. In: Martin C (Ed.) Methods in Molecular Biology: Environmental Genetics, Humana Press Inc., Totowa USA, 275–293. https://doi.org/10.1007/978-1-59745-548-0_15
- Drummond AJ, Suchard MA, Xie D, Rambaut A (2012) Bayesian Phylogenetics with BEAUti and the BEAST 1.7. Molecular Biology and Evolution 29(8): 1969–1973. https://doi. org/10.1093/molbev/mss075
- Fontes LR (1986) Two new genera of soldierless Apicotermitinae from the Neotropical region (Isoptera, Termitidae). Sociobiology 12: 285–297.
- Fontes LR (1992) Key to the genera of New World Apicotermitinae (Isoptera: Termitidae). In: Quintero DA, Aiello A (Eds) Insects of Panama and Mesoamerica. Oxford University Press, New York, 242–248.
- Hebert PD, Cywinska A, Ball S, deWaard J (2003) Biological identifications through DNA barcodes. Proceedings of the Royal Society of London: Series B, Biological Sciences 270(1512): 313–321. https://doi.org/10.1098/rspb.2002.2218

- Mathews AGA (1977) Studies on Termites from the Mato Grosso State, Brazil. Academia Brasileira de Ciências, Rio de Janeiro, 267 pp.
- Mychajliw AM, Mohammed RS, Rice KA, Farrell AB, Rincón AD, McAfee R, McDonald HG, Lindsey EL (2020) The biogeography of "breas": Contextualizing the taphonomy, ecology, and diversity of Trinidad's asphaltic fossil record. Quaternary Science Reviews 232: 106–179. https://doi.org/10.1016/j.quascirev.2020.106179
- Noirot C (2001) The gut of termites (Isoptera). Comparative anatomy, systematics, phylogeny. II. Higher termites (Termitidae). Annales de la Société Entomologique de France 37: 431–471.
- Rambaut A, Suchard MA, Xie D, Drummond AJ (2014) Tracer v1.6. http://tree.bio.ed.ac.uk/ software/tracer/ [23/01/2018]
- Romero Arias J, Boom A, Wang M, Clitheroe C, Šobotník J, Stiblik P, Bourguignon T, Roisin Y (2021) Molecular phylogeny and historical biogeography of Apicotermitinae (Blattodea: Termitidae). Systematic Entomology 46(3): 741–756. https://doi.org/10.1111/syen.12486
- Sands WA (1972) The soldierless termites of Africa (Isoptera: Termitidae). Bulletin of the British Museum (Natural History). Entomology 18: 1–244. https://doi.org/10.5962/p.192782
- Scheffrahn RH (2013) Compositermes vindai (Isoptera: Termitidae: Apicotermitinae), a new genus and species of soldierless termite from the Neotropics. Zootaxa 3652(3): 381–391. https://doi.org/10.11646/zootaxa.3652.3.6
- Scheffrahn RH (2019) University of Florida Termite Collection (UFTC). https://www. termitediversity.org/ [Accessed Aug. 2022]
- Scheffrahn RH, Carrijo TF, Postle AC, Tonini F (2017) *Disjunctitermes insularis*, a new soldierless termite genus and species (Isoptera, Termitidae, Apicotermitinae) from Guadeloupe and Peru. ZooKeys 665: 71–84. https://doi.org/10.3897/zookeys.665.11599
- Schmitt-Wagner D, Brune A (1999) Hydrogen profiles and localization of methanogenic activities in the highly compartmentalized hindgut of soil-feeding higher termites (*Cubitermes* spp.). Applied and Environmental Microbiology 65(10): 4490–4496. https://doi.org/10.1128/AEM.65.10.4490-4496.1999