RESEARCH ARTICLE



Ash-free dry mass values for northcentral USA caddisflies (Insecta, Trichoptera)

David C. Houghton¹, Ryan Lardner¹

I Department of Biology, Hillsdale College, 33 East College Street, Hillsdale, MI 49242, USA

Corresponding author: David C. Houghton (david.houghton@hillsdale.edu)

Academic editor: R. Holzenthal Received 1 January 2020 Accepted 20 April 2020	Published 22 July 2020
http://zoobank.org/8BEB5FC3-09E6-4A4D-A1C1-7047C885A2F8	

Citation: Houghton DC, Lardner R (2020) Ash-free dry mass values for northcentral USA caddisflies (Insecta, Trichoptera). ZooKeys 951: 37–46. https://doi.org/10.3897/zookeys.951.49790

Abstract

Ash-free dry mass (AFDM) values are presented for the adult stage of 63 caddisfly species commonly found throughout the northcentral US. Weights ranged from 0.01 mg for the smallest species to 7.22 mg for the largest. These values represent the first published data on the AFDM of the adult stage of Trichoptera, and can be used in other studies for more precise assessments of stream conditions without destruction of specimens. This increased precision is demonstrated herein by re-analyzing a previously published data set.

Keywords

ash-free dry mass, biomass, caddisfly, Great Lakes, organic, Trichoptera

Introduction

The organic biomass of organisms is one of the most important quantifiable variables in ecological studies. Measurements of biomass are informative about ecosystem production, metabolism, food web ecology, and the overall health and biotic integrity of the community (Enquist and Niklas 2001; Gruner et al. 2008; Eklöf et al. 2017). For aquatic ecosystems, biomass measurements are also indicative of the relative contribution of different functional feeding groups (FFGs), which can be used to assess ecosystem continuity, types and availability of organic carbon, and anthropogenic disturbance (Vannote et al. 1980; Barbour et al. 1999). There are several measurements used to express the biomass of organisms, including wet mass, dry mass, and ash-free dry mass (AFDM). To determine AFDM, specimens are incinerated at temperatures high enough to volatilize organic tissue but not inorganic tissue. The difference between pre-incineration and post-incineration weights reflects the mass of the organic tissue volatized. AFDM is considered the most accurate measurement of biomass since it encompasses the biologically active tissue (Eklöf et al. 2017).

Various parameters of immature aquatic insect assemblages, including their AFDM, have been used for many years to assess the functioning and biotic integrity of aquatic ecosystems. Some challenges to using the immature stage, such as the difficulty of sampling all aquatic microhabitats representatively and identifying specimens to the species level, can be alleviated by using the winged adult stage, particularly that of taxonomically and ecologically diverse groups such as the caddisflies (Trichoptera) (Gerth and Herily 2006; Chessman et al. 2007; Cao and Hawkins 2011; Houghton et al. 2011). Assemblages of caddisfly adults, particularly the relative abundance of specimens within different FFGs, have been shown in several studies to be indicative of stream conditions (Dohet 2002; Houghton 2007; Blinn and Ruiter 2013; Houghton et al. 2018). Such studies, however, treated all specimens equally and did not reflect the differences in biomass between different species. Since the largest caddisfly species are >100× heavier than the smallest species, not accounting for this difference results in a loss of precision. Because measurements of FFG biomass directly relate to the biomass of available carbon sources and, thus, habitat differences, increasing precision in these FFG biomass measurements is of substantial importance.

Due to the necessity of maintaining museum collections of the taxonomically important caddisfly adults, most researchers are understandably reluctant to destroy them in order to obtain AFDM values. Indeed, while many studies have published data on caddisfly larvae (Johnston and Cunjak 1999), we have been unable to find a single one measuring the AFDM of the adult stage, although several have reported dry mass (Svensson 1975; Peterson 1989; Wagner 2002; Wagner 2005; Jannot et al. 2007) or wet mass (Wallace and Howard 1992). The purpose of this study, therefore, was to determine and publish AFDM values of common and abundant caddisfly species in our collection for future ecological studies using adult caddisflies.

Materials and methods

We have been collecting caddisfly adults in the northcentral US since 2000, mostly utilizing an 8-watt ultraviolet light placed over a white pan filled with 80% EtOH. Such devices can capture 1000s of specimens during a single evening of heavy flight activity. Collected specimens are preserved in 80% EtOH for long-term storage, which limits decomposition and loss of organic biomass over time (Wetzel et al. 2005).

Species were chosen for biomass determination largely due to practical considerations. The weight of single specimens of most species is lower than the detection limit of most standard balances. Thus, specimens needed to be weighed in groups of 5 to 500 depending on the size of the species. This limitation meant that we could only determine biomass for abundant species for which we had ample extra specimens. Likewise, the specimen collecting localities that we chose were simply the ones with the most available specimens. Most of these specimens were from Michigan, with some from Indiana, Minnesota, and Wisconsin (Figure 1). Each determined species was from a single collection of a single locality. We generally determined only male specimens, except for some species (e.g., *Psychomyia flavida* Hagen) where females were highly abundant and males were rare. All females were carefully dissected before weighing to confirm they had already oviposited. In no case were both sexes weighed.

To determine organic biomass, specimens of each tested species were taken from their vials of EtOH and placed into pre-dried porcelain crucibles. Crucibles containing the specimens were dried at low heat over a hot plate for several h until all of the EtOH had evaporated and the specimens appeared completely dry. The crucibles and specimens were then further dried for 2 h at 60 °C in a drying oven and then slowly cooled to room temperature before weighing. Crucibles and specimens were then transferred to a muffle furnace and incinerated at 500 °C for 3 h. After cooling to room temperature in the muffle furnace, the resulting material was transferred back to the drying oven, dried for 1 h at 60 °C, cooled to back room temperature, and weighed. AFDM was calculated as the final mass of material remaining after incineration subtracted from the mass of specimens before entering the muffle furnace. Total AFDM per sample divided by the number of specimens in that sample calculated the mean AFDM per specimen. This procedure was repeated 2–5× for each species, depending on how many specimens were available for incineration. Global mean AFDM \pm SE for each species was then determined from these data.

Results

Resultant AFDM values are in Table 1. We determined the organic biomass of 63 common caddisfly adults. This total represented 17% (63 of 366) of the known caddisfly species of Indiana, Michigan, Minnesota, and Wisconsin, 58% (47 of 81) of known genera, and all 20 known families. Determined species represented 78% (448589 of 574928) of all caddisfly specimens from the four states in our collection. AFDM values ranged from 7.217 mg for *Ptilostomis semifasciata* (Say) (Phryganeidae) to 0.011 mg for *Orthotrichia aegerfasciella* (Chambers) (Hydroptilidae). Mean familial weight was highest in the Phryganeidae, followed by the Limnephilidae and the Rhyacophilidae. Glossosomatidae, Psychomyiidae, and Hydroptilidae were the lightest families (Figure 2).

Discussion

The lack of previous research on the AFDM weights of adult caddisflies renders direct comparisons to other results impossible. Even indirect comparisons are difficult.

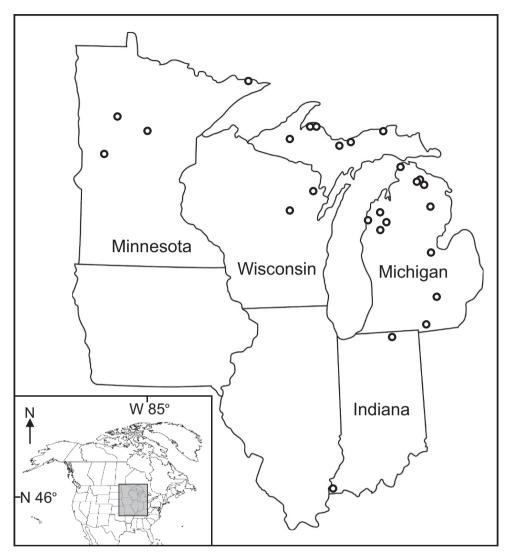


Figure 1. The northcentral US, showing localities from where our AFDM-determined specimens were collected.

Of the caddisflies previously weighed via dry mass calculation, none are of the same species that we weighed. Four species: *Agrypnia deflata* (Milne) (Jannot et al. 2007), *Apatania fimbriata* (Pictet) (Wagner 2005), *Mystacides azureus* (L) (Peterson 1989), and *Rhyacophila fasciata* Hagen (Wagner 2005), are within a genus that includes a species that we tested. The four species were $1.3-3.3\times$ heavier than their congeners in our study. Some of that difference is attributable to the different method—dry mass will always be heavier than AFDM because it also includes inorganic matter. Some difference may be due to inherent size difference between congeneric species. Subtle differences in experimental procedure or storage medium may also have led to differences in

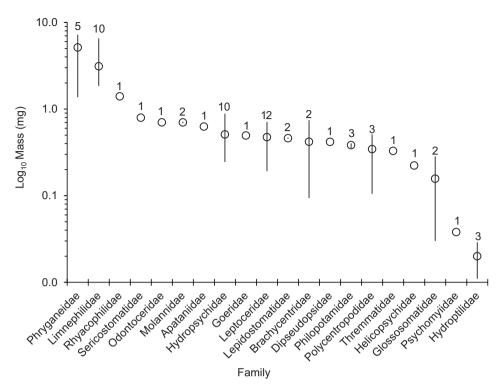


Figure 2. The Log_{10} high, low, and mean biomass values for each of the 20 different caddisfly families measured. Number of species measured within each family above each bar.

measured weight. Such differences have frequently been noted in studies of immature aquatic insects (Johnston and Cunjak 1999).

Some weight differences between our specimens and those of other studies may also be due to actual variation between specimens. Several studies have reported $2-5\times$ differences in dry mass between conspecific specimens in the same study due to differences in environmental conditions, larval food quality, or emergence timing (Svensson 1975; Wagner 2002; Wagner 2005). We did not address these topics in our study, instead choosing our specimens based on practical considerations only. Further, our procedure included weighing only one sex per species, weighing specimens of a single collection for each species, and weighing specimens in groups and then calculating standard error based on global means of tested groups. All of these aspects intentionally homogenized biomass variability between specimens. Also, the age of our specimens ranged <1-19 years (Table 1), so some unknown level of decomposition and biomass loss could have taken place in some of the specimens. Thus, our AFDM values should still be considered fairly coarse. Even so, the >500× difference in biomass between the largest and smallest species measured emphasized the increased precision in utilizing AFDM values in ecological calculations instead of simple specimen counting.

APATANIDAE MI: Lk. Superior, 46.9083, -87.9225 2019 50 3 M 0.628 BACHYCENTRIDAE Brachycentrus americanus (Banks, 1899) MI: Eairbanks Cr., 44.0481, -85.6586 2014 50 3 M 0.745 Micnemen wataga Ross, 1938 MN: Straight R., 46.8745, -95.0586 2010 30 3 F 0.094 DIPSEUDOPSIDAE Phylocentropus placidus (Banks, 1905) MI: Nunn's Cr., 46.0572, -84.5639 2011 30 3 F 0.284 Goran stylata Ross, 1938 MI: Fairbanks Cr., 44.0481, -85.6586 2011 100 3 F 0.284 Goren stylata Ross, 1938 MI: Fairbanks Cr., 44.0481, -85.6586 2011 100 6 M 0.425 HELICOPSYCHIDAE MI: Black R., 45.1664, -84.3264 2015 250 6 M 0.223 HYDROPSYCHIDAE MI: Tittabawasee R., 43.4811, -84.0931 2011 150 5 M 0.626 Leicosyche benealis (Hagen, 1861) MI: Fairbanks Cr., 44.0481, -85.6586 2014 50 3 M 0.502 HyDROPSYCHIDAE Mire Sinters, 44.6599, -84.811, -84.0291 100 5 <		Site	Year	#	N	M/F	AFDM (mg)	± SI
BRACHYCENTRIDAE MI: Fairbanks Cr., 44.0481, -85.6586 2014 50 3 M 0.745 Brachycentrus americanus (Banks, 1899) MI: Straight R., 46.8745, -95.0586 2000 30 3 F 0.094 DIPSEUDOPSIDAE MN: Straight R., 46.8745, -95.0586 2010 35 3 M 0.418 GLOSSOSOMATTIDAE MI: Nunn's Cr., 46.0572, -84.5639 2010 30 3 F 0.284 Protopila maculata (Hagen, 1861) MI: Fairbanks Cr., 44.0481, -85.6586 2011 100 3 F 0.284 Goera stylata Ross, 1938 MI: Fairbanks Cr., 44.0481, -85.6586 2011 100 6 M 0.495 HELICOPSYCHIDAE MI: Black R., 45.1664, -84.3264 2015 250 6 M 0.326 Cleare stylata Ross, 1938 MI: Tirtabawase R., 43.4811, -84.0931 2011 150 3 F 0.245 Dipleroren madeta Banks, 1908 MI: Fairbanks Cr., 44.0481, -85.6586 2014 75 6 M 0.652 Hydropyche betteni Ross, 1938 MI: Au Sable R., 44.65919, -84.1292 2011 100 3 M 0.452								
Brachycentrus americanus (Banks, 1899) MI: Fairbanks Cr., 44.0481, -85.6586 2014 50 3 M 0.745 Micmeane wataga Ross, 1938 MN: Straight R., 46.8745, -95.0586 2000 300 3 F 0.094 DIPSEUD OPSIDAE MN: Straight R., 46.8745, -95.0586 2011 00 3 F 0.284 Phylocentropus placidus (Banks, 1905) MI: Nunn's Cr., 46.0572, -84.5639 2011 100 3 F 0.234 GloSSOSOMATIDAE MI: Mainstee R., 44.2836, -85.8614 2010 500 3 F 0.030 GOERDAE MI: Fairbanks Cr., 44.0481, -85.6586 2011 100 6 M 0.425 Helicopsyche tompyla Ross, 1938 MI: Trittabawasee R., 43.4811, -84.0931 2011 150 6 M 0.346 C. specioa (Banks, 1904) MI: Fairbanks Cr., 44.0481, -85.6586 2014 75 6 M 0.502 Diplectrona modesta Banks, 1908 MI: Fairbanks Cr., 44.0481, -85.6586 2014 75 6 M 0.502 Hydropyche termipsia MS1 Mix Au Sable R., 44.6599, -84.1292 2011 100 3 M	II: Lk. Superi	rior, 46.9083, -87.9225	5 2019	50	3	М	0.628	0.14
Micraeema wataga Ross, 1938 MN: Straight R., 46.8745, -95.0586 2000 300 3 F 0.094 DIPSEUDOPSIDAE Phylacentropus placidus (Banks, 1905) MI: Nunn's Cr., 46.0572, -84.5639 2010 35 3 M 0.418 GLOSSOSOMATIDAE Glossoma nigrior Banks, 1911 MI: Fairbanks Cr., 44.0481, -85.6586 2011 100 3 F 0.284 Protoptila macudata (Hagen, 1861) MI: Barka Cr., 44.0481, -85.6586 2011 100 6 M 0.429 GOERIDAE Gener uplata Ross, 1938 MI: Fairbanks Cr., 44.0481, -85.6586 2011 100 6 M 0.346 C. specioas (Banks, 1904 MI: Tittabawasee R., 43.4811, -84.0931 2011 150 3 M 0.502 Diplectrona modesta Banks, 1908 MI: Fairbanks Cr., 44.0481, -85.6586 2014 50 3 M 0.502 Hydropyche betteni Ross, 1938 MI: Fairbanks Cr., 44.0481, -85.6586 2014 50 3 M 0.502 Hydropyche betteni Ross, 1938 MI: Au Sable R., 45.5917, -94.0281 2000 50 3 M 0.452 Hyarma Ross, 1938 MI: Mountain S., 46.								
DIPSEUDOPSIDAE MI: Nunn's Cr., 46.0572, -84.5639 2010 35 3 M 0.418 GLOSSOSOMATIDAE MI: Runn's Cr., 46.0572, -84.5639 2011 100 3 F 0.284 Biossoma ingrior Banks, 1911 MI: Fairbanks Cr., 44.0481, -85.6586 2011 100 3 F 0.30 GOERIDAE Goera siplata Ross, 1938 MI: Fairbanks Cr., 44.0481, -85.6586 2011 100 6 M 0.495 HELCOPSYCHIDAE Hi: Black R., 45.1664, -84.3264 2015 250 6 M 0.223 HYDROPSYCHIDAE MI: Titrabawasee R., 43.4811, -84.0931 2011 150 3 F 0.245 Diplectrona modetat Banks, 1908 MI: Fairbanks Cr., 44.0481, -85.6586 2014 50 3 M 0.392 H, smoraa (Hagen, 1861) MI: Au Sable R., 44.0599, -84.1292 2011 100 3 M 0.392 H, sparna Ross, 1938 MI: Fairbanks Cr., 44.0481, -85.6586 2014 75 6 M 0.452 Macrostenum zebratum (Hagen, 1861) MI: Muntain St., 46.8692, -87.8933 2010 50 3 M 0.452								0.10
Phylocentropus placidus (Banks, 1905) MI: Nunn's Cr., 46.0572, -84.5639 2010 35 3 M 0.418 GLOSSOSOMATIDAE Glossooma nigrior Banks, 1911 MI: Fairbanks Cr., 44.0481, -85.6586 2011 100 3 F 0.284 Fortoptila maculata (Hagen, 1861) MI: Manistee R., 44.2836, -85.8614 2010 500 3 F 0.283 Goens stylata Ross, 1938 MI: Fairbanks Cr., 44.0481, -85.6586 2011 100 6 M 0.423 HCLICOPSYCHIDAE MI: Tirtabawasee R., 43.4811, -84.0931 2011 150 3 F 0.245 Cheumatopsche camppia Ross, 1938 MI: Tirtabawasee R., 43.4811, -84.0931 2011 150 6 M 0.352 Hydropsyche betteni Ross, 1938 MI: Fairbanks Cr., 44.0481, -85.6586 2014 75 6 M 0.685 H, morost Hagen, 1861) MI: Au Sable R., 44.6599, -84.1292 2011 100 3 M 0.322 Hydropsyche campia Ross, 1938 MI: Chippewa R., 45.9408, -95.7383 2019 50 3 M 0.452	1N: Straight I	t R., 46.8745, -95.0586	6 2000	300	3	F	0.094	0.02
CLOSSOCOMATIDAE Glassoma nigrior Banks, 1911 MI: Fairbanks Cr., 44.0481, -85.6586 2011 100 3 F 0.284 Protoptila maculata (Hagen, 1861) MI: Manistee R., 44.2836, -85.8614 2010 500 3 F 0.030 GOERIDAE Gener stylata Ross, 1938 MI: Fairbanks Cr., 44.0481, -85.6586 2011 100 6 M 0.495 HELICOPSYCHIDAE MI: Black R., 45.1664, -84.3264 2015 250 6 M 0.223 HYDROPSYCHIDAE MI: Titrabawasee R., 43.4811, -84.0931 2011 50 6 M 0.346 C. speciosa (Banks, 1904) MN: Pine R., 46.5717, -94.0281 2000 150 3 M 0.502 Hydropsyche betteni Ross, 1938 MI: Fairbanks Cr., 44.0481, -85.6586 2014 75 6 M 0.392 Hydropsyche betteni Ross, 1938 MI: Fairbanks Cr., 44.0481, -85.6586 2011 50 3 M 0.712 Hydropsyche betteni Ross, 1938 MI: Fairbanks Cr., 44.0481, -85.6586 2011 50 3 M 0.472 Potamyia flave angel (Hagen, 1861) MI: Noutrain Sr., 46.892, -87.9438 2010 <								
Protoptila maculata (Hagen, 1861) MI: Manistee R., 44.2836, -85.8614 2010 500 3 F 0.030 GOERIDAE Goera stylata Ross, 1938 MI: Fairbanks Cr., 44.0481, -85.6586 2011 100 6 M 0.495 HELICOPSYCHIDAE MI: Black R., 45.1664, -84.3264 2015 250 6 M 0.223 HYDROPSYCHIDAE MI: Tittabawasee R., 43.4811, -84.0931 2011 150 6 M 0.346 C. speciosa (Banks, 1904) MN: Pine R., 46.5717, -94.0281 2000 150 3 F 0.245 Diplectrona modesta Banks, 1908 MI: Fairbanks Cr., 44.0481, -85.6586 2014 50 3 M 0.502 H, morost (Hagen, 1861) MI: Au Sable R., 44.6599, -84.1292 2011 100 3 M 0.452 Macrostemum zebratum (Hagen, 1861) WI: Peshtigo R., 45.2325, -88.0136 2015 50 3 M 0.452 Parapyche discuit (Banks, 1908) MI: Fairbanks Cr., 44.0481, -85.6586 2011 50 3 M 0.452 Parapyche apicalit (Banks, 1908) MI: Fairbanks Cr., 44.0481, -85.6586 2011 50 3	MI: Nunn's Ci	Cr., 46.0572, -84.5639	2010	35	3	М	0.418	0.06
GOERIDAE Goera sylatar Ross, 1938 MI: Fairbanks Cr., 44.0481, -85.6586 2011 100 6 M 0.495 HELICOPSYCHIDAE MI: Black R., 45.1664, -84.3264 2015 250 6 M 0.223 HYDROPSYCHIDAE MI: Tirtabawasee R., 43.4811, -84.0931 2011 150 6 M 0.346 C. specioal (Banks, 1904) MI: Fairbanks Cr., 44.0481, -85.6586 2014 50 3 M 0.502 Uplectrona modesta Banks, 1908 MI: Fairbanks Cr., 44.0481, -85.6586 2014 75 6 M 0.685 H. morsa (Hagen, 1861) MI: Au Sable R., 44.6599, -84.1292 2011 100 3 M 0.322 H. simulans Ross, 1938 MI: Fairbanks Cr., 44.0481, -85.6586 2014 50 3 M 0.452 Macrostemum zebratum (Hagen, 1861) WI: Peshtigo R., 45.2325, -88.0136 2015 50 3 M 0.472 Potamyla flava (Hagen, 1861) WI: Peshtigo R., 45.77783, -87.9468 2018 500 4 0.017 Potaropifa kera Ross, 1938 MI: Tiro-hearce	I: Fairbanks (s Cr., 44.0481, -85.658	36 2011	100	3	F	0.284	0.14
HELICOPSYCHIDAE Helicopsyche borealis (Hagen, 1861) MI: Black R., 45.1664, -84.3264 2015 250 6 M 0.223 HYDROPSYCHIDAE MI: Titrabawasee R., 43,4811, -84.0931 2011 150 6 M 0.346 C. specioac (Banks, 1904) MN: Pine R., 46.5717, -94.0281 2000 150 3 F 0.245 Diplectrona modesta Banks, 1908 MI: Fairbanks Cr., 44.0481, -85.6586 2014 50 3 M 0.502 Hydropsyche betteni (Ross, 1938 MI: Chippewa R., 45.9408, -95.7833 2000 50 3 M 0.392 H. simulans Ross, 1938 MI: Mountain St., 46.8692, -87.8933 2019 100 3 M 0.452 Macrostenum zebratum (Hagen, 1861) WI: Peshtigo R., 45.2325, -88.0136 2015 50 3 M 0.472 Panapyche apicalis (Banks, 1908) MI: Fairbanks Cr., 44.0481, -85.6586 2011 500 3 M 0.017 Orthortrichia acgerfasciella (Chambers, 1873) IN: Ohio R., 37.7783, -87.9468 2018 500 3 M 0.017 Orthortrichia acgerfasciella (Chambers, 1873) MI: Mainstee R., 44.2836, -85	II: Manistee I	e R., 44.2836, -85.8614	4 2010	500	3	F	0.030	0.00
HYDROPSYCHIDAE Cheumatopsyche campyla Ross, 1938 MI: Tittabawasee R., 43,4811, -84,0931 2011 150 6 M 0.346 C. specioar (Banks, 1904) MN: Pine R., 46,5717, -94,0281 2000 150 3 F 0.2455 Diplectrona modesta Banks, 1908 MI: Fairbanks Cr., 44,0481, -85,6586 2014 50 3 M 0.502 Hydropsyche betterii Ross, 1938 MI: Fairbanks Cr., 44,0481, -85,6586 2014 75 6 M 0.685 H. imulans Ross, 1938 MI: Chippewa R., 45,9408, -95,7383 2000 50 3 M 0.392 H. simulans Ross, 1938 MI: Nountain St., 46,6692, -87,8933 2010 50 3 M 0.452 Macrostemum zebratum (Hagen, 1861) WI: Peshtigo R., 45,2325, -88,0136 2015 50 3 M 0.472 Potamyia flava (Hagen, 1861) IN: Ohio R., 37.7783, -87.9468 2018 200 6 M 0.399 Hydroptila sera Ross, 1938 MI: Two-hearted R., 46,6419, -85,4792 2011 500 3 M 0.017 Orthorichia argerfasciella (Chambers, 1873) MI: Mainistee R., 44,2836, -85,8614 2010	I: Fairbanks (s Cr., 44.0481, -85.658	36 2011	100	6	М	0.495	0.07
Cheumatopsyche campyla Ross, 1938 MI: Tittabawasee R., 43.4811, -84.0931 2011 150 6 M 0.346 C. speciosa (Banks, 1904) MN: Pine R., 46.5717, -94.0281 2000 150 3 F 0.245 Diplectrona modesta Banks, 1908 MI: Fairbanks Cr., 44.0481, -85.6586 2014 50 3 M 0.502 Hydropsyche betteni Ross, 1938 MI: Fairbanks Cr., 44.0481, -85.6586 2014 75 6 M 0.685 H. morosa (Hagen, 1861) MI: Au Sable R., 44.6599, -84.1292 2011 100 3 M 0.322 H. simulan Ross, 1938 MI: Mountain St., 46.8692, -87.8933 2019 100 3 M 0.452 Macrostemum zebratum (Hagen, 1861) WI: Peshtigo R., 45.2325, -88.0136 2015 50 3 M 0.884 Parapyche apicalis (Banks, 1908) MI: Fairbanks Cr., 44.0481, -85.6586 2011 500 3 M 0.017 Potamyla flava (Hagen, 1861) IN: Ohio R., 37.7783, -87.9468 2018 500 3 F 0.029 Hydroptila xera Ross, 1938 MI: Two-hearted R., 46.6419, -85.4792 2011 500 4	MI: Black R.	R., 45.1664, -84.3264	2015	250	6	М	0.223	0.04
C. speciosi (Banks, 1904) MN: Pine R., 46,5717, -94,0281 2000 150 3 F 0.245 Diplectrona modesta Banks, 1908 MI: Fairbanks Cr., 44,0481, -85,6586 2014 50 3 M 0.502 Hydropsyche betteni Ross, 1938 MI: Fairbanks Cr., 44,0481, -85,6586 2014 75 6 M 0.685 H. morsa (Hagen, 1861) MI: Au Sable R., 44,6599, -84,1292 2011 100 3 M 0.392 H. simulans Ross, 1938 MI: Mountain St., 46,8692, -87,8933 2019 100 3 M 0.452 Macrostemum zebratum (Hagen, 1861) WI: Peshtigo R., 45.2325, -88.0136 2015 50 3 M 0.472 Patamyia flava (Hagen, 1861) WI: Peshtigo R., 37.7783, -87.9468 2018 200 6 M 0.399 HYDROPTILIDAE Agraylea multipunctata Curtis, 1834 IN: Ohio R., 37.7783, -87.9468 2018 500 3 M 0.017 Cynthorichia aegerfasciella (Chambers, 1873) MI: Manistee R., 44.2836, -85.8614 2010 500 4 0.011 LEPIDOSTOMATIDAE Caraclea arielles (Denning, 1942) MI: Pine R., 44.1339, -85.6956	: Tittabawasee	see R., 43,4811, -84,09	031 2011	150	6	М	0.346	0.06
Diplectrona modesta Banks, 1908 MI: Fairbanks Cr., 44.0481, -85.6586 2014 50 3 M 0.502 Hydropsyche betteni Ross, 1938 MI: Fairbanks Cr., 44.0481, -85.6586 2014 75 6 M 0.685 H. morosa (Hagen, 1861) MI: Au Sable R., 44.6599, -84.1292 2011 100 3 M 0.392 H. simulani Ross, 1938 MI: Mountain St., 46.8692, -87.8933 2019 100 3 M 0.452 Macrostemum zebratum (Hagen, 1861) WI: Peshtigo R, 45.2325, -88.0136 2015 50 3 M 0.472 Potamyia flava (Hagen, 1861) IN: Ohio R., 37.7783, -87.9468 2018 200 6 M 0.399 HYdroptila xera Ross, 1938 MI: Two-hearted R, 46.6419, -85.4792 2011 500 3 F 0.029 Hydroptila xera Ross, 1938 MI: Two-hearted R, 46.6419, -85.4792 2011 500 3 M 0.017 Crubtorichia aegerfasciella (Chambers, 1873) MI: Back R., 45.1664, -84.3264 2010 500 4 M 0.011 LEPIDOSTOMATIDAE Creaclea arielles (Denning, 1942) MI: Pine R., 44.1339, -85.6956 2010								0.05
Hydropsyche betteni Ross, 1938MI: Fairbanks Cr., 44.0481, -85.65862014756M0.685H. morosa (Hagen, 1861)MI: Au Sable R., 44.6599, -84.129220111003M0.392H. simulans Ross, 1938MI: Chippewa R., 45.9408, -95.73832000503M0.712H. sparna Ross, 1938MI: Mountain Sc., 46.8692, -87.89332010503M0.452Macrostemum zebratum (Hagen, 1861)WI: Peshtigo R., 45.2325, -88.01362011503M0.472Parapsyche apicalis (Banks, 1908)MI: Fairbanks Cr., 44.0481, -85.65862011503M0.472Potamyia flava (Hagen, 1861)IN: Ohio R., 37.7783, -87.946820185003F0.029Hydroptila xera Ross, 1938MI: Two-hearted R., 46.6419, -85.479220115003M0.017Orthotrichia aegerfasciella (Chambers, 1873)MI: Fairbanks Cr., 44.0481, -85.65862011506M0.452Legidostoma bryanti (Banks, 1908)MI: Fairbanks Cr., 44.0481, -85.65862011506M0.452Legidostoma bryanti (Banks, 1908)MI: Back R., 45.1664, -84.32642015506M0.452Lorgatum (Hagen, 1861)MI: Mountain St., 46.8692, -87.89332019753M0.712Caraclea arielles (Denning, 1942)MI: Back R., 45.1664, -84.326420101006M0.681C. transversa (Hagen, 1861)MI: Saint Joseph R., 41.8361, -84.477220151								0.07
H. morosa (Hagen, 1861) MI: Au Sable R., 44.6599, -84.1292 2011 100 3 M 0.392 H. simulans Ross, 1938 MN: Chippewa R., 45.9408, -95.7383 2000 50 3 M 0.712 H. sparna Ross, 1938 MI: Mountain St., 46.8692, -87.8933 2019 100 3 M 0.452 Macrostemum zebratum (Hagen, 1861) WI: Peshtigo R., 45.2325, -88.0136 2015 50 3 M 0.472 Potamyia flava (Hagen, 1861) WI: Fairbanks Cr., 44.0481, -85.6586 2011 50 3 M 0.472 Potamyia flava (Hagen, 1861) IN: Ohio R., 37.7783, -87.9468 2018 200 6 M 0.399 HYDROPTILIDAE Hyroprila xera Ross, 1938 MI: Two-hearted R., 46.6419, -85.4792 2011 500 3 M 0.017 Orthotrichia aegerfasciella (Chambers, 1873) MI: Manistee R., 44.2836, -85.8614 2010 500 4 M 0.011 LEPIOCERIDAE E E 2011 50 6 M 0.452 L. togatum (Hagen, 1861) MI: Bine R., 44.1339, -85.6956 2010 150 6 M <t< td=""><td></td><td></td><td></td><td></td><td></td><td></td><td></td><td>0.12</td></t<>								0.12
H. simulans Ross, 1938 MN: Chippewa R., 45.9408, -95.7383 2000 50 3 M 0.712 H. sparna Ross, 1938 MI: Mountain St., 46.8692, -87.8933 2019 100 3 M 0.452 Macrostemum zebratum (Hagen, 1861) WI: Peshtigo R., 45.2325, -88.0136 2015 50 3 M 0.452 Parapsyche apicalis (Banks, 1908) MI: Fairbanks Cr., 44.0481, -85.6586 2011 50 3 M 0.472 Potamyia flava (Hagen, 1861) IN: Ohio R., 37.7783, -87.9468 2018 500 3 F 0.029 Hydroptila xera Ross, 1938 MI: Two-hearted R., 46.6419, -85.4792 2011 500 3 M 0.017 Orthotrichia agerfasciella (Chambers, 1873) MI: Manistee R., 44.2836, -85.8614 2010 500 4 M 0.011 Lepidostoma bryanti (Banks, 1908) MI: Fairbanks Cr., 44.0481, -85.6586 2011 50 6 M 0.452 L. togatum (Hagen, 1861) MI: Black R., 45.1664, -84.3264 2015 50 6 M 0.452 L. togatum (Hagen, 1861) MI: Manistee R., 44.2836, -85.8614 2010 100 6 <td< td=""><td></td><td></td><td></td><td></td><td></td><td></td><td></td><td>0.11</td></td<>								0.11
H. sparna Ross, 1938 MI: Mountain St., 46.8692, -87.8933 2019 100 3 M 0.452 Macrostemum zebratum (Hagen, 1861) WI: Peshtigo R., 45.2325, -88.0136 2015 50 3 M 0.884 Parapsyche apicalis (Banks, 1908) MI: Fairbanks Cr., 44.0481, -85.6586 2011 50 3 M 0.472 Potamyia flava (Hagen, 1861) IN: Ohio R., 37.7783, -87.9468 2018 500 3 F 0.029 Hydroptila xera Ross, 1938 MI: Two-hearted R., 46.6419, -85.4792 2011 500 3 M 0.017 Orthotrichia agerfasciella (Chambers, 1873) MI: Manistee R., 44.2836, -85.8614 2010 500 4 M 0.011 Lepidostoma bryanti (Banks, 1908) MI: Fairbanks Cr., 44.0481, -85.6586 2011 50 6 M 0.452 L. togatum (Hagen, 1861) MI: Black R., 45.1664, -84.3264 2015 50 6 M 0.452 L. togatum (Hagen, 1861) MI: Manistee R., 44.1339, -85.6956 2010 150 3 M 0.318 C. resurgens (Walker, 1852) MI: Manistee R., 44.2836, -85.8614 2010 100 6								0.10
Macrostemum zebratum (Hagen, 1861) WI: Peshtigo R., 45.2325, -88.0136 2015 50 3 M 0.884 Parapsyche apicalis (Banks, 1908) MI: Fairbanks Cr., 44.0481, -85.6586 2011 50 3 M 0.472 Potamyia flava (Hagen, 1861) IN: Ohio R., 37.7783, -87.9468 2018 200 6 M 0.399 HYDROPTILIDAE MI: Two-hearted R., 46.6419, -85.4792 2011 500 3 M 0.017 Agraylea multipunctata Curtis, 1834 IN: Ohio R., 37.7783, -87.9468 2018 500 3 M 0.017 Orthotrichia agerfasciella (Chambers, 1873) MI: Two-hearted R., 46.6419, -85.4792 2011 500 4 M 0.011 LEPIOSTOMATIDAE Lepidostoma bryanti (Banks, 1908) MI: Fairbanks Cr., 44.0481, -85.6586 2011 50 6 M 0.452 L. togatum (Hagen, 1861) MI: Black R., 45.1664, -84.3264 2015 50 6 M 0.452 L. togatum (Hagen, 1861) MI: Pine R., 44.1339, -85.6956 2010 150 3 M 0.318 C. resurgens (Walker, 1852) MI: Mountain St., 46.8692, -87.8933 2019 7								0.09
Parapsyche apicalis (Banks, 1908) MI: Fairbanks Cr., 44.0481, -85.6586 2011 50 3 M 0.472 Potamyia flava (Hagen, 1861) IN: Ohio R., 37.7783, -87.9468 2018 200 6 M 0.399 HYDROPTILIDAE Agraylea multipunctata Curtis, 1834 IN: Ohio R., 37.7783, -87.9468 2018 500 3 F 0.029 Hydroptila xera Ross, 1938 MI: Two-hearted R., 46.6419, -85.4792 2011 500 4 M 0.017 Ortbotrichia aegerfasciella (Chambers, 1873) MI: Manistee R., 44.2836, -85.8614 2010 500 4 M 0.011 LEPIDOSTOMATIDAE Eepidostoma bryanti (Banks, 1908) MI: Fairbanks Cr., 44.0481, -85.6586 2011 50 6 M 0.452 L. togatum (Hagen, 1861) MI: Black R., 45.1664, -84.3264 2015 50 6 M 0.469 EPTOCERIDAE Caraclea arielles (Denning, 1942) MI: Pine R., 44.1339, -85.6956 2010 150 3 M 0.318 C. trasyupents (Walker, 1852) MI: Mountain St., 46.8692, -87.8933 2019 75 3 M 0.712 C. tarsipunctata (Vorhies, 1909)								0.15
Sotanyia flava (Hagen, 1861) IN: Ohio R., 37.7783, -87.9468 2018 200 6 M 0.399 HYDROPTILIDAE Agraylea multipunctata Curtis, 1834 IN: Ohio R., 37.7783, -87.9468 2018 500 3 F 0.029 Hydroptila xera Ross, 1938 MI: Two-hearted R., 46.6419, -85.4792 2011 500 3 M 0.017 Orthotrichia aegerfasciella (Chambers, 1873) MI: Manistee R., 44.2836, -85.8614 2010 500 4 M 0.011 LEPIDOSTOMATIDAE Eepidostoma bryanti (Banks, 1908) MI: Fairbanks Cr., 44.0481, -85.6586 2011 50 6 M 0.452 L. togatum (Hagen, 1861) MI: Black R., 45.1664, -84.3264 2015 50 6 M 0.469 EPPTOCERIDAE Eresurgens (Walker, 1852) MI: Mountain St., 46.8692, -87.8933 2019 75 3 M 0.712 C. tarsipunctata (Vorhies, 1909) MI: Manistee R., 44.2836, -85.8614 2010 100 6 M 0.695 Leptocerns americanus (Banks, 1899) MI: Saint Joseph R., 41.8361, -84.4772 2015 100 6 M 0.321 Vetopsyche candida (Hagen, 1861)	e							0.06
Agraylea multipunctata Curtis, 1834 IN: Ohio R., 37.7783, -87.9468 2018 500 3 F 0.029 Hydroptila xera Ross, 1938 MI: Two-hearted R., 46.6419, -85.4792 2011 500 3 M 0.017 Drthotrichia aegerfasciella (Chambers, 1873) MI: Manistee R., 44.2836, -85.8614 2010 500 4 M 0.011 LEPIDOSTOMATIDAE MI: Banks, 1908) MI: Fairbanks Cr., 44.0481, -85.6586 2011 50 6 M 0.452 L. togatum (Hagen, 1861) MI: Black R., 45.1664, -84.3264 2015 50 6 M 0.469 EPIDOSTOMATIDAE Ereraclea arielles (Denning, 1942) MI: Pine R., 44.1339, -85.6956 2010 150 3 M 0.318 C. resurgens (Walker, 1852) MI: Mountain St., 46.8692, -87.8933 2010 100 6 M 0.681 C. traspunctata (Vorhies, 1909) MI: Manistee R., 44.2836, -85.8614 2010 100 6 M 0.235 Apstacides interjecta (Banks, 1899) MI: Saint Joseph R., 41.8361, -84.4772 2015 100 6 M 0.321 Vetapsyche candida (Hagen, 1861) MI: Manistee R., 44.2836								0.07
Hydroptila xera Ross, 1938 MI: Two-hearted R., 46.6419, -85.4792 2011 500 3 M 0.017 Orthotrichia aegerfasciella (Chambers, 1873) MI: Manistee R., 44.2836, -85.8614 2010 500 4 M 0.011 LEPIDOSTOMATIDAE MI: Banks, 1908) MI: Fairbanks Cr., 44.0481, -85.6586 2011 50 6 M 0.452 Lepidostoma bryanti (Banks, 1908) MI: Black R., 45.1664, -84.3264 2015 50 6 M 0.452 L. togatum (Hagen, 1861) MI: Pine R., 44.1339, -85.6956 2010 150 3 M 0.318 C: resurgens (Walker, 1852) MI: Nountain St., 46.8692, -87.8933 2019 75 3 M 0.712 C: tarsipunctata (Vorhies, 1909) MI: Manistee R., 44.2836, -85.8614 2010 100 6 M 0.681 C: transversa (Hagen, 1861) MN: North Brule R., 48.0076, -90.4169 2001 100 3 M 0.625 Mystacides interjecta (Banks, 1899) MI: Saint Joseph R., 41.8361, -84.4772 2015 100 6 M 0.321 Veetopsyche candida (Hagen, 1861) MI: Manistee R., 44.2836, -85.8616 2011 </td <td>IN: Ohio R.,</td> <td>R., 37.7783, -87.9468</td> <td>2018</td> <td>500</td> <td>3</td> <td>F</td> <td>0.029</td> <td>0.00</td>	IN: Ohio R.,	R., 37.7783, -87.9468	2018	500	3	F	0.029	0.00
Drthotrichia aegerfasciella (Chambers, 1873) MI: Manistee R., 44.2836, -85.8614 2010 500 4 M 0.011 LEPIDOSTOMATIDAE MI: Fairbanks Cr., 44.0481, -85.6586 2011 50 6 M 0.452 Lepidostoma bryanti (Banks, 1908) MI: Fairbanks Cr., 44.0481, -85.6586 2011 50 6 M 0.452 Letogatum (Hagen, 1861) MI: Black R., 45.1664, -84.3264 2015 50 6 M 0.469 LPTOCERIDAE Eeraclea arielles (Denning, 1942) MI: Pine R., 44.1339, -85.6956 2010 150 3 M 0.318 C. resurgens (Walker, 1852) MI: Mountain St., 46.8692, -87.8933 2010 100 6 M 0.681 C. tarsipunctata (Vorhies, 1909) MI: Manistee R., 44.2336, -85.8614 2010 100 3 M 0.695 Leptocerus americanus (Banks, 1899) MI: Saint Joseph R., 41.8361, -84.4772 2015 100 6 M 0.231 Mystacides interjecta (Banks, 1914) MI: Benton Lk., 43.6718, -85.8616 2011 100 3 M 0.594 Vestopsyche candida (Hagen, 1861) MI: Manistee R., 44.2836, -85.8614 20						М		0.00
Lepidostoma bryanti (Banks, 1908)MI: Fairbanks Cr., 44.0481, -85.65862011506M0.452L. togatum (Hagen, 1861)MI: Black R., 45.1664, -84.32642015506M0.469EPTOCERIDAEMI: Pine R., 44.1339, -85.695620101503M0.318C. resurgens (Walker, 1852)MI: Mountain St., 46.8692, -87.89332019753M0.712C. tarsipunctata (Vorhies, 1909)MI: Manistee R., 44.2836, -85.861420101006M0.681C. transversa (Hagen, 1861)MN: North Brule R., 48.0076, -90.416920011003M0.695Mystacides interjecta (Banks, 1899)MI: Saint Joseph R., 41.8361, -84.477220151006M0.321Nectopsyche candida (Hagen, 1861)MI: Manistee R., 44.2836, -85.861420101003M0.594N. pavida (Hagen, 1861)IN: Elkhart R., 41.5815, -85.843920181003F0.254Decetis avara (Banks, 1895)MI: Sturgeon R., 46.5689, -88.656420111006M0.453D. inconspicua (Walker, 1852)MI: Bush Lk., 45.1919, -84.317720151006M0.453MI: Big Sable R., 44.1176, -86.201020141503M0.192					4	М		0.00
L. togatum (Hagen, 1861) MI: Black R., 45.1664, -84.3264 2015 50 6 M 0.469 LEPTOCERIDAE MI: Pine R., 44.1339, -85.6956 2010 150 3 M 0.318 C. resurgens (Walker, 1852) MI: Mountain St., 46.8692, -87.8933 2019 75 3 M 0.712 C. tarsipunctata (Vorhies, 1909) MI: Manistee R., 44.2836, -85.8614 2010 100 6 M 0.681 C. transversa (Hagen, 1861) MN: North Brule R., 48.0076, -90.4169 2001 100 3 M 0.695 Leptocerus americanus (Banks, 1899) MI: Saint Joseph R., 41.8361, -84.4772 2015 100 6 M 0.321 Nectopsyche candida (Hagen, 1861) MI: Manistee R., 44.2836, -85.8614 2010 100 3 M 0.321 Netopsyche candida (Hagen, 1861) MI: Manistee R., 44.2836, -85.8614 2010 100 3 M 0.594 N. pavida (Hagen, 1861) IN: Elkhart R., 41.5815, -85.8439 2018 100 3 F 0.254 Decetis avara (Banks, 1895) MI: Sturgeon R., 46.5689, -88.6564 2011 100 6 M	I: Fairbanks (s Cr., 44.0481, -85.658	36 2011	50	6	М	0.452	0.11
Ceraclea arielles (Denning, 1942) MI: Pine R., 44.1339, -85.6956 2010 150 3 M 0.318 C. resurgens (Walker, 1852) MI: Mountain St., 46.8692, -87.8933 2019 75 3 M 0.712 C. tarsipunctata (Vorhies, 1909) MI: Manistee R., 44.2836, -85.8614 2010 100 6 M 0.681 C. tarsipunctata (Vorhies, 1909) MI: Manistee R., 44.2836, -85.8614 2010 100 6 M 0.695 Leptocerus americanus (Banks, 1899) MI: Saint Joseph R., 41.8361, -84.4772 2015 100 6 M 0.321 Netopsyche candida (Hagen, 1861) MI: Manistee R., 44.2836, -85.8614 2010 100 3 M 0.594 N. pavida (Hagen, 1861) MI: Manistee R., 44.5815, -85.8439 2018 100 3 M 0.594 Decetis avara (Banks, 1895) MI: Sturgeon R., 46.5689, -88.6564 2011 100 6 M 0.418 D. inconspicua (Walker, 1852) MI: Bush Lk., 45.1919, -84.3177 2015 100 6 M 0.453 Setodes incertus (Walker, 1852) MI: Big Sable R., 44.1176, -86.2010 2014 150								0.10
C. resurgens (Walker, 1852) MI: Mountain St., 46.8692, -87.8933 2019 75 3 M 0.712 C. tarsipunctata (Vorhies, 1909) MI: Manistee R., 44.2836, -85.8614 2010 100 6 M 0.681 C. tarsipunctata (Vorhies, 1909) MI: Manistee R., 44.2836, -85.8614 2010 100 6 M 0.695 Leptocerus americanus (Banks, 1899) MI: Saint Joseph R., 41.8361, -84.4772 2015 100 6 M 0.235 Mystacides interjecta (Banks, 1914) MI: Benton Lk., 43.6718, -85.8916 2011 100 3 M 0.594 N. pavida (Hagen, 1861) MI: Manistee R., 44.2836, -85.8614 2010 100 3 M 0.594 N. pavida (Hagen, 1861) IN: Elkhart R., 41.5815, -85.8439 2018 100 3 F 0.254 Occetis avara (Banks, 1895) MI: Sturgeon R., 46.5689, -88.6564 2011 100 6 M 0.418 O. inconspicua (Walker, 1852) MI: Bush Lk., 45.1919, -84.3177 2015 100 6 M 0.453 Setodes incertus (Walker, 1852) MI: Big Sable R., 44.1176, -86.2010 2014 150 3 <td>MI: Pine R.,</td> <td>8., 44,1339, -85,6956</td> <td>2010</td> <td>150</td> <td>3</td> <td>М</td> <td>0.318</td> <td>0.05</td>	MI: Pine R.,	8., 44,1339, -85,6956	2010	150	3	М	0.318	0.05
C. tarsipunctata (Vorhies, 1909) MI: Manistee R., 44.2836, -85.8614 2010 100 6 M 0.681 C. tarsipunctata (Vorhies, 1909) MI: Manistee R., 44.2836, -85.8614 2010 100 3 M 0.695 Leptocerus americanus (Banks, 1899) MI: Saint Joseph R., 41.8361, -84.4772 2015 100 6 M 0.235 Mystacides interjecta (Banks, 1914) MI: Benton Lk., 43.6718, -85.8916 2011 100 3 M 0.321 Nectopsyche candida (Hagen, 1861) MI: Manistee R., 44.2836, -85.8614 2010 100 3 M 0.594 N. pavida (Hagen, 1861) IN: Elkhart R., 41.5815, -85.8439 2018 100 3 F 0.254 Occetis avara (Banks, 1895) MI: Sturgeon R., 46.5689, -88.6564 2011 100 6 M 0.418 O. inconspicua (Walker, 1852) MI: Bush Lk., 45.1919, -84.3177 2015 100 6 M 0.453 Setodes incertus (Walker, 1852) MI: Big Sable R., 44.1176, -86.2010 2014 150 3 M 0.192								0.45
C. transversa (Hagen, 1861) MN: North Brule R., 48.0076, -90.4169 2001 100 3 M 0.695 Leptocerus americanus (Banks, 1899) MI: Saint Joseph R., 41.8361, -84.4772 2015 100 6 M 0.235 Mystacides interjecta (Banks, 1914) MI: Benton Lk., 43.6718, -85.8916 2011 100 3 M 0.321 Nectopsyche candida (Hagen, 1861) MI: Manistee R., 44.2836, -85.8614 2010 100 3 M 0.594 N. pavida (Hagen, 1861) IN: Elkhart R., 41.5815, -85.8439 2018 100 3 F 0.254 Decetis avara (Banks, 1895) MI: Sturgeon R., 46.5689, -88.6564 2011 100 6 M 0.418 O. inconspicua (Walker, 1852) MI: Bush Lk., 45.1919, -84.3177 2015 100 6 M 0.453 Setodes incertus (Walker, 1852) MI: Big Sable R., 44.1176, -86.2010 2014 150 3 M 0.192								0.40
Leptocerus americanus (Banks, 1899) MI: Saint Joseph R., 41.8361, -84.4772 2015 100 6 M 0.235 Mystacides interjecta (Banks, 1914) MI: Benton Lk., 43.6718, -85.8916 2011 100 3 M 0.321 Nectopsyche candida (Hagen, 1861) MI: Manistee R., 44.2836, -85.8614 2010 100 3 M 0.594 N. pavida (Hagen, 1861) IN: Elkhart R., 41.5815, -85.8439 2018 100 3 F 0.254 Decetis avara (Banks, 1895) MI: Sturgeon R., 46.5689, -88.6564 2011 100 6 M 0.418 D. inconspicua (Walker, 1852) MI: Bush Lk., 45.1919, -84.3177 2015 100 6 M 0.453 Sciodes incertus (Walker, 1852) MI: Big Sable R., 44.1176, -86.2010 2014 150 3 M 0.192								0.14
Mystacides interjecta (Banks, 1914) MI: Benton Lk., 43.6718, -85.8916 2011 100 3 M 0.321 Nectopsyche candida (Hagen, 1861) MI: Manistee R., 44.2836, -85.8614 2010 100 3 M 0.594 N. pavida (Hagen, 1861) IN: Elkhart R., 41.5815, -85.8439 2018 100 3 F 0.254 Decetis avara (Banks, 1895) MI: Sturgeon R., 46.5689, -88.6564 2011 100 6 M 0.418 D. inconspicua (Walker, 1852) MI: Bush Lk., 45.1919, -84.3177 2015 100 6 M 0.453 Setodes incertus (Walker, 1852) MI: Big Sable R., 44.1176, -86.2010 2014 150 3 M 0.192								0.03
Nectopsyche candida (Hagen, 1861) MI: Manistee R., 44.2836, -85.8614 2010 100 3 M 0.594 N. pavida (Hagen, 1861) IN: Elkhart R., 41.5815, -85.8439 2018 100 3 F 0.254 Decetis avara (Banks, 1895) MI: Sturgeon R., 46.5689, -88.6564 2011 100 6 M 0.418 D. inconspicua (Walker, 1852) MI: Bush Lk., 45.1919, -84.3177 2015 100 6 M 0.453 Setodes incertus (Walker, 1852) MI: Big Sable R., 44.1176, -86.2010 2014 150 3 M 0.192	- 1							0.05
V. pavida (Hagen, 1861) IN: Elkhart R., 41.5815, -85.8439 2018 100 3 F 0.254 Decetis avara (Banks, 1895) MI: Sturgeon R., 46.5689, -88.6564 2011 100 6 M 0.418 D. inconspicua (Walker, 1852) MI: Bush Lk., 45.1919, -84.3177 2015 100 6 M 0.453 Setodes incertus (Walker, 1852) MI: Big Sable R., 44.1176, -86.2010 2014 150 3 M 0.192								0.10
Decetis avara (Banks, 1895) MI: Sturgeon R., 46.5689, -88.6564 2011 100 6 M 0.418 D. inconspicua (Walker, 1852) MI: Bush Lk., 45.1919, -84.3177 2015 100 6 M 0.453 Setodes incertus (Walker, 1852) MI: Big Sable R., 44.1176, -86.2010 2014 150 3 M 0.192								0.11
D. inconspicua (Walker, 1852) MI: Bush Lk., 45.1919, -84.3177 2015 100 6 M 0.453 Setodes incertus (Walker, 1852) MI: Big Sable R., 44.1176, -86.2010 2014 150 3 M 0.192								0.13
Setodes incertus (Walker, 1852) MI: Big Sable R., 44.1176, -86.2010 2014 150 3 M 0.192								0.14
								0.03
Friaenodes tardus Milne, 1934 MN: Bush Lk., 45.1919, -84.3177 2015 50 3 M 0.595 JMNEPHILIDAE								0.16
Anabolia bimaculata (Walker, 1852) MI: Silver Lk., 45.2042, -84.3117 2015 15 3 M 2.413	MI: Silver I k	k., 45.2042 -84 3117	2015	15	3	М	2.413	0.53
Mill Sinder Ex., 42,2442, 2443, 217 2019 15 3 M 2.419 4. consocia (Walker, 1852) MI: Fairbanks Cr., 44.0481, -85.6586 2011 15 3 M 1.849								0.40
Hydatophylax argus (Harris, 1869) MI: Fairbanks Cr., 44.0481 , -85.6586 2010 5 6 F 6.521								1.65
Limnephilus indivisus Walker, 1852 MI: Fairbanks Cr., 44.0481, -85.6586 2012 10 3 M 2.295								0.48
Mile Fairbanks Cr., 44.0481, -65.0506 2012 10 5 515 Vemotaulis hostilis (Hagen, 1873) MI: Fairbanks Cr., 44.0481, -85.6586 2012 7 3 F 5.515								0.48
Onocosmoecus unicolor (Banks, 1897) MI: Salmon Trout R., 46.8485, -87.7989 2019 25 3 M 2.357								0.60
Platycentropus radiatus (Say, 1824) MI: Fairbanks Cr., 44.0481, -85.6586 2013 8 3 M 3.973								0.59
Pycnopsyche antica (Walker, 1852) MI: Fairbanks Cr., 44.0461 , -57.0566 2013 8 5 MI 5.575								0.35

Table 1. The 63 species of caddisfly adults for which ash-free dry mass (AFDM) (\pm SE) was determined. Key: Year, year collected. #, number of specimens tested per incineration. *N*, the number of incinerations per species. M/F, whether male or female specimens were measured.

Taxon	Site		Site		#	N	M/F	AFDM (mg)	± SE
P. guttifera (Walker, 1852)	MI: Fairbanks Cr., 44.0481, -85.6586	2012	25	6	М	2.199	0.396		
P. lepida (Hagen, 1861)	MI: Mountain St., 46.8692, -87.8933	2019	25	3	М	2.095	0.342		
MOLANNIDAE									
Molanna blenda Sibley, 1926	MI: Fairbanks Cr., 44.0481, -85.6586	2011	50	3	М	0.686	0.099		
M. uniophila Vorhies, 1909	MI: Howe Lk. 46.8932, -87.9436	2019	50	3	М	0.715	0.122		
ODONTOCERIDAE									
Psilotreta indecisa (Walker, 1852)	MI: Mountain St., 46.8692, -87.8933	2019	50	3	М	0.702	0.179		
PHILOPOTAMIDAE									
Chimarra obscurra (Walker, 1852)	MI: Livermore Cr., 42.4457, -84.0420	2009	200	6	М	0.354	0.026		
C. socia (Hagen, 1861)	MI: Sturgeon R., 46.5689, -88.6564	2011	200	6	М	0.402	0.082		
Dolophilodes distinctus (Walker, 1852)	MI: Fairbanks Cr., 44.0481, -85.6586	2013	100	3	М	0.394	0.067		
PHRYGANEIDAE									
Agrypnia improba (Hagen, 1873)	MI: Goose Pond, 45.7434, -84.8975	2011	7	3	М	3.059	0.551		
Banksiola crotchi Banks, 1844	MI: Fairbanks Cr., 44.0481, -85.6586	2013	25	6	М	1.371	0.412		
Phryganea cinerea Walker, 1852	MI: Fairbanks Cr., 44.0481, -85.6586	2011	5	6	М	6.846	1.504		
Ptilostomis ocellifera (Walker, 1852)	MI: Fairbanks Cr., 44.0481, -85.6586	2011	5	6	М	7.169	1.367		
P. semifasciata (Say, 1828)	MI: Slapneck Cr., 46.3331, -86.9369	2011	5	6	М	7.217	2.073		
POLYCENTROPODIDAE									
Holocentropus interruptus Banks, 1914	MI: Rockwell Lk., 44.0445, -85.6476	2011	50	3	М	0.511	0.982		
Nyctiophylax affinis (Banks, 1897)	MI: Benton Lk., 43.6718, -85.8916	2011	200	3	М	0.105	0.018		
Polycentropus pentus Ross, 1941	MI: Fairbanks Cr., 44.0481, -85.6586	2014	75	3	М	0.418	0.092		
PSYCHOMYIIDAE									
Psychomyia flavida Hagen, 1861	WI: Red R., 44.8022, -88.6711	2015	500	6	F	0.038	0.005		
RHYACOPHILIDAE									
Rhyacophila fuscula (Walker, 1852)	MI: Miners R., 46.4747, -86.5314	2011	75	6	М	1.402	0.355		
SERICOSTOMATIDAE									
Agarodes distinctus (Ulmer, 1905)	MI: Howe Lk. 46.8932, -87.9436	2019	25	6	М	0.795	0.127		
THREMMATIDAE									
Neophylax concinnus MacLachlan, 1871	MI: Miners R., 46.4747, -86.5314	2019	75	3	М	0.329	0.071		

This increased precision of using AFDM instead of specimen counting in ecological calculations can be observed when analyzing a previously published data set (Houghton and Wasson 2013). In this study, 13 sets of blacklight samples of adult caddisflies were collected from June to August 2012 at five sites along the continuum of a first order stream in Michigan (USA). The local habitat at the majority of these sites was dense forest, except for a single ~500m stretch of open meadow. The purpose of the study was to assess differences in FFG composition between the forest sites and the meadow site. Based on specimen counting, the authors observed shredders as the dominant FFG at the forested sites, filtering collectors as the dominant FFG at the meadow site, and no change in scrapers throughout the continuum (Figure 3). When substituting the AFDM values per specimen reported herein, biomass of shredders, scrapers, and filtering collectors were approximately equal at the meadow site. This difference is due to the larger body weight of shredders relative to the other FFGs, and the change in dominant scraper taxa along the continuum from the relatively small Glossosoma nigrior Banks to the larger Molanna blenda Sibley. While not a stark difference from the original conclusions of the study, utilizing AFDM values does allow for a more precise analysis of stream conditions.

These data allow, for the first time, the use of biomass data when assessing stream conditions using adult Trichoptera. Further research will be needed on intra- and inter-population biomass variation within a region. Further, the weights of the fairly

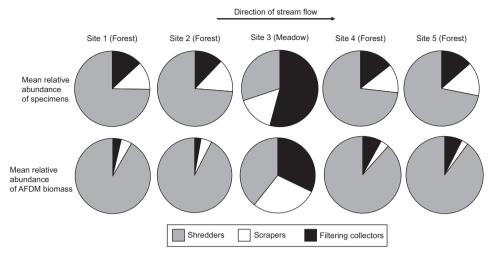


Figure 3. Comparison of mean specimen abundance (% of total specimens) and AFDM biomass (% of total biomass) for the caddisfly FFGs of a Michigan first order stream, based on 13 blacklight samples from each of 5 sites collected weekly from June to August 2012 (Houghton and Wasson 2013). AFDM biomass determined by multiplying determined AFDM values reported herein for each species by the number of specimens of that species in each sample.

high-latitude populations measured in our region may be different than lower latitude populations of the same species. It is our hope that similar studies are conducted in other areas of the US and elsewhere to further increase the value of the adult caddisflies as a biological monitoring taxon.

Acknowledgements

Collection of specimens utilized in this study was supported by a US Environmental Protection Agency Science to Achieve Results Fellowship, grants from the Minnesota Nongame Research Program and the Huron Mountains Wildlife Foundation, and funds from the Hillsdale College biology department. We thank Tony Swinehart for use of his laboratory and equipment. We thank Ralph Holzenthal and the University of Minnesota Insect Museum for donating specimens of several species. The valuable comments of Desi Robertson and Andy Rasmussen improved earlier versions of the manuscript. This is paper #22 of the GH Gordon Biological Station Research Series.

References

Barbour MT, Gerritsen J, Snyder BD, Stribling JB (1999) Rapid bioassessment protocols for use instreams and rivers: periphyton, benthic macroinvertebrates, and fish (2nd ed.). EPA 841-B-99-002. Office of Water, U.S. Environmental Protection Agency, Washington.

- Blinn DW, Ruiter DE (2013) Tolerance values and effects of selected environmental determinants on caddisfly (Trichoptera) distribution in northwest and north central Washington, USA. Western North American Naturalist 73: 270–294. https://doi.org/10.3398/064.073.0302
- Cao Y, Hawkins CP (2011) The comparability of bioassessments: a review of conceptual and methodological issues. Journal of the North American Benthological Society 30: 680–701. https://doi.org/10.1899/10-067.1
- Chessman B, Williams S, Besley C (2007) Bioassessment of streams with macroinvertebrates: effect of sampled habitat and taxonomic resolution. Journal of the North American Benthological Society 26: 546–565. https://doi.org/10.1899/06-074.1
- Dohet A (2002) Are caddisflies an ideal group for the assessment of water quality in streams? In: W Mey (Ed.) Proceedings of the 10th international symposium on Trichoptera, 30 July–05 August, Potsdam, Germany. Nova Supplementa Entomologica, Keltern, Germany, 507–520.
- Enquist BJ, Niklas KJ (2001) Invariant scaling relations across tree-dominated communities. Nature 410: 655–660. https://doi.org/10.1038/35070500
- Eklöf J, Austin Å, Bergström U, Donadi S, Ericksson B, Hansen J, Sundblad G (2017) Size matters: relationship between body size and body mass of common coastal, aquatic invertebrates in the Baltic Sea. PeerJ 5: e2906. https://doi.org/10.7717/peerj.2906
- Gerth W, Herily AT (2006) Effect of sampling different habitat types in regional macroinvertebrate bioassessment surveys. Journal of the North American Benthological Society 25: 501–512. https://doi.org/10.1899/0887-3593(2006)25[501:EOSDHT]2.0.CO;2
- Gruner DS, Smith JE, Seabloom EW, Sandin SA, Ngai JT, Hillebrand H, Harpole WS, Elser JJ, Clelamd EE, Bracken MES, Borer ET, Bolker BM (2008) A cross-system synthesis of consumer and nutrient resource control on producer biomass. Ecology Letters 11: 740– 755. https://doi.org/10.1111/j.1461-0248.2008.01192.x
- Houghton DC (2007) The effects of landscape-level disturbance on the composition of Minnesota caddisfly (Insecta: Trichoptera) trophic functional groups: evidence for ecosystem homogenization. Environmental Monitoring and Assessment 135: 253–264. https://doi. org/10.1007/s10661-007-9647-9
- Houghton DC, Wasson JL (2013) Abrupt biological discontinuity in a small Michigan stream due to historical riparian canopy loss. Journal of Freshwater Ecology 28: 293–306. https:// doi.org/10.1080/02705060.2013.774298
- Houghton DC, Berry EA, Gilchrist A, Thompson J, Nussbaum M (2011) Biological changes along the continuum of an agricultural stream: Influence of a small terrestrial preserve and use of adult caddisflies in biomonitoring. Journal of Freshwater Ecology 26: 381–397. https://doi.org/10.1080/02705060.2011.563513
- Houghton DC, Albers BA, Fitch WF, Smith EG, Smith MC, Steger EM (2018) Serial discontinuity in naturally alternating forest and floodplain habitats of a Michigan (USA) stream based on physicochemistry, benthic metabolism, and organismal assemblages. Journal of Freshwater Ecology 33: 139–155. https://doi.org/10.1080/02705060.2018.1431967
- Jannot JE, Bruneau E, Wissinger SA (2007) Effects of larval energetic resources on life history and adult allocation patterns in a caddisfly (Trichoptera: Phryganeidae). Ecological Entomology 32: 376–383. https://doi.org/10.1111/j.1365-2311.2007.00876.x

- Johnston TA, Cunjak RA (1999) Dry mass-length relationships for benthic insects: a review with new data from Catamaran Brook, New Brunswick, Canada. Freshwater Biology 41: 653–674. https://doi.org/10.1046/j.1365-2427.1999.00400.x
- Peterson E (1989) Age-associated male mating success in three swarming caddisfly species (Trichoptera: Leptoceridae). Ecological Entomology 14: 335–340. https://doi. org/10.1111/j.1365-2311.1989.tb00962.x
- Svensson BW (1975) Morphometric variation of adult *Potamophylax cingulatus* (Trichoptera) reflecting environmental heterogeneity in a south Swedish stream. Oikos 26: 365–377. https://doi.org/10.2307/3543509
- Vannote RL, Minshall GW, Cummins KW, Sedell JR, Cushing CE (1980) The river continuum concept. Canadian Journal of Fisheries and Aquatic Sciences. 37: 130–137. https:// doi.org/10.1139/f80-017
- Wagner R (2002) The influence of temperature and food on size and weight of adult *Chae-topteryx vilosa* (Fabricius) (Insecta: Trichoptera). Archiv für Hydrobiologie 154: 393–411. https://doi.org/10.1127/archiv-hydrobiol/154/2002/393
- Wagner R (2005) The influence of stream water temperature on size and weight of caddisflies (Insecta, Trichoptera) along the Breitenbach 1983–1991. Archiv für Hydrobiologie 163: 65–79.https://doi.org/10.1127/0003-9136/2005/0163-0065
- Wallace J, Howard F (1992) The growth and natural history of the caddisfly *Pycnopsyche luculenta* (Betten) (Trichoptera: Limnephilidae). Journal of Freshwater Ecology 7: 399–405. https://doi.org/10.1080/02705060.1992.9664709
- Wetzel MA, Leuchs H, Koop JHE (2005) Preservation effects on wet weight, dry weight, and ash-free dry weight biomass estimates of four common estuarine macro-invertebrates: no difference between ethanol and formalin. Helgoland Marine Research 59: 206–213. https://doi.org/10.1007/s10152-005-0220-z