RESEARCH ARTICLE



Rove beetles of the genus Quedius (Coleoptera, Staphylinidae) of Russia: a key to species and annotated catalogue

Maria Salnitska¹, Alexey Solodovnikov²

l Department of Entomology, St. Petersburg State University, Universitetskaya Embankment 7/9, Saint-Petersburg, Russia 2 Natural History Museum of Denmark, Zoological Museum, Universitetsparken 15, Copenhagen 2100, Denmark

Corresponding author: Maria Salnitska (m.salnitska@gmail.com)

Academic editor: J. Klimaszewski Received 22 February 2019 Accepted 17 April 2019 Published 17 May 2019)
http://zoobank.org/7F9D1852-7C2D-4795-8939-869C627F9853	_

Citation: Salnitska M, Solodovnikov A (2019) Rove beetles of the genus *Quedius* (Coleoptera, Staphylinidae) of Russia: a key to species and annotated catalogue. ZooKeys 847: 1–100. https://doi.org/10.3897/zookeys.847.34049

Abstract

This paper is the first inventory of the fauna of the rove beetle genus Quedius in the Russian Federation. It provides an annotated catalogue of 88 species of Quedius currently recorded from Russia, based on several collections and a critical evaluation of all earlier published records. All species are listed with a summary of their overall distribution and bionomics. Species distributions within Russia are given as lists of regions where they occur with references to the respective source collections or publications which any record is based on. For that, the territory of Russia is divided into 40 regions that mostly follow the administrative division of the country. The annotated catalogue is supplemented by a well-illustrated identification key to all species and a concise checklist in form of an easily visualized table. Quedius fusus Cai & Zhou, 2015, Quedius humosus Solodovnikov, 2005, and Quedius lundbergi Palm, 1973 are recorded from the territory of Russia for the first time. Based on an analysis of literature and available material, records of Quedius cincticollis Kraatz, 1857, Quedius humeralis Stephens, 1832, Quedius maurorufus (Gravenhorst 1806), Quedius nemoralis Baudi de Selve, 1848, Quedius nigrocaeruleus Fauvel, 1876, and Quedius picipes (Mannerheim, 1830) from Russia are considered doubtful. The distribution of Quedius brachypterus Coiffait, 1967, described from the 'Caucasus', remains ambiguous and its presence in Russia is unlikely. The identity of Quedius fulvipennis Hochhuth, 1851 from 'Dahuria' remains unknown, pending examination of the type material. For Quedius citelli Kirschenblatt, 1933 a lectotype is designated. For that species and Q. sofiri Khachikov, 2015 illustrations of the aedeagi are provided for the first time. The paper stresses the currently poor state of knowledge of the Quedius diversity in Russia and provides a platform for its improvement, which should begin with a large-scale sampling program, especially in Siberia and Far East.

Copyright Maria Salnitska, Alexey Solodovnikov. This is an open access article distributed under the terms of the Creative Commons Attribution License (CC BY 4.0), which permits unrestricted use, distribution, and reproduction in any medium, provided the original author and source are credited.

Keywords

Palearctic, faunistics, systematics, Microsaurus, Raphirus, Distichalius, Velleius

Table of contents

Introduction	4
Materials and methods	6
Russia and its division for the catalogue	7
History of the study of <i>Quedius</i> of Russia	10
Taxonomy	. 11
Identification keys	. 13
Key to subgenera of <i>Quedius</i> of Russia	. 13
Key to Russian species of the subgenus Distichalius Casey, 1915	. 14
Key to Russian species of the subgenus Quedius Stephens, 1829	. 15
Key to Russian species of the subgenus Microsaurus Dejean, 1833	. 20
Key to species of the subgenus Raphirus Stephens, 1829	. 27
Key to species of the subgenus Velleius Leach, 1819	35
Annotated catalogue of species of <i>Quedius</i> of Russia	. 35
Subgenus Distichalius Casey, 1915	. 46
Quedius (Distichalius) cinctus (Paykull, 1790)	. 46
Quedius (Distichalius) fusus Cai & Zhou, 2015	. 46
Quedius (Distichalius) japonicus Sharp, 1874	. 46
Quedius (Distichalius) kamchaticus Smetana, 1976	47
Quedius (Distichalius) minor Hochhuth, 1849	. 47
Subgenus Quedius Stephens, 1829	. 47
Quedius (s. str.) altaicus Korge, 1962	. 47
<i>Quedius</i> (s. str.) <i>balticus</i> Korge, 1960	•47
Quedius (s. str.) curtipennis Bernhauer, 1908	. 48
Quedius (s. str.) fuliginosus (Gravenhorst, 1802)	. 48
Quedius (s. str.) levicollis Brullé, 1832	. 49
Quedius (s. str.) meridiocarpathicus Smetana, 1958	. 49
Quedius (s. str.) molochinus (Gravenhorst, 1806)	49
Quedius (s. str.) subunicolor Korge, 1961	50
Quedius (s. str.) sundukovi Smetana, 2003	50
Quedius (s. str.) vicinus Ménétriés, 1832	51
Subgenus Microsaurus Dejean, 1833	
Quedius (Microsaurus) abdominalis Eppelsheim, 1878	51
*Quedius (Microsaurus) amplissimus Bernhauer, 1912	
Quedius (Microsaurus) amurensis Smetana, 2018	52
Quedius (Microsaurus) brevicornis (Thomson, 1860)	
Quedius (Microsaurus) brevis Erichson, 1840	52
Quedius (Microsaurus) citelli Kirschenblat, 1933	53

	Quedius (Microsaurus) conviva Smetana, 2018 in Smetana and Shavrin (2018)	53
	Quedius (Microsaurus) cruentus (Olivier, 1795)	53
	Quedius (Microsaurus) edmundi Coiffait, 1969	54
	Quedius (Microsaurus) fasciculatus Eppelsheim, 1886	54
	Quedius (Microsaurus) fulgidus (Fabricius, 1793)	54
	Quedius (Microsaurus) infuscatus Erichson, 1840	55
	Quedius (Microsaurus) invreae Gridelli, 1924	55
	*Quedius (Microsaurus) koltzei Eppelsheim, 1887	56
	*Quedius (Microsaurus) kvashei Khachikov, 2005	
	Quedius (Microsaurus) longicornis Kraatz, 1857	56
	Quedius (Microsaurus) lundbergi Palm, 1973	57
	Quedius (Microsaurus) maurus (Sahlberg, 1830)	
	Quedius (Microsaurus) mesomelinus (Marsham, 1802)	57
	Quedius (Microsaurus) microps Gravenhorst, 1847	58
	[Quedius (Microsaurus) nigrocaeruleus Fauvel, 1876]	58
	Quedius (Microsaurus) ochripennis (Ménétriés, 1832)	
	Quedius (Microsaurus) puncticollis (Thomson, 1867)	
	Quedius (Microsaurus) repentinus Salnitska & Solodovnikov, 2018	59
	Quedius (Microsaurus) roma Solodovnikov & Hansen, 2016	
	Quedius (Microsaurus) scitus (Gravenhorst, 1806)	60
	Quedius (Microsaurus) sofiri Khachikov, 2005	
	Quedius (Microsaurus) tenellus (Gravenhorst, 1806)	
	*Quedius (Microsaurus) tetrapunctatus Coiffait, 1977	61
	Quedius (Microsaurus) truncicola Fairmaire & Laboulbène, 1856	61
	Quedius (Microsaurus) vexans Eppelsheim, 1881	62
	Quedius (Microsaurus) xanthopus Erichson, 1839	62
Su	bgenus <i>Raphirus</i> Stephens, 1829	
	Quedius (Raphirus) aedilis Smetana, 2018 in Smetana and Shavrin (2018).	62
	*Quedius (Raphirus) angaricus Coiffait, 1975	63
	Quedius (Raphirus) boopoides Munster, 1923	
	Quedius (Raphirus) boops (Gravenhorst, 1802)	63
	[Quedius (Raphirus) brachypterus Coiffait, 1967]	
	Quedius (Raphirus) centrasiaticus Coiffait, 1969	64
	[Quedius (Raphirus) cincticollis Kraatz, 1857]	65
	Quedius (Raphirus) fellmani (Zetterstedt, 1838)	65
	Quedius (Raphirus) fulvicollis (Stephens, 1832)	65
	Quedius (Raphirus) fumatus (Stephens, 1833)	66
	Quedius (Raphirus) gemellus Eppelsheim, 1889	66
	[Quedius (Raphirus) humeralis Stephens, 1832]	66
	Quedius (Raphirus) humosus Solodovnikov, 2005	
	Quedius (Raphirus) jenisseensis Sahlberg, 1880	67
	Quedius (Raphirus) korgeanus Fagel, 1968	68
	[Quedius (Raphirus) lateralis (Gravenhorst, 1802)]	

Quedius (Raphirus) lgockii Roubal, 1911	68
Quedius (Raphirus) limbatus (Heer, 1839)	69
Quedius (Raphirus) lucidulus Erichson, 1839	69
[Quedius (Raphirus) maurorufus (Gravenhorst, 1806)]	70
[Quedius (Raphirus) nemoralis Baudi de Selve, 1848]	
Quedius (Raphirus) nigriceps Kraatz, 1857	70
Quedius (Raphirus) nitipennis (Stephens, 1833)	
Quedius (Raphirus) obliqueseriatus Eppelsheim, 1889	
Quedius (Raphirus) omissus Coiffait, 1977	
Quedius (Raphirus) paraboops Coiffait, 1975	72
Quedius (Raphirus) persimilis Mulsant & Rey, 1876	72
[Quedius (Raphirus) picipes (Mannerheim, 1830)]	
Quedius (Raphirus) riparius Kellner, 1843	
Quedius (Raphirus) ryvkini Smetana, 2018 in Smetana and Shavrin (2018)	73
Quedius (Raphirus) scintillans (Gravenhorst, 1806)	73
Quedius (Raphirus) semiaeneus (Stephens, 1832)	
Quedius (Raphirus) semiobscurus (Marsham, 1802)	
Quedius (Raphirus) sublimbatus Mäklin, 1853	74
Quedius (Raphirus) suramensis Eppelsheim, 1880	76
Quedius (Raphirus) suturalis Kiesenwetter, 1845	76
Quedius (Raphirus) umbrinus Erichson, 1839	
Quedius (Raphirus) vulneratus Gemminger & Harold, 1868	77
Subgenus Velleius Leach, 1819	
Quedius (Velleius) dilatatus Leach, 1819	78
Incertae sedis	78
* <i>Quedius fulvipennis</i> Hochhuth, 1851	78
<i>Quedius</i> of Russia, summary table	
Discussion	
Acknowledgements	84
References	84

Introduction

With more than 700 species (Herman 2001; Schülke and Smetana 2015) the mainly Holarctic genus *Quedius* Stephens, 1829 is one of the largest among rove beetles (family Staphylinidae) and insects as a whole. *Quedius* are very common inhabitants of the forest leaf and log litter, but they can also be found in other ground-based debris of open landscapes. Some species occur in mammal and bird burrows and nests, in the nests of ants and other wasps, or they are highly adapted to hypogean microhabitats. The species of *Quedius* strongly vary in their landscape and microhabitat preferences, ecological tolerance and, as a result, in the types of their distributions. All these characteristics make *Quedius* commonly encountered beetles and a good model for ecological and biogeographic studies.

Almost the entire diversity of Quedius is confined to the Palearctic region (Schülke and Smetana 2015; Smetana 2017) where the largest area is covered by the territory of the Russian Federation. Historically, the main focus of explorations of the Palearctic fauna, including studies of Quedius, has been its European part, while the rich and unique faunas of Asia were studied only patchily or remained unexplored. In the last decades we have witnessed a growing interest in the Chinese Quedius (Smetana 2017) and, recently, the Middle Asian fauna has been revised (Salnitska and Solodovnikov 2018a, b). With all this progress, the Quedius of Russia became a very obvious knowledge gap. As can be seen even from patchy recent publications (Solodovnikov and Hansen 2016; Salnitska and Solodovnikov 2018a; Smetana and Shavrin 2018), the geographically vast and diverse Russia hides numerous Quedius species which have not been recorded yet, or are even new to science. To facilitate the badly needed exploration of Russian Quedius, we here make a synthesis of the current knowledge of this group within the Russian borders. It aims to structure and summarize all existing literature and the main collections of Russian Quedius specimens to assess the fauna, define the largest knowledge gaps and provide an easy platform for further research.

Russia is a country stretching through a large and extremely diverse geographic area (Fig. 1) that includes diverse biomes from arctic deserts to subtropics. Even though a considerable part of Russia is located within the less biologically diverse polar or boreal regions, its overall species diversity is high because of the multiple terrestrial ecosystems, landscapes and habitats meeting here.

With respect to Quedius, very little is known about the Russian fauna. It is very difficult to initiate and advance studies in this direction because even the existing scarce taxonomic and faunistic literature relevant to Quedius in Russia is very fragmented, incomplete and, at most, applicable only to smaller regions of the country. So far, reliable work can be done only by somebody with many years of experience. There is not a single publication which could serve as an easy 'kick start' for taxonomic or faunistic work on Quedius in Russia by the broader community of entomologists. All existing catalogues that cover Russia provide little detail specifically for its territory. For example, the catalogue of rove beetles of the former USSR and adjacent regions in Tikhomirova (1973), a breakthrough for its time and listing 177 species of Quedius, is now greatly outdated in terms of taxonomy and coverage. The important Staphylinidae catalogues for the Palearctic region (Schülke and Smetana 2015) or the entire world (Herman 2001) consider Russia only very superficially. For example, in Schülke and Smetana (2015) the territory of Russia is subdivided only into six very large regions and the distribution of each species looks like an enumeration (and thus a very rough outline) of these regions without their underlying literature records. Although Herman (2001) provided an extremely helpful summary of all main references from 1758 to 2001 for each species listed in his catalogue, information relevant for species in Russia is incomplete there. It is even more difficult to identify material collected in Russia. There were only two incomplete and now greatly outdated keys for the Quedius fauna of the European part of Russia: one with only eleven species (Jacobson 1905; reproduced and updated in Bogdanov-Katkov,



Figure 1. Physical geography map of the Russian Federation.

1930) and the other with 50 species (Kirshenblat 1965). Otherwise, identification of Russian *Quedius* specimens could be attempted with the aid of modern keys for Central European fauna (Solodovnikov 2012b), the outdated monograph of the West Palearctic Staphylinidae (Coiffait 1978), or the recent monograph of *Quedius* of China (Smetana 2017). Needless to say that none of these keys can really work for the Russian fauna as a whole because at most one can key out only widespread species or those that occur in the immediate neighborhood to the geographic coverage of these keys. The absence of good synoptic collections of *Quedius* that would be distributed in Russia, or at least accessible at the main Russian institutions, contributes to the impediment. All this motivated us to compile the present work, which is an identification key and an annotated catalogue of all species of *Quedius* that we have found in the fauna of Russia thus far, based on an exhaustive literature survey and examination of the main collections herein and abroad.

Materials and methods

Our publication is based on literature data and examination of specimens from several collections abbreviated as follows:

CNC Canadian National Collection, Ottawa, Canada (A Brunke)
 ISEA Institute of Systematics and Ecology of Animals, Siberian Branch of the Russian Academy Sciences, Novosibirsk, Russia (R Dudko)

LUOMUS	Finnish Museum of Natural History, Helsinki, Finland (J Muona, J Mattila)
MNHN	Muséum national d'Histoire naturelle, Paris, France (A Taghavian-Azari)
NHMD	Natural History Museum of Denmark at the University of Copenhagen
	(includes the Zoological Museum formerly known as ZMUC), Copenha-
	gen, Denmark (A Solodovnikov)
ZIN	Zoological Institute, Russian Academy of Science, Saint-Petersburg, Rus-
	sia (BA Korotyaev)
ZMMU	Zoological Museum of Moscow University, Moscow, Russia (AA Gusakov)
cAle	Private collection of S Alekseev, Kaluga, Russia
cGon	Private collection of A Gontarenko, Odessa, Ukraine
cKur	Private collection of S Kurbatov, Moscow, Russia
cRyv	Private collection of A Ryvkin, Moscow, Russia
cSha	Private collection of A Shavrin, Daugavpils, Latvia
cSme	Private collection of A Smetana, Ottawa, Canada

To gather original distributional and reference data for this publication we used a custom made database implemented in Microsoft Access 2010. Our publication consists of three interconnected parts: 1) identification key to all *Quedius* species that occur in Russia; 2) annotated species list arranged by subgenera and alphabetically within each subgenus; and 3) a brief summary of distribution, abundance and source of data for each species in Russia in tabular format, with species arranged alphabetically across the entire genus.

Russia and its division for the catalogue

The Russian Federation (Fig. 1) extends through ca. 17 million square kilometers from the river Pededze [57.518N, 27.352E] (between Estonia and Pskov Province of Russia) in the west to Cape Dezhnev [66.083N, 169.653E] (Chukotka Autonomous District) in the East, and from Cape Chelyuskin [77.723N, 104.259E] (Krasnoyarsk Territory) in the north to the south of Bazarduzu Mountain [41.185N, 47.782E] (Dagestan Republic) in the south. Kaliningrad Province, including its numerous small islands in the Baltic Sea, is the westernmost enclave separated from the rest of the country by Lithuania, Latvia, and Estonia. While the Crimea Republic is separated from the rest of Russia by the south-western part of Ukraine and the Kerch Strait. From north to south, Russia covers several climate zones from the arctic to subtropics. From west to east it is extended from the Baltic Sea through Siberian plains and Far East mountains to the Pacific Ocean. Russian terrain consists of very diverse forms of relief ranging from high mountains such as Caucasus with Elbrus Mountain as the highest point in Russia at 5642 m, through Ural, Altai, Sayan, Sikhote-Alin, Verkhoyansk, and Chersky ranges, to the plains and lowlands such as European, west Siberian and north Sakhalin plains, or north Russian, Pskov, Cis-Kuban, Cis-Ilmen, Abyisk lowlands, or Kuznetsk Depression, and others.

Finding a system of subdivision for such a large and diverse area as Russia that is suitable for cataloguing purposes is complicated. Normally it is better to visualize species ranges via some biogeographic division reflecting natural geographic units or landscapes (Kryzhanovsky et al. 1995). Such an approach is feasible in the case of well-studied faunas, with clear distributions and bionomics of the species, as well as some widely agreed biogeographic scheme. Unfortunately, rove beetles and *Quedius* in particular are very poorly explored, while a widely agreed upon and detailed biogeographic division of Russia is even more of a problem. In our case, the use of political administrative regions with unambiguous borders, standardized across various maps, is a viable solution. Additionally, records from local faunistic publications are usually restricted to such regions. Therefore, accepting them for our catalogue also simplifies the inventory of these publications. However, political divisions, especially in Russia, comprise units that are not always geographically homogeneous and may consist of very different, sometimes contrasting geographic regions. A large river, a mountain ridge, or another natural barrier may cut a certain large administrative region as the Lena River does in Yakutia (Sakha) Republic, or Kulunda steppe in Altai Territory. On the contrary, some geographically uniform areas may be divided between several administrative regions such as the Ural Mountains, stretching through Yamalo-Nenets and Khanty-Mansi Autonomous districts, Tuymen, Sverdlovsk, and Chelyabinsk provinces. Moreover, the denser populated European part of Russia is fractured into numerous and small administrative regions such as Orel Province or Mordovia Republic, whereas poorly populated Siberia consists of very large regions such as Yakutia (Sakha) Republic or Evenk Autonomous District.

To overcome these problems, we here divide Russia as in the Catalogue of Lepidoptera of Russia (Sinev 2008), which is mainly based on administrative political regions with minor amendments following geographic considerations (Fig. 2). In particular, groups of smaller geographically similar regions of European Russia are merged together, while some Siberian regions are subdivided in accordance with geographic barriers. For the purposes of our catalogue, the composition of some administrative regions was changed according to geography, as follows: Arkhangelsk Province is divided into two regions, one consisting of Nenets Autonomous District with the Novaya Zemlya archipelago and the other covering the rest of its continental area. Tyumen Province is divided in two regions, west and east of Tobol and Irtysh rivers, respectively. Altai Territory is divided into Kulunda steppe and the rest. Krasnoyarsk Territory, apart from Taymyr and Evenk Autonomous Districts, is divided into two regions, one north and one south of Sym River. Similarly, Khabarovsk Territory is divided in two regions, one north and one south of Uda River. Yakutia Republic is divided in three regions, North-Western, North-Eastern and Southern Yakutia, based on the Verkhoyanskiy Range watershed and the Rivers Vilyuy and Aldan, respectively.

As a result, the Russian Federation here is divided into 40 regions abbreviated and listed alphabetically as follows. Numbers correspond to the respective position of the regions in Table 1 where they are arranged according to their location in Russia, from north to south and from west to east:



Figure 2. Regions used for the division of the Russian Federation in this publication.

ALTAI REP (24) Altai Republic

AMUR PROV (36) Amur Province

BURYAT REP (27) Buryatia Republic

- CHUKOTKA (32) Chukotka: Chukotka Autonomus District, Koryak district, Wrangel Island
- **CN EUR RU (8)** Central Northern European Russia: Tver, Smolensk, Yaroslavl, Moscow, Kaluga, Bryansk, Tula, Ryazan, Vladimir, and Ivanovo provinces

CRIM REP (13) Crimea Republic

- **CS EUR RU (9)** Central Southern European Russia: Kursk, Lipetsk, Tambov, Orel, Belgorod and Voronezh provinces
- E CAUC (15) Eastern Caucasus: Chechnya and Dagestan republics
- **EUR S-TAIGA RU (7)** European Southern taiga Russia: Vologda, Kostroma, and Kirov provinces, Udmurt Republic

IRKUTSK PROV (26) Irkutsk Province

KALIN PROV (1) Kaliningrad Province

- **KAMCHATKA (34)** Kamchatka: the Kamchatka Peninsula (part of Kamchatka Territory), Commander Islands (belong to Kamchatka Territory) and northern Kuril Islands south to Urup strait (belong to Sakhalin Province)
- KAREL REP (3) Karelia Republic
- KRSNYRSK (22) Krasnoyarsk: south of Krasnoyarsk Territory, Khakassia Republic
- **KUZN ALTAI (23)** Kuznetsk-Altai: Kemerovo Province, Altai Territory (without Kulunda Steppe)
- LWR AMUR (37) Lower Amur: southern part of Khabarovsk Territory, Jewish Autonomous Province
- LWR OB (18) Lower Ob: Yamalo-Nenets Autonomous District
- LWR VOLGA (12) Lower Volga: Astrakhan Province, Kalmykia Republic

- MAGADAN PROV (33) Magadan Province
- MDL OB (19) Middle Ob: Khanty-Mansi Autonomous District, Tomsk Province
- **MDL URAL (16)** Middle Ural: Perm Territory, Sverdlovsk Province and western part of Tyumen Province
- MDL VOLGA (10) Middle-Volga Nizhny Novgorod, Penza, Ulyanovsk and Samara provinces, Tatarstan, Mari-El, Chuvashia and Mordovia republics

MURM PROV (2) Murmansk Province

- N CAUC (14) Northern Caucasus: Krasnodar and Stavropol territories, Adygea, Kabardino-Balkaria, Karachay-Cherkessia, North Ossetia–Alania and Ingushetia republics
- N KHABAROVSK (35) Northern Khabarovsk (northern part of Khabarovsk Territory to the Uda River in the south)
- N YENISS (21) Northern Yenisei: Taymyr and Evenk Autonomous Districts, northern part of Krasnoyarsk Territory
- **NE EUR RU (6)** North-Eastern European Russia: Arkhangelsk Province (without Nenets Autonomous District and Novaya Zemlya archipelago), Komi Republic

NE YAKUT (30) North-Eastern Yakutia (Sakha) Republic

- NEN–NVZEM (5) Nenets–Novaya Zemlya: Nenets Autonomous District, Novaya Zemlya archipelago
- NW EUR RU (4) North-Western European Russia: Leningrad, Novgorod and Pskov provinces
- **NW YAKUT (29)** North-Western Yakutia (Sakha) (in the east up to Verkhoyanskiy range watershed)
- PRIM TERR (40) Primorsky Territory
- **S KURIL (39)** Southern Kuril: southern Kuril islands (Kunashir, Iturup, Urup, Shikotan, and other islands of Lesser Kuril Chain, all belong to Sakhalin Province)
- **S URAL (17)** Southern Ural: Bashkortostan Republic, Orenburg, Chelyabinsk, and Kurgan provinces
- **S YAKUT (31)** Southern Yakutia: Yakutia (Sakha Republic) south of Vilyuy and Aldan rivers
- SAKHALIN (38) Sakhalin Island (belongs to Sakhalin Province)
- **SW SIBER (20)** South-Western Siberian: Tyumen Province (eastern part), Omsk and Novosibirsk provinces, Altai Territory (eastern part: Kulunda Steppe)

TUVA REP (25) Tuva Republic

- VOLGO-DON (11) Volgo-Don: Saratov, Volgograd, and Rostov provinces
- ZABAIK TERR (28) Zabaikalsky Territory

History of the study of Quedius of Russia

The first mentions of species of the genus *Quedius* from an area that included the territory of modern Russia belong to Hochhuth (1849–1862) who published several works on the fauna of the Caucasus (1849) and "Russlands" (1851, 1862). The first descriptions of new species from the territory of Russia were confined to the unique

and rich fauna of the north-western Caucasus (Eppelsheim 1878a, b, 1889; Roubal 1911). Among other pioneering studies, Fauvel (1875), Eppelsheim (1886, 1887), Bernhauer (1902), and Roubal (1914, 1929) described new species from Siberia and the Russian Far East.

Throughout the rest of the 20th and the beginning of the 21st centuries, the amount of taxonomic publications that touched upon Quedius of Russia significantly grew and included many species described from the Russian parts of the Caucasus (Coiffait 1967; Solodovnikov 2002, 2004), Altai Mountains (Coiffait 1969; Salnitska and Solodovnikov 2018a, b), Siberia (Kirschenblatt 1933; Coiffait 1975; Smetana 1978b, 1995), or Far East (Solodovnikov and Hansen 2016; Smetana 2003; Smetana and Shavrin 2018). In addition to these taxonomic publications, there are faunistic publications accumulated over decades. Usually these cover local faunas within political borders of various larger or smaller regions of Russia (Shilov 1975; Shavrin 2000; Goreslavets et al. 2002; Nikitsky and Schigel 2004; Dedyukhin 2005; Pavlov 2005; Shulaev and Bogdanov 2008; Ryabukhin 2008, 2010; Kolesnikova and Molkov 2009; Semenov 2009; Kovalev et al. 2011; Dorofeev 2013; Goreslavets 2014, 2016; Kolesnikova 2015; Pushkin and Minav 2015; Babenko 2016; Ruchin 2016; Voitenkova 2016 etc.), other larger or smaller geographical territories of any kind (Koval 1961; Boháč 1986; Babenko 1991; Solodovnikov 1998; Grebennikov 2001; Kolesnikova 2008, 2012; Kolesnikova and Konakova 2010; Alekseev and Shapoval 2012; Semenov et al. 2013; Alekseev 2014; Troshkova and Troshkov 2014; Chernov et al. 2014; Lobkova and Semenov 2017 etc.), as well as nature reserves and protected areas (Veselova and Ryvkin 1991; Uhova 2001; Ermakov 2003; Kolesnikova and Taskaeva 2003; Koryakin 2004; Goreslavets 2010; Pirugin 2010; Semenov 2010; Babenko and Nuzhnykh 2014; Dorzhieva and Khobrakova 2014; Aiydov 2015; Psarev 2015; Semenov 2016, 2017; Semenov et al. 2014, 2015 etc.). Often these papers were published in various local, hard-to-access outlets, and the quality of their underlying species identifications is variable.

Overall, the current knowledge about *Quedius* of Russia is very fragmented, both taxonomically and geographically and often it is hidden in the publications of a more inclusive scope, covering all Staphylinidae or even Coleoptera. Finally, for some regions of Russia, publications, or even collected material are limited to non-existent (Figs 3, 4).

Taxonomy

The subdivision of the genus *Quedius* into subgenera is used here according to Schülke and Smetana (2015). It is noteworthy to mention that the genus *Quedionuchus* recently reinstated to this level (Brunke and Solodovnikov 2013) is not included in this catalogue. Within subgenera, we list species alphabetically. Since the territory of Russia is very extensive, it is impossible to use any species groups developed only for local faunas from adjacent countries such as China (Smetana 2017).

At the species level, there are a number of taxonomic problems pending more detailed studies as well. For example, *Quedius umbrinus* displays very strong morpho-



Figure 3. Summary statistics of the published records of *Quedius* in Russia. Numbers at the color bar indicate number of literature records, respectively.



Figure 4. Summary statistics of the diversity of *Quedius* species in various regions of Russia. Numbers at the color bar indicate number of species, respectively.

logical variation suggesting a complex of more than one species. On the other hand, species limits are not clear among some described species, to mention *Q. sublimbatus* and *Q. arcticus* pair, or the *Q. boops*-group as examples. In case of *Q. sublimbatus* and *Q. arcticus*, we follow their conventional synonymy. Our accepted concept of *Quedius boops*, *Q. boopoides*, and *Q. paraboops* also needs further study. These three species are

indistinguishable from each other by characters of external morphology. Genitalic differences are subtle, subject to variation and, together with geographic distribution, are interpreted here as follows. Two species, Q. boops and Q. boopoides, occur sympatrically from Europe to Siberia, but Q. boopoides gradually becomes rare from the west to the east of its range, which does not reach the Far East. Meanwhile, Q. boops is present in the Far East, with its easternmost record known from the Lower Amur region. At the same time, Q. paraboops is known only from Siberia and Far East, but its western form that occurs in Krasnoyarsk and Tuva regions appears as a gradual transition between this species and Q. boops. Future examination of a larger amount of material using rigorous methods of molecular and morphometric species delimitation should bring more clarity about species limits in the Q. boops-group. Other species of the Russian fauna also pose various taxonomic problems, perhaps of a lower severity. In those cases some assumptions or preliminary conclusions are discussed in the respective 'Notes' section. In general, we deliberately avoided any taxonomic changes and nomenclatural acts here, pending their proper justification and implementation in the separate publications.

Identification keys

These are traditional dichotomous keys that also include a succinct summary of the most important diagnostic and biological features for each species. Often distributions or bionomics may be as helpful as morphology, especially for identification of closely related species. The overall structure of the key and some aedeagus illustrations are adopted from Solodovnikov (2012). Species whose presence in the Russian fauna is strongly ambiguous are placed in square brackets.

Key to subgenera of Quedius of Russia

1	Elytra densely covered by setiferous punctures, interspaces between punctures
	smaller or slightly larger than diameter of punctures2
_	Elytra with sparse setiferous punctures, interspaces distinctly larger than diameter
	of punctures. (Fig. 5A) Subgenus Distichalius Casey, 1915
2	Anterior margin of labrum with deep emargination or distinct notch in the mid-
	dle so that labrum appears bilobed. Body size variable
_	Anterior margin of labrum entire so that labrum never bilobed or emarginated in
	the middle. Habitus as in Fig. 5B–E
3	Large species with body length not smaller than 9 mm
	Subgenus Quedius Stephens, 1829
_	Smaller species, body not longer than 7 mmQuedius (Rahirus) jenisseensis*

^{* (}see also couplet 21 in the key to species of *Raphirus*)

- Eyes large and convex, always longer than temples. Vertex (one side) with one basal puncture postero-medially from posterior frontal puncture. Postero-lateral areas of pronotum not explanate. Habitus as in Figs 6E, F; 7; 8A, B.....

......Subgenus Raphirus Stephens, 1829

Key to Russian species of the subgenus Distichalius Casey, 1915

1	Elytra entirely reddish, sometimes darkened at suture. Aedeagus (Fig. 9A–D): (in dorsal or ventral view) median lobe distinctly bilobed at apex (Fig. 9D). Body
	length 4.9–6.0 mm. Known from Russian Far East (Schülke and Smetana 2015)
	Q. japonicus Sharp, 1874
_	Elytra black or brownish-black, sometimes lighter at suture (exceptionally, elytra
	can be pale in some specimens of Q. cinctus). Aedeagus: median lobe never bilobed
	at apex
2	Larger species: body length 7.5-8.5 mm. Lateral outline of head gradually con-
	verging towards neck behind eyes
_	Smaller species: body length 5.5-7.5 mm. Lateral outline of head parallel-sid-
	ed immediately behind eyes and then broadly rounded and converging towards
	neck
3	Aedeagus (Fig. 9E–G): paramere (in dorsal or ventral view) wide and fusiform, strongly narrowed at middle, (from underside) with one longitudinal band of peg setae along midline (Fig. 9E, G), (in lateral view) apically distinctly protruding over apex of median lobe (Fig. 9F). Hitherto known from the original description
	(China, Beijing, Cai and Zhou 2015) and one record from Amur Province in the
	Russian Far EastQ. fusus Cai & Zhou, 2015
_	Aedeagus (Fig. 9H-J): paramere (in dorsal or ventral view) lanceolate, slightly
	narrowed in the middle, (from underside) with two rows of sensory peg setae
	arranged close to apical margins (Fig. 9H, J); (in lateral view) paramere vaguely
	protruding over level of apex of median lobe (Fig. 9I). Distributed in the West
	Palearctic; common and polytopic species. In Russia, known only from its Euro-
	pean part Q. cinctus (Paykull, 1790)

Key to Russian species of the subgenus Quedius Stephens, 1829

- Acted agus (Fig. 91–7). (In parametar view) apical part of paramete gradually harrowing apicad; rows of sensory peg setae, in their basal half, extended more laterally, closer to parameral lateral margins (Fig. 9T, V); (ventral view) lateral margins of median lobe apically visible from under paramere (Fig. 9U). Elytra usually black. First antennal segments not even slightly darkened. Body length 10.0–15.0 mm. Widespread in Europe, can be found together with *Q. fuliginosus*; recorded from Middle Asia. In Russia known only from the European part.....
- *Q. curtipennis* Bernhauer, 1908
 Frons with additional setiferous punctures between anterior frontal punctures. Aedeagus (Fig. 10A–D): median lobe (in dorsal view) with pair of weak lateral teeth, without a pair of medial teeth, and short apical medial carina (Fig. 10D). Body length 10.0–16.00 mm. Habitus as in Fig. 5B. Widespread in West Palearctic, rarer in the north. In Russia, only known only from the European part

- 4 Elytra shortened, distinctly shorter than pronotum, obviously brachypterous species without whitish apical seam on abdominal tergite VII. Habitus as in Fig 5C. Smaller: body length 7.5–9.0 mm. Aedeagus as in Fig. 10E–H. Wide spread Rus-

15

sian species, known from south-eastern Siberia to Far East..... Elytra normal, not shortened, about as long as pronotum. Species with whitish api-5 Body brown, with reddish elytra. Aedeagus (Fig. 10I–L): (in lateral view) apex of paramere pointing ventral, away from median lobe in the form of a small hook (Fig. 10J). Body length 12-14 mm. Common in south-eastern part of West Palearctic. In Russia known from the Eastern and Northern Caucasus.. Body black, or at most brownish (Fig. 5D, E). Elytra black or brown, rarely reddish. Aedeagus (in lateral view): apex of paramere straight, not pointing ventrad, away from median lobe (Fig. 10N)6 Antennae light or at least first two to three antennomeres distinctly paler than 6 remaining antennomeres......7 7 Aedeagus (Fig. 10M-P): (in lateral view) C-shaped sclerite of internal sac with spine-like basal extension (Fig. 10N); (underside) with rows of sensory peg setae located in the middle of paramere and closer to each other (Fig. 10O). Body length 9.5-13.0 mm. Common in West Palearctic with the eastern limit stretching through Northern Yenissey and Krasnoyarsk regions in Russia. In Russia, more common in the northern and central regions and becoming rare towards the Aedeagus (Fig. 10Q-T): (in lateral view) C-shaped sclerite of internal sac without spine-like basal extension; paramere (underside) with rows of peg setae located closer to margins of paramere and further from each other (Fig. 10S). Body length 10.0–13.0 mm. Widespread in the south of the West Palearctic. In Russia, known from southern regions of the European part..... Elytra most often brownish. Aedeagus (Fig. 10U–X): (in ventral or dorsal view) 8 median lobe with attenuate part of its apex shorter and with less pronounced teeth near apex (Fig. 10X); (in lateral view) internal sac with main sclerite thicker, less obviously C-shaped (Fig. 10V); (parameral view) paramere at middle relatively broader, on underside with apical rows of sensory peg setae situated in the middle of paramere and largely confluent from apex to about half of their extension basad (Fig. 10U, W). Habitus as in Fig. 5D. Body length 9.0–12.0 mm. Widespread in northern and central parts of the West Palearctic. In Russia, recorded only from Elytra most often black or dark brown. Aedeagus: (in ventral or dorsal view) median lobe with attenuate part of its apex (Fig. 11D, H) elongate and with more pronounced teeth near apex; (in lateral view) internal sac with thin, obviously C-shaped main sclerite; (parameral view) paramere narrower at middle, on underside with apical rows of sensory peg setae well separated, situated close to




Figure 5. Habitus of *Quedius* recorded from Russia. A *Q. minor* B *Q. levicollis* C *Q. sundukovi* D *Q. balticus* E *Q. molochinus* F *Q. tenellus*. All scale bars 1 mm.




Figure 6. Habitus of *Quedius* recorded from Russia. **A** *Q. brevis* **B** *Q. fasciculatus* **C** *Q. mesomelinus* **D** *Q. invreae* **E** *Q. fellmani* **F** *Q. korgeanus*. All scale bars 1 mm.




Figure 7. Habitus of *Quedius* recorded from Russia. A *Q. lucidulus* B *Q. riparius* C *Q. jenisseensis* D *Q. sublimbatus* E *Q. vulneratus* F *Q. lgockii.* All scale bars 1 mm.




Figure 8. Habitus of *Quedius* recorded from Russia. A *Q. obliqueseriatus* B *Q. suramensis*. Sclerites in the internal sac of *Q. jenisseensis* (C). Scale bars: 1 mm (A, B); 0.5 mm (C).

- 9 Aedeagus (Fig. 11A–D): (in lateral view) C-shaped sclerite of internal sac distinctly arcuate, median lobe with larger, distinctly visible subapical teeth (Fig. 11B). Northern European species, with unclear distribution limits in Russia

Key to Russian species of the subgenus Microsaurus Dejean, 1833

- 1 Scutellum punctate, setose, even if sometimes with very few punctures......2

3 Body variously yellowish-brown to brown. Elytra (measured at sides, from shoulder) distinctly longer than wide, usually with distinctly or vaguely paler margins4 Body piceous black to brown. Elytra (measured at sides, from shoulder) as long as 4 Eyes small and flat, distinctly shorter than temples. Aedeagus (Fig. 11L-N): (in lateral view) apex of median lobe broad and distinctly protruding over apex of paramere (Fig. 11M); paramere on underside with about six or less sensory peg setae in each of two longitudinal rows (Fig. 11N). Body length 4.5-5.5 mm. Widely distributed in Europe except Iberian Peninsula. In Russia, known from the European part and from a few regions in south-western Siberia..... Eyes rather large and slightly protruding beyond head contour, as long as, or slightly longer than temples. Aedeagus different......5 5 Aedeagus (Fig. 11O–Q): (in lateral view) apex of paramere distinctly protruding over apex of median lobe (Fig. 11P), underside of paramere with ca. 10 sensory peg setae in each of two regular rows situated closer to parameral margins (Fig. 11Q). Body length 5.0–6.5 mm. Widely distributed in Europe. In Russia, known from its southern European part Q. infuscatus Erichson, 1840* Aedeagus (Fig. 11R-T): (in lateral view) apex of paramere not or slightly protruding over apex of median lobe (Fig. 11S), underside of paramere with ca. 30 sensory peg setae in each of two wide rows of irregularly scattered sensory peg setae situated further from parameral margins (Fig. 11S). Body length 7.5–8 mm. Currently known from Sweden; here newly recorded from Tuva Republic of RussiaQ. lundbergi Palm, 1972 6 Larger species, body length 6.8 mm. Aedeagus as in Fig. 11U, V. Known only from the type locality in Amur Province of RussiaQ. amurensis Smetana, 2018 Smaller species, body length 5.9 mm. Aedeagus as in Fig. 11W-Y. Known from Turkey and the type locality in Rostov Province of Russia Microsculpture of head and pronotum consisting of isodiametrical meshea, never of 7 waves and micropunctation. Head and pronotum dull, not glossy. Head dark brown, pronotum reddish-brown to brown with paler sides; elytra, appendages and apical parts of abdominal tergites reddish to pale brown. Aedeagus as in Fig. 12A-C. Body length 9.0–10.0 mm. Widely distributed in the Europe and European part of Russia, reaching south-western Siberia. Usually associated with mole nests (Potockaja 1967; Osella and Zanetti 1975; Nowosad 1990)..... Q. longicornis Kraatz, 1857 8 Microsculpture of head and pronotum consisting of transverse waves and often with micropunctation, never isodiametric. Head and pronotum more or less glossy. Habitus and aedeagus different......8

^{*} *Q. kvashei* fits here too because we presume both species are conspecific; for details see Annotated Catalogue section

- Head wider, pronotum with less pronounced posterior angles and lateral contours less narrowed anteriad. Aedeagus (Fig. 12G–I): median lobe (in lateral view) with narrower apex (Fig. 12H); paramere with deeper apical emargination and sensory peg setae (ca. 10–12) extending to parameral lateral margins (Fig. 12I). Known only from the type locality in Altai Mountains in Altai Republic of Russia.......
 - *Q. repentinus* Salnitska & Solodovnikov, 2018 Pronotum with four setiferous punctures in dorsal row (check both dorsal rows because occasionally the basalmost puncture may be reduced or lost in one row). Body testaceous brown to blackish, pronotum and especially elytra and apical mar-

- 11 Pronotum with two setiferous punctures in dorsal row (Fig. 6A, B)12
- Pronotum with three setiferous punctures in dorsal row (Fig. 6C, D)17

10

13 Smaller species, body length 6.0-8.0 mm. Eyes small and flat, distinctly shorter Larger species, body length 7.0–12.5 mm. Eyes rather long and convex, as long as 14 Body brown, often with paler elytra and apical margins of abdominal tergites (Fig. 6A). Aedeagus (Fig. 12O-Q): (in parameral view) paramere apically lanceolate, sharpened (Fig. 12O, Q); (in lateral view) median lobe moderately wide, with broad, but distinctly pointed apex (Fig. 12P). Body length 6.0-7.0 mm. Transpalearctic myrmecophilous species. In Russia it can be found from Central Northern European to Lower Amur regions. Widespread, but not common Body black to dark brown, with reddish elytra. Aedeagus (Fig. 12R-T): (in parameral view) paramere apically of rhomboid shape, with rounded apex (Fig. 12R, T); median lobe (in lateral view) wider, with broad apex (Fig. 12S). Hitherto known only from the type locality in Adun-Tshelon range, Chita region of Russia, where it was collected in the burrow of Spermophilus dauricus Brandt, 1843.Q. citelli Kirschenblat, 1933 Aedeagus: (in parameral view) paramere apically of rhomboid shape, strongly nar-15 rowed towards pointed apex, underside sensory peg setae arranged in separate groups situated only along parameral margins (Figs 12X, Z; 13A, C); median lobe (in lateral view) broad with strongly narrowed short apical portion, only slightly protruding over apex of paramere (Figs 12X, 13C). Smaller species 7.0–9.0 mm16 Aedeagus (Fig. 12U-W): (in parameral view) paramere apically of rectangle shape, slightly narrowed towards truncate apex, underside with sensory peg setae arranged in one irregular group located more medially and posteriad (Fig. 12U, W); median lobe (in lateral view) narrower with gradually narrowed and elongate apical portion, distinctly protruding over apex of paramere (Fig. 12V). Larger species 10.0-12.5 mm. Distributed in west and south of Central Caucasus, apparently confined to the burrows of Prometheomys schaposchnikovi Satunin, 1901 Aedeagus (Fig. 12X–Z): (in parameral view) apical part of paramere strongly rhom-16 boid with distinct lateral angles, with vaguely bilobed apex, underneath with one longitudinal row of ca. 11-28 peg setae along each of its lateral margins (Fig. 12X, Z); (in lateral view) apex of median lobe strongly narrowed and very short (Fig. 12Y). Habitus as in Fig. 6B. Known only from a wide area in south-eastern Russia, from Irkutsk Province to Southern Kurils...... Q. fasciculatus Eppelsheim, 1886 Aedeagus (Fig. 13A–C): (in parameral view) apical part of paramere of rhomboid shape but with rounded lateral angles, apex not bilobed, underneath with two groups or rows of ca. 6–8 peg setae along parameral lateral margins (Fig. 13A, C); (in lateral view) median lobe with gradually narrowed and moderately short apex (Fig. B). Known from Russia (from the type locality in Khabarovsk Territory), Middle Asia, and China, but very rare.....Q. koltzei Eppelsheim, 1887

- 17 Infraorbital ridges (head in latero-ventral view) well developed at base only, not reaching base of mandibles. Aedeagus distinctly asymmetrical (Fig. 13D-F). Body pale brown; elytra mostly yellowish with darkened lateral hind angles and, sometimes, also darkened along suture. Body length 6.5-8.0 mm. Widespread in Central Europe, but rather rare. In Russia, from the European part to Northern Caucasus, also recorded from Irkutsk Province. Often associated with ants Infraorbital ridges (head in latero-ventral view) well developed throughout their entire length, from neck to base of mandibles. Aedeagus rather symmetrical...18 Smaller species, body length 6.5-8 mm. Head and pronotum darker, elytra red-18 dish to brownish. Aedeagus as in Fig. 13G-I. Known only from the Caucasus Mountains, in Russia (Northern Caucasus region) ... Q. edmundi Coiffait, 1969 Larger species, body length 7.5–12 mm. Aedeagus and habitus different......19 Pronotum, at both sides, with all setiferous punctures of sublateral group situated 19 before (anterior to), or at most at the same level as, large lateral puncture. Aedeagus: (in parameral view) paramere usually of rhomboid shape with moderately sharp apex (e.g., Fig. 13R, U; except for *Q. brevicornis* with strongly bilobed apex, Fig. 13L); (in lateral view) median lobe either wide with broad apex strongly narrowing near it apex (e.g., Fig. 13K), narrower with very gradually narrowing and sharp apex (e.g., Fig. 13T) or elongate with truncate apex (Fig. 13N, Z)......20 On at least one side of pronotum, basalmost setiferous puncture of sublateral group situated distinctly behind (posterior to) the level of large lateral puncture. Aedeagus: (in parameral view) paramere usually of trapezoidal shape with broad apex (e.g., Fig. 14I, L); (in lateral view) median lobe moderately wide with broad and rounded apex Legs entirely or at least partly dark brown to black. Aedeagus distinctly symmetri-20 Legs uniformly pale, yellowish to brown, without darkened, dark brown to black, parts. Either aedeagus asymmetrical or, if aedeagus symmetrical, elytra brownish to red, contrasting in coloration with dark brown head and pronotum24 Aedeagus: (in parameral view) paramere with broad and strongly bilobed apex 21 (Fig. 13L). Posterior frontal puncture situated in the middle of distance between posterior margin of eye and nuchal ridge. Head and pronotum dark brown to black, elytra much paler, yellowish to reddish. Aedeagus as in (Fig. 13J-L). Body length 9.0-14.0 mm. Distributed throughout Europe except Iberian Peninsula and especially abundant in northern Europe. In Russia, rather rare and known only from Central Northern European and Northern Caucasus regions.....Q. brevicornis (Thomson, 1860) Aedeagus: (in parameral view) paramere with broad, but disrtinctly pointed and entire apex. Posterior frontal puncture usually situated closer to posterior margin of eye than to neck constriction. Elytra of the same or very similar color as head
- and pronotum, brown to dark brown, only exceptionally paler or reddish......22
 Aedeagus (Fig. 13M–O): (in lateral view) apex of median lobe rather broad, with abrupt notch at base of apical portion (Fig. 13N); underside of paramere with

sensory peg setae arranged in two shorter rows widely separated, located near parameral lateral margins (Fig. 13O). Body length 8.0-11.0 mm. Habitus as in Fig. 6C. Transpalearctic, including Iceland and apparently introduced to Greenland, North and South America, and to the Australian region. Widespread in Russia, more common along its middle latitudes, from North-Western and Central Northern European regions in the west to Kamchatka and South Kuril in the east.....Q. mesomelinus (Marsham, 1802) Aedeagus: (in lateral view) apex of median lobe narrow and moderately sharp, without abrupt notch at base of apical portion (Fig. 13Q, T); underside of paramere with sensory peg setae arranged in one or two indistinct irregular rows in the Aedeagus (Fig. 13P-R): (in lateral view) median lobe with sharply narrowing 23 apex (Fig. 13Q); (in parameral view) paramere of rhomboid shape with distinct lateral angles (Fig. 13P); underside of paramere with sensory peg setae arranged in two long rows situated close to each other (Fig. 13R). Body length 7.5–9.0 mm. Widespread in Europe, especially in the north. In Southern Europe in the mountains and absent in most of the Mediterranean, but recorded from Asia Minor. In Russia, recorded only from the European part to Northern Caucasus..... Aedeagus (Fig. 13S-U): (in lateral view) median lobe with distinctly sharp and gradually narrowing, elongate apex (Fig. 13T); (in parameral view) paramere of rhomboid shape, but with rounded angles (Fig. 13S); underside of paramere with sensory peg setae arranged in one wide median irregular row (Fig. 13U). Body length 9.0 mm. Known from the type locality in Armenia and from a single, questionable literature record in Volgo-Don region of Russia 24 Temples distinctly longer than length of eye, more or less parallel-sided immediately behind eyes, then forming broadly rounded posterior angles of head. Elytra pale brown to red, distinctly different in coloration from dark brown head and pronotum. Aedeagus symmetrical as in Fig. 13V-X. Body length 8.0-11.0 mm. Widespread in Europe, except its westernmost, northernmost and southernmost parts. In Russia, only in the European part as the record from Krasnoyarsk region Temples not longer than length of eye, gradually converging to neck, posterior angles of head indistinct. Elytra of about same coloration as head and pronotum, entire body except appendages brownish. Aedeagus asymmetrical, with elongate and strongly asymmetrical apical portion of median lobe (Fig. 13Y-AA). Body length 7.0–10.0 mm. Transpalearctic, apparently with disjunct boreo-montane distribution. In Russia, widespread from the European part to Primorsky Terri-Aedeagus apically on parameral side with two more or less dentate longitudinal 25 Aedeagus apically on parameral side with only one median longitudinal carina, forming a small tooth at its base (best seen when paramete removed from median lobe)29

- 29 Antennal segments less elongate, fourth segment transverse. Male abdominal sternite VIII entirely or at least in anterior three-fourths black, its posterior margin broadly concave, with extremely long black setae (the longest of them longer than antennomere I). Aedeagus as in Fig. 14M–O: paramere (in dorsal view) broader and usually weakly concave apically, more rarely truncate or weakly convex. Apical margin of female sternite VIII with black setae. Habitus as in Fig. 6D. Body length 8.0–11.0 mm. Presumably widely distributed West Palaearctic species; ap-

Key to species of the subgenus Raphirus Stephens, 1829

- 1 Scutellum punctate, setose, even if sometimes with few setae only2
- Scutellum impunctate, glabrous15
- 2 Abdomen: first three visible tergites near base at sides with shallow depressions and patches of denser, variegated setation, where setae are variously directed but not uniformly posteriad. Aedeagus (Fig. 14Q–S): underside of paramere with rows of sensory peg setae not reaching very apex of paramere, i.e. apicalmost pegs located below basalmost pair of apical setae (Fig. 14S). Body dark brown to black, head usually darker, elytra sometimes with thin yellowish apical margin; appendages yellowish. Body length 7.0–7.5 mm. West Palearctic species. In Russia, known only from the northern regions of its European part... *Q. semiaeneus* (Stephens 1832)

- 4 Aedeagus (Fig. 14T–V): (in parameral view) paramere wider than median lobe for most of its length, lateral outline of median lobe hidden under paramere (Fig. 14T). Body piceous to piceous black, with variably brown pronotum and usually dark brown elytra, with yellowish appendages. Body length 6.0–6.5 mm. Holarctic species with circumpolar distribution. In the Palearctic, from northern Europe,

including Iceland throughout entire northern Russia, from its European part to Aedeagus: (in parameral view) paramere at least along most of its length narrower than median lobe; lateral outline of median lobe well visible for most of its length 5 Aedeagus: (in lateral view) subapical tooth distinct as such, median lobe apicad of this tooth not resembling an axe blade (e.g., Fig. 15E, H, N)......6 Aedeagus: (in lateral view) subapical tooth not distinct as such because it forms carina extended to the apex of median lobe which, therefore, resembles an axe 6 Aedeagus (Fig. 15A-C): (in parameral view) lateral sides of paramere sharply converging apicad after expansion, distinctly narrower in middle portion (Fig. 15A); (in lateral view) median lobe with subapical tooth close to apex (Fig. 15B). Piceous black, with dark brown pronotum and elytra, appendages pale brown to brown. Body length 5.0-6.0 mm. Widespread in Europe, except the southern part. In Russia only in its European part to Northern Caucasus in the south Aedeagus: (in parameral view) sides of paramere gradually converging apicad, almost not narrowing in the middle portion (e.g., Fig. 15D, G, P); (in lateral view) median lobe with subapical tooth situated far from apex and paramere far from Body smaller and more gracile, length 4.0-5.5 mm; elytra shorter, some of the 7 species wingless. Aedeagus: (in lateral view) paramere far from reaching apex of median lobe; median lobe wider, subapical tooth situated far from its apex (Fig. Body larger and more robust, length 5.0-6.2 mm; elytra longer, usually winged species. Aedeagus: (in lateral view) paramere almost reaching apex of median lobe; median lobe narrower, subapical tooth situated closer to its apex (Fig. 15K, N). Species with diverse bionomics9 8 Aedeagus (Fig. 15D-F): (in lateral view) median lobe wide with strongly curved apical portion (Fig. 15E); (in parameral view) paramere moderately wide, underneath with rows of sensory peg setae converging apicad (Fig. 15D, F). Known only from Russia: from the type locality at Teletskoe Lake in Altai Mountains (Altai Republic) and from Nizhneudinsky District (Irkutsk Province, here recorded for the first time)......Q. centrasiaticus Coiffait, 1969 Aedeagus (Fig. 15G-I): (in lateral view) median lobe narrower with less curved apical portion (Fig. 15H); (in parameral view) paramere narrower with rows of sensory peg setae not converging apicad (Fig. 15G, I). Known from Northern Aedeagus (Fig. 15J-L): (in parameral view) median lobe moderately wide, with 9 apex pointed; paramere gradually narrowing apicad, slightly narrower in middle part, underneath with rows of peg setae extending parallel or slightly converging apicad (Fig. 15J, L). Piceous black, with dark brown pronotum and elytra, and

28

pale brown to brown appendages. Body length 5.0-6.0 mm. West Palearctic species. In Russia, widespread in the European part; also ambiguously recorded from Aedeagus (Fig. 15M-O): (in parameral view) median lobe narrower, with narrow but rounded apex; paramere gradually narrowing anteriad, not narrower in middle part, underneath with rows of peg setae converging apicad (Fig. 15M, O). Piceous to piceous black, pronotum and elytra sometimes more or less brownish. Appendages yellowish-brown (Fig. 6E). Body length 5.0-6.2 mm. Circumpolar species, common in the northern parts of Eurasia and North America. In Russia, widespread in the north, but also can be found in the mountains of the southern regions......Q. fellmani (Zetterstedt, 1838) Aedeagus (Fig. 15P-R): (in lateral view) median lobe gradually narrowing apicad 10 at half of its length, with ventral tooth situated far from its apex (Fig. 15Q); (in parameral view) paramere moderately narrow, not parallel sided, usually narrowing at middle (Fig. 15P). Head distinctly transverse; emargination of sixth male sternite shallow. Body length 4.0-4.9 mm. Russian species distributed throughout Siberia, from Krasnoyarsk in the west to Magadan region in the east Aedeagus (Fig. 15S-X): (in lateral view) median lobe gradually narrowing apicad in apical third of its length, subapical tooth situated close to its apex (Fig. 15T, W); (in parameral view) paramere very narrow, almost parallel sided or only slightly narrowing at middle (Fig. 15U, X). Head slightly transverse; emargination of sixth male sternite rather deep11 11 Aedeagus (Fig. 15S-U): (in lateral view) subapical tooth of median lobe situated closer to apex, so that ventro-apical axe-like carina shorter (Fig. 15T). Body length 4.5–5.5 mm. Transpalearctic species. In Russia, known from the European part to Lower Amur region, but becoming rare toward the east..... Aedeagus (Fig. 15V-X): (in lateral view) subapical tooth of median lobe situated further from apex, so that ventro-apical axe-like carina longer (Fig. 15W). Body length 5.5–6.5 mm. Widely distributed in Europe but distribution is unclear due to frequent confusion with Q. boops. In Russia, known from the European part to Zabaikalsky Territory region in the east, more rare in eastern regions Aedeagus (Fig. 16A-C): (in lateral view) median lobe with subapical tooth, 12 (in dorsal view) with broad apical portion. On average larger, length of body 8.0–10.5 mm. Piceous black, often with brown elytra and apical margins of abdominal tergites; pronotum sometimes brown or reddish-brown; appendages yellowish-brown. West Palearctic species. In Russia, known only from Eastern Aedeagus (in lateral view): median lobe without subapical tooth, (in dorsal view) with narrow apical portion (Fig. 16D). On average smaller, length of body 7.0-

- Aedeagus (Fig. 16D-F): (parameral view) paramere relatively shorter, its apex 13 very far from reaching apex of median lobe (Fig. 16D); narrow apical portion of median lobe elongate and (in lateral view) slightly curved dorsad (Fig. 16E). Piceous black, sometimes with dark-brown pronotum, elytra and apical margins of abdominal tergites; appendages brown (Fig. 6F). Body length 7.0–8.5 mm. In Russia, widely distributed in Northern Caucasus, also known in the mountains Aedeagus: (in parameral view) paramere relatively longer, its apex reaching closer to apex of median lobe; narrow apical portion of median lobe short and (in lateral view) slightly acute.....14 Aedeagus (Fig. 16G, H): (in parameral view) median lobe and paramere broader, 14 underside of paramere with numerous sensory peg setae, covering entire third of its length; (in lateral view) apex of paramere almost reaching apex of median lobe. Head black, pronotum piceous with rufotestaceous lateral margins, elytra rufobrunneous to rufotestaceous, abdomen predominantly piceous-black to black. Body length 7.5–8.0 mm. Known only from the Russian Far East Aedeagus (Fig. 16I, J): (in parameral view) median lobe and paramere narrower, underside of paramere with sensory peg setae less numerous, forming narrow median field in its apical portion; (in lateral view) apex of paramere not reaching apex of median lobe. Head black, pronotum uniformly piceous, elytra piceous, abdomen piceous-black to black with apical margins of tergites more or less narrowly paler. Body length 7.5 mm. Known only from the Russian Far East 15 Aedeagus (Fig. 16K-M): (in lateral view) median lobe with apex distinctly curved 16 ventrad (Fig. 16L); (in parameral view) paramere with rows of sensory peg setae converging basad (Fig. 16K, M). Abdominal tergites brown, usually with darker longitudinal median and lateral spots. Habitus as in Fig. 7A. Body length 5.0-6.0 mm. West Palaearctic species. In Russia, known only from two regions (Northwestern and Central North) of its European part.... Q. lucidulus Erichson, 1839 Aedeagus (Fig. 16N-P): (in lateral view) median lobe with straight apex (Fig. 16O); (in parameral view) paramere with rows of sensory peg setae extended along parameral margins, slightly diverging from sides basad (Fig. 16N, P). Abdominal tergites brown to dark brown, but never with distinct color pattern of longitudinal spots. Body length 5.0-6.0 mm. Distributed in the West Palearctic. In Russia, recorded from the European part southwards to Northern Caucasus .. Head (in dorsal or lateral view): eyes about 3-4 times as long as temples, so large 17
- that they occupy almost entire lateral side of head before neck constriction, leaving only very short temples. Body and appendages pale: head and elytra testaceous

brown; pronotum testaceous brown with paler, yellowish margins. Aedeagus as in Fig. 16Q-S. Body length 5.5-6.5 mm. Montane species. In Europe, recorded from eastern Alps, Carpathians and mountains of north-western Balkans. In Russia, known from a few questionable literature records from Kuznetsky Altai and Head (in dorsal or lateral view): eves about 1.5-2.5 times as long as temples, never as large as to occupy almost entire lateral side of head before neck constriction. Habitus and aedeagus not as in Q. cincticollis below......18 18 Head with two basal punctures on each side forming oblique row with posterior frontal puncture. Neck relatively narrow; pronotum widest shortly before its middle; elytra relatively long; abdominal tergites at sides with flecks of denser and longer variegated golden setae. Coloration of the whole body piceous black (Fig. 7B). Aedeagus as in Fig. 16T–V. Body length 6.0–7.0 mm. Widely distributed in Central Europe except northern part. In Russia, recorded only from the Northern Caucasus region. Inhabits wet debris near stream edges (ripicolous species) Head with one basal puncture on each side; (if temples densely punctuate, basal punctures are recognized as significantly larger and located medialmost), with two basal punctures only exceptionally (possibly on one side only), but never forming oblique row with posterior frontal puncture. Habitus and aedeagus not as in *Q. riparius*......19 Surface of elytra between setiferous punctures (interspaces) very glossy, without 19 distinct, more or less reticulate microsulpture, at most with some very faint ir-Surface of elytra between setiferous punctures (interspaces) rather dull, with distinct, 20 Posterior frontal punctures, each, with one to three or even four smaller additional punctures nearby. Relatively large, dark brown to black species with reddish elytra and pale, yellowish-brown legs. Aedeagus as in Fig. 16W-Y. Body length 8.0-11.0 mm. Widespread in Europe and extending to Asia Minor. In Russia known only from South-Western Siberian region based on a single ambiguous Posterior frontal punctures, each, without one or more smaller additional punc-Labrum entire (at most with slight apical notch medially); abdomen parallel-sided 21 along most of its length, not distinctly tapering apicad. Aedeagus (Fig. 17A-C): internal sac with pair of large sclerites (Fig. 8C), median lobe (in lateral view) with sharp and curved hook-like apex (Fig. 17B); (in parameral view) paramere broad and plate-like (Fig.17A, C). Dark brown to brownish, with pronotum and appendages usually paler (Fig. 7C). Body length 5.8-7 mm. Known only from Russia: from the northern regions of its European part and throughout entire Siberia, except Far

EastQ. jenisseensis Sahlberg, 1880

22 Elytra longer than, or as long as pronotum, longer than wide (Fig. 7D), sometimes with paler sides. Smaller, body length 5.0–8.5 mm. Mostly widespread species (only *Q. gemellus* and *Q. vulneratus* confined to Caucasus and Asia Minor)..... 23

- 23 Pronotum pale brown or reddish, contrasting with dark brown to black head. Aedeagus (Fig. 17D–F): (in parameral view) paramere in apical two thirds of its length narrower than corresponding part of median lobe, so that lateral margins of median lobe visible from under paramere; apical portion of median lobe first expanding and then narrowing towards apex, lanceolate (Fig. 17D); paramere underneath with sensory peg setae forming loose and relatively long rows, with distances between pegs mostly much wider than peg diameter (Fig. 17F). Body length 7.5–8.5 mm. Widespread in Europe, but more abundant in its western part, becoming rare towards the east. In Russia, known only from a few literature records from the European part and Irkutsk Province

- 24 Aedeagus: (in lateral view) median lobe straight, never curved (for example as in Fig. 17Q, T); (in parameral view) paramere thin, parallel sided or only slightly narrowing at middle, underneath with two distinct regular rows of setae along each parameral lateral margin (e.g., Fig. 17 L, O, R)......25

- Aedeagus (Fig. 17J–L): (in parameral view) paramere with broadly rounded apex, underneath with more than 10 peg setae in each of two rows (Fig. 17J); (in lateral view) apical portion of median lobe very narrow (Fig. 17K). Body length 6.5–7.5

32

mm. Relatively common in Europe except northern part, reaching Asia Minor. In Russia, known only from the CaucasusQ. suturalis Kiesenwetter, 1845 27 Elytra distinctly longer than wide and distinctly longer than pronotum. Aedeagus (Fig. 17M-O): (in parameral view) apex of median lobe pointed; underside of paramere with sensory peg setae forming dense and short row (Fig. 17O); (in lateral view) median lobe with subapical tooth situated far from its apex (Fig. 17N). Body length 6.0-7.5 mm. West Palearctic species. In Russia, known only from scattered and dubious literature records from Middle Volga, Northern Caucasus, Krasnoyarsk, Kuznetsky Altai, Buryatia, and Irkutsk regions [Q. humeralis Stephens, 1832] Elytra as long as and slightly longer than pronotum (Fig. 7D). Aedeagus: (in parameral view) apex of median lobe not pointed, underside of paramere with sensory peg setae forming thin and long rows (e.g., Fig. 17R); (in lateral view) median Elytral width greater or subequal to length; posterior margin of tergite VII some-28 times with palisade fringe (Fig. 7D). Aedeagus (Fig. 17P-R): (in lateral view) median lobe with subapical tooth situated further from its apex, apex of paramere reaching or almost reaching apex of median lobe (Fig. 17Q). Body length 4.5-6.5 mm. Circumpolar species, common in northern territories of North America, rarer in Asia. In Russia, known mainly from the northern regions but can also be found in the mountains of the southern regionsQ. sublimbatus Mäklin, 1853 Elytral width distinctly greater than length, posterior margin of tergite VII without palisade fringe. Aedeagus (Fig. 17S-U): (in lateral view) median lobe with subapical tooth situated close to its apex, apex of paramere extending distinctly beyond apex of median lobe (Fig. 17T). Body length 5.0-6.5 mm. Common, endemic to the north-29 Elytra unicolored, never with paler apical margins. Aedeagus (Fig. 17V-X): (in lateral view) median lobe moderately sharp with apical portion distinctly curved dorsad, subapical tooth situated close to its apex (Fig. 17W). Body length 6.0-7.5 mm. Common in West Palearctic and reaching Middle Asia. Rather common in Russia, with eastern border of distribution extending through North Yenissei, Krasnoyarsk and Irkutsk regions... Q. umbrinus Erichson, 1839 [poorly known Q. angaricus may fit here too, see the Annotated catalogue section for details] Elytra not unicolored, with slightly or distinctly paler apical margins (Fig. 7E). Aedeagus (Fig. 17Y-AA): (in parameral view) apex of paramere acuminate, with 30 ca. 7 peg setae in each of two rows, only slightly extending basad of lateral setae; (in lateral view) ventral tooth situated nearly at apex of median lobe. Body length 6.0-7.0 mm. Widely distributed in Europe. In Russia, known only from a few ambiguous records from Irkutsk province and Kuznetsk Altai [Q. maurorufus (Gravenhorst, 1806)] Aedeagus: (in parameral view) apex of paramere evenly converging anteriad, with ca. 15 peg setae in each of two rows, extending far basad of lateral setae; (in lateral

- 31 Smaller species, body length 6.0–7.5 mm. Aedeagus (Fig. 17BB–DD): (in lateral view) median lobe with more rounded apex (Fig. 17CC); (in parameral view) paramere underneath with two rows of peg setae very close to parameral lateral margins, divergent (Fig. 17DD). Widespread in Europe and known from Asia Minor. In Russia known from several literature records in its European part [Q. nemoralis Baudi de Selve, 1848] Larger species (Fig. 7E), body length 8.0-8.5 mm. Aedeagus (Fig. 18A-C): (in lateral view) median lobe with sharper apex (Fig. 18B); (in parameral view) paramere underneath with two rows of peg setae closer to parameral midline than to lateral margins, convergent (Fig. 18C). Known only from the Caucasus and Turkey. In Russia in the Northern and Eastern Caucasus regions Body blackish, appendages and posterior margins of abdominal tergites brown-32 ish. Aedeagus: (in lateral view) median lobe with thin and curved apical portion (Fig. 18E, H); (in parameral view) apex of paramere rounded, underneath with Body from dark reddish brown to yellowish brown, appendages and posterior margins of abdominal tergites usually lighter (Figs 7F, 8A, B). Aedeagus: (in lateral view) median lobe with wide and only slightly curved apical portion (Fig. 18K, N); (in parameral view) apex of paramere more elongate, underneath with Pronotum gradually narrowing anteriad; elytra moderately short (Fig. 7F). Ae-33 deagus (Fig. 18 D-F): (in lateral view) median lobe with thin and strongly curved apical portion (Fig. 18E); (in parameral view) paramere with narrow and acuminate apex (Fig. 18D). Body length 9.5-12 mm. Endemic to the north-western Caucasus and found at high altitudes in subalpine and alpine zones (2000–2700 Pronotum more strongly narrowing anteriad; elytra very short. Aedeagus (Fig. 18G-I): (in lateral view) median lobe with broader and less curved apical portion (Fig. 18H); (in parameral view) paramere with relatively broader apex, not lanceolate (Fig. 18G). Body length 9.5 mm. The species is known only from the holotype from the unspecified locality "Caucasus", so its presence in Russia is Aedeagus (Fig. 18J-L): (in lateral view) median lobe with moderately sharp apex 34 and subapical tooth situated closer to its apex; apex of paramere almost reaching apex of median lobe (Fig. 18K); (in parameral view) paramere underneath with ca. 40–50 peg setae arranged in two longitudinal groups (Fig. 18L). Body length 8.0-10.5 mm. Habitus as in Fig. 8A. Endemic to the north-western Caucasus where it can be found from lower altitudes to the timber line Aedeagus (Fig. 18M-O): (in lateral view) median lobe with subapical tooth situ-
- ated further from its broader apex (Fig. 18N); (in parameral view) paramere relatively short, far from reaching apex of median lobe, underneath with ca. 30 sen-

sory peg setae arranged in one irregular group (Fig. 18O). Body length 8.6-9.7 mm. Described from Georgia, here recorded from Russia (Krasnodar Territory) Smaller species with body length 7.0-9.0 mm. Body brown, elytra with only 35 slightly lighter margins. Aedeagus (Fig. 18P–R): (in parameral view) apex of paramere nearly reaching apex of median lobe, paramere underneath with long and thin scattered groups of peg setae (Fig. 18P, R). Distributed in Europe and North Africa. In Russia recorded only from the European part south to North Caucasus.....Q. fumatus (Stephens, 1833) Larger species with body length 8.0-11.0 mm. Body brown to blackish; elytra from completely dark to completely pale but most commonly pale with more or less darkened margins (Fig. 8B). Aedeagus (Fig. 18S–U): (in parameral view) apex of paramere reaching or nearly reaching apex of median lobe, paramere underneath with short and broad groups of densely spaced peg setae (Fig. 18S, U). Widespread in the Caucasus and Asia Minor. In Russia common in the Northern

Key to species of the subgenus Velleius Leach, 1819

Annotated catalogue of species of Quedius of Russia

This annotated catalogue provides details about identity, general distribution, and bionomics of every species. Complete synonymies for each species can be found in the catalogue of Herman (2001). Here we list only synonyms proposed later and not accounted in that world catalogue. In brief format all synonyms published before 2015 can be also found in the Palaearctic Catalogue (Schülke and Smetana 2015).

Species distributions within Russia are given in the form of abbreviated regions from which a given species was recorded with reference to the respective literature or collection source. For easier navigation, abbreviations of the regions are listed alphabetically for each species. In cases where it was necessary but impossible to establish

^{*} Externally, *Q. lateralis*, (aedeagus as in Fig. 18V–X), may fit here except for its different coloration of elytra, which are dark with yellow epipleura. The presence of *Q. lateralis* in Russia is questionable, for details see notes for *Q. suramensis* in the Annotated catalogue section.]

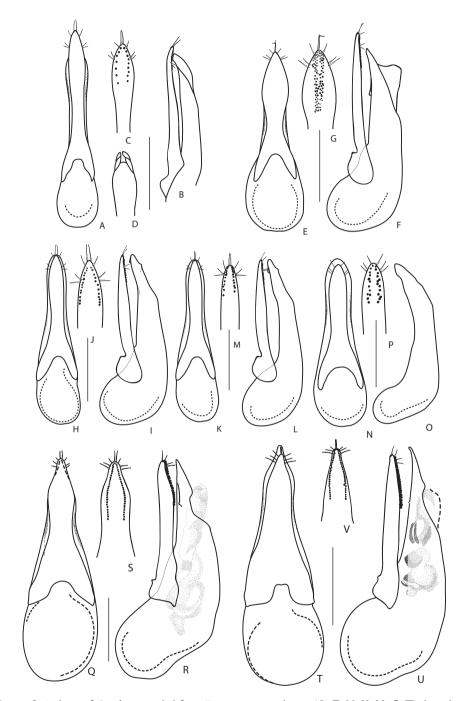


Figure 9. Aedeagi of *Quedius* recorded from Russia: parameral view (A, E, H, K, N, Q, T), lateral view (B, F, I, L, O, R), underside of paramere (C, G, J, M, P, S, V), median lobe in ventral view (D). *Q. japonicus* (modified from Smetana 1998) (A–D); *Q. fusus* (E–G); *Q. cinctus* (H–J); *Q. minor* (K–M); *Q. kamchaticus* (modified from Smetana 1976) (N–P); *Q. fuliginosus* (Q–S); *Q. curtipennis* (T–V). Scale bars: 1 mm (Q, R,T, U), 0.8 mm (S,V), 0.5 mm (A, B, E, F, H, I, K, L, N, O), 0.25 mm (C, D, G, J, M, P).

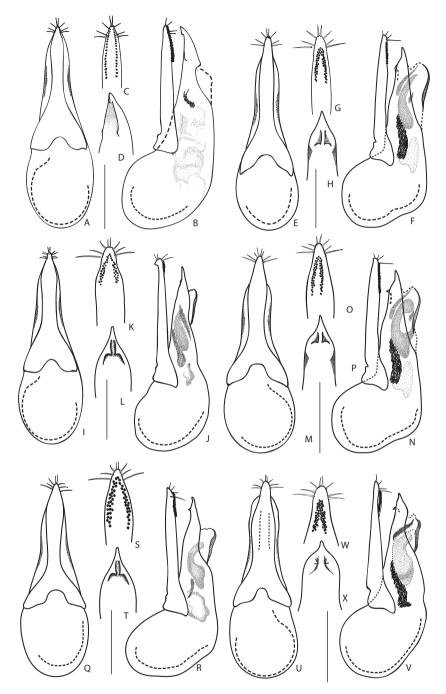


Figure 10. Aedeagi of *Quedius* recorded from Russia: parameral view (**A**, **E**, **I**, **M**, **Q**, **U**), lateral view (**B**, **F**, **J**, **N**, **R**, **V**), underside of paramere (**C**, **G**, **K**, **O**, **S**, **W**), median lobe in ventral view (**D**, **H**, **L**, **P**, **T**, **X**). *Q. levicollis* (**A**–**D**); *Q. sundukovi* (**E**–**H**); *Q. vicinus* (**I**–**L**); *Q. molochinus* (**M**–**P**); *Q. meridiocarpathicus* (**Q**–**T**); *Q. balticus* (**U**–**X**). Scale bars: 1 mm (**A**, **B**, **E**, **F**, **I**, **J**, **M**, **N**, **Q**, **R**, **U**, **V**), 0.8 mm (**C**, **D**, **G**, **H**, **K**, **L**, **O**, **P**, **S**, **T**, **W**, **X**).

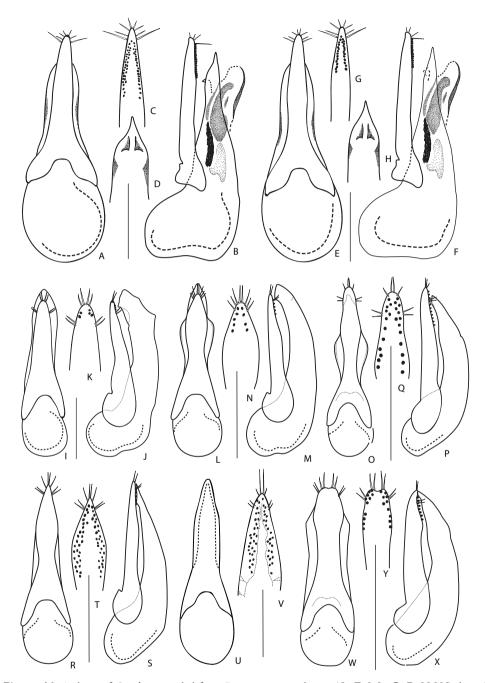


Figure 11. Aedeagi of *Quedius* recorded from Russia: parameral view (A, E, I, L, O, R, U, W), lateral view (B, F, J, M, P, S, X), underside of paramere (C, G, K, N, Q, T, V, Y), median lobe in ventral view (D, H). *Q. subunicolor* (A–D); *Q. altaicus* (E–H); *Q. truncicola* (I–K); *Q. microps* (L–N); *Q. infuscatus* (O–Q); *Q. lundbergi* (R–T); *Q. amurensis* (modified from Smetana and Shavrin 2018) (U,V); *Q. sofiri* (W–Y). Scale bars: 1 mm (A, B, E, F), 0.8 mm (C, D, G, H), 0.5 mm (I, J, L, M, O, P, R, S, U,W, X), 0.25 mm (K, N, Q, T, V, Y).

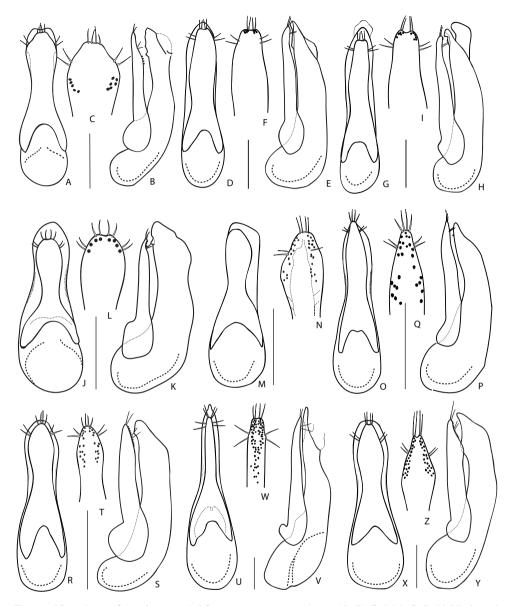


Figure 12. Aedeagi of *Quedius* recorded from Russia: parameral view (A, D, G, J, M, O, R, U, X), lateral view (B, E, H, K, P, S, V, Y), underside of paramere (C, F, I, L, N, Q, T, W, Z). *Q. longicornis* (A–C); *Q. roma* (D–F); *Q. repentinus* (G–I); *Q. tenellus* (J–L); *Q. conviva* (modified from Smetana and Shavrin 2018) (M, N); *Q. brevis* (O–Q); *Q. citelli* (R–T); *Q. abdominalis* (U–W); *Q. fasciculatus* (X–Z). Scale bars: 0.5 mm (A, B, D, E, G, H, J, K, M, O, P, R, S, U, V, X, Y), 0.25 mm (C, F, I, L, N, Q, T, W, Z).

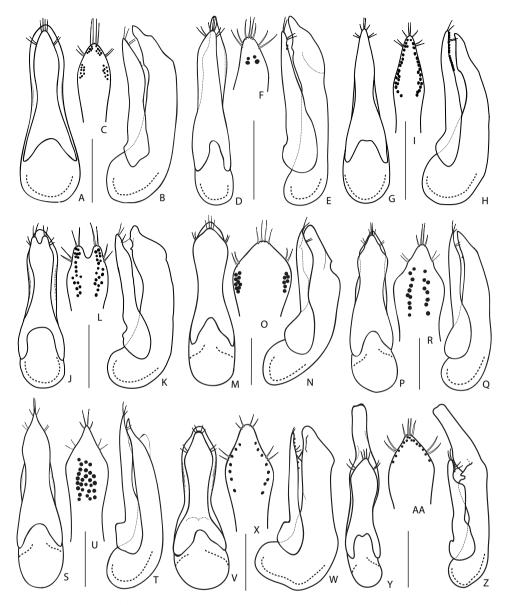


Figure 13. Aedeagi of *Quedius* recorded from Russia: parameral view (A, D, G, J, M, P, S, V,Y), lateral view (B, E, H, K, N, Q, T, W, Z), underside of paramere (C, F, I, L, O, R, U, X, AA). *Q. koltzei* (modified from Coiffait 1978) (A–C); *Q. scitus* (D–F); *Q. edmundi* (G–I); *Q. brevicornis* (J–L); *Q. mesomelinus* (M–O); *Q. maurus* (P–R); *Q. tetrapunctatus* (modified from Coiffait 1969) (S–U); *Q. vexans* (V–X); *Q. xanthopus* (Y–AA). Scale bars: 0.5 mm (A, B, D, E, G, H, J, K, M, N, P, Q, S, T, V, W, V,Y, Z), 0.25 mm (C, F, I, L, O, R, U, X, AA).

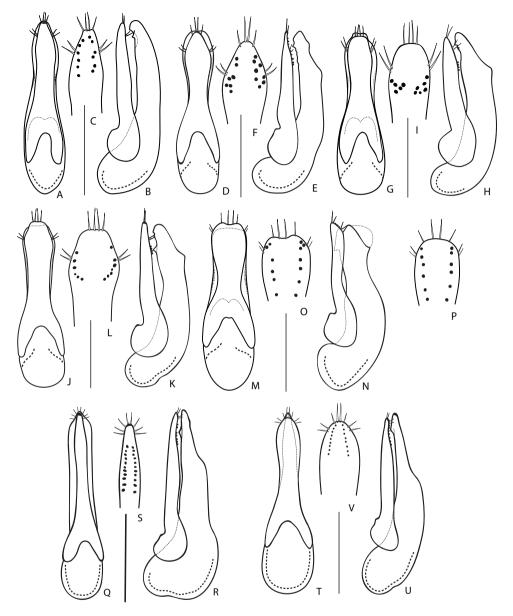


Figure 14. Aedeagi of *Quedius* recorded from Russia: parameral view (A, D, G, J, M, Q, T), lateral view (B, E, H, K, N, R, U), underside of paramere (C, F, I, L, O, P, S, V). *Q. cruentus* (A–C); *Q. ochripennis* (D–F); *Q. fulgidus* (G–I); *Q. nigrocaeruleus* (J–L); *Q. invreae* (M–O); *Q. puncticollis* (P); *Q. semiaeneus* (Q–S); *Q. fulvicollis* (T–V). Scale bars 0.5 mm (A, B, D, E, G, H, J, K, M, N, P, Q, R, T, U), 0.25 mm (C, F, I, L, O, S, V).

41

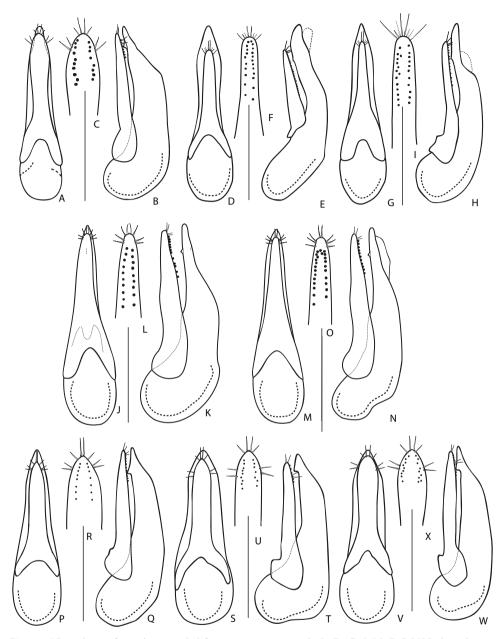


Figure 15. Aedeagi of *Quedius* recorded from Russia: parameral (A, D, G, J, M, P, S, V,Y), lateral view (B, E, H, K, N, Q, T, W, Z), underside of paramere (C, F, I, L, O, R, U, X, AA). *Q. persimilis* (A–C); *Q. centrasiaticus* (D–F); *Q. omissus* (modified from Coiffait 1977) (G–I); *Q. nitipennis* (J–L); *Q. fellmani* (M–O); *Q. paraboops* (P–R); *Q. boops* (S–U); *Q. boopoides* (V–X). Scale bars: 0.5 mm (A, B, D, E, G, H, J, K, M, N, P, Q, S, T, V, W, V), 0.25 mm (C, F, I, L, O, R, U, X).

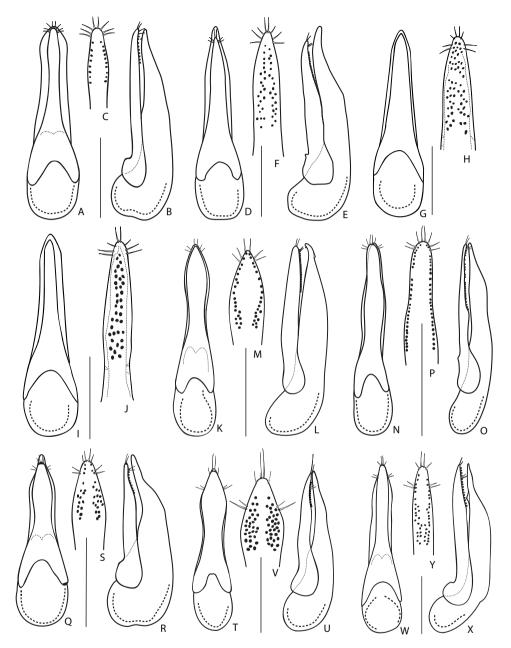


Figure 16. Aedeagi of *Quedius* recorded from Russia: parameral view (A, D, G, I, K, N. Q, T, W), lateral view (B, E, L, O, R, U, X), underside of paramere (C, F, H, J, M, P, S, V,Y). *Q. semiobscurus* (A–C); *Q. korgeanus* (D–F); *Q. ryvkini* (modified from Smetana and Shavrin 2018) (G, H); *Q. aedilis* (modified from Smetana and Shavrin 2018) (I, J); *Q. scintillans* (K–M); *Q. lucidulus* (N–P); *Q. cincticollis* (Q–S); *Q. riparius* (T–V); *Q. picipes* (W–Y). Scale bars 0.5 mm (A, B, D, E, G, I, K, L, N, O, Q, R, T, U, W, X), 0.25 mm (C, F, H, J, M, P, S, V,Y).

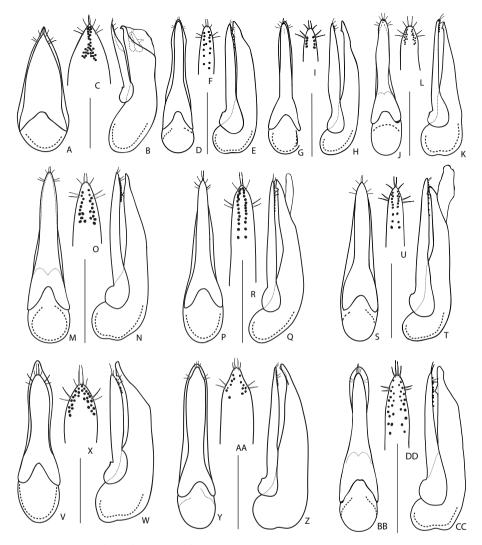


Figure 17. Aedeagi of *Quedius* recorded from Russia: parameral (A, D, G, J, M, P, S,V,Y), lateral view (B, E, H, K, N, Q, T, W, Z), underside of paramere (C, F, I, L, O, R, U, X, AA). *Q. jenisseensis* (A–C); *Q. nigriceps* (D–F); *Q. limbatus* (G–I); *Q. suturalis* (J–L); *Q. humeralis* (M–O); *Q. sublimbatus* (P–R); *Q. gemellus* (S–U); *Q. umbrinus* (V–X); *Q. maurorufus* (Y–AA); *Q. nemoralis* (BB–DD). Scale bars: 0.5 mm (A, B, D, E, G, H, J, K, M, N, P, Q, S, T, V, W, V, Y, Z, BB, DD), 0.25 mm (C, F, I, L, O, R, U, X, AA, CC).

exact localities for species records based on old references, we simply cited these papers, with the original data given verbatim, where available. One catalogue to which we also refer here (Silfverberg 1992) provided species distributions as a summary list of larger territories, which do not coinside with the regions we use here. Regions in Silfverberg (1992), namely Karelia Republic, Murmansk province, left banks of Onega and Kena rivers in Arkhangelsk province, northern part of Andomian upland, and right banks of Svir and Neva rivers in Leningrad province, are here referred altogether as 'northern part of European Russia'.

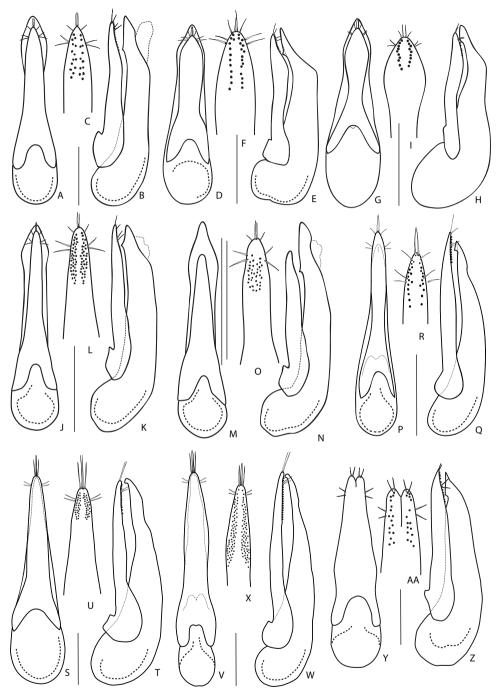


Figure 18. Aedeagi of *Quedius* recorded from Russia: parameral (A, D, G, J, M, P, S, V), lateral view (B, E, H, K, N, Q, T, W), underside of paramere (C, F, I, L, O, R, U, X). *Q. vulneratus* (A–C); *Q. lgockii* (D–F); *Q. brachypterus* (G–I); *Q. obliqueseriatus* (J–L); *Q. humosus* (M–O); *Q. fumatus* (P–R); *Q. suramensis* (S–U); *Q. lateralis* (V–X). Scale bars 0.5 mm (A, B, D, E, G, H, J, K, M, N, P, Q, S, T, V, W, V), 0.25 mm (C, F, I, L, O, R, U, X).

Species whose presence in the Russian fauna is strongly ambiguous are given in square brackets, i.e., in the same way as in the keys above. Species whose taxonomic identity is ambiguous and need a revision are marked with an asterisk *.

Subgenus Distichalius Casey, 1915

Quedius (Distichalius) cinctus (Paykull, 1790) Fig. 9H–J

Philonthus littorinus Gistel, 1857: 75 Schillhammer 2009: 115 (synonymy)

Very common polytopic species widespread in the West Palearctic (Solodovnikov 2012b). In Russia, widely distributed in the European part from Karelia in the north to Northern Caucasus in the south, reaching the Volga basin in the east. Usually it occurs in various ground-based debris in natural and anthropogenic landscapes (Owen 1999, 2000; Pirugin 2010).

Russia: EUR S–TAIGA (Dedykhin et al. 2005); CN EUR RU (Semionenkov et al. 2015; Semenov 2009; Pirugin 2010); KAREL REP (Horion 1965); MDL VOLGA (Semionenkov et. Al 2015; Semenov 2016; ZIN); N CAUC (Horion 1965; Khachikov 1998; Solodovnikov 1998; ZIN); NW EUR RU (Seidlitz 1875); VOLGO–DON (Khachikov 1998, 2012; Arzanov et al. 2016); unspecified locality: Silfverberg (1992) (northern part of European Russia).

Quedius (Distichalius) fusus Cai & Zhou, 2015

Fig. 9E–G

This species was recently described from Dongling Mt. in Mentougou district, Beijing City, in north-eastern China, where it was collected at elevations between 1200 and 1800 m (Cai and Zhou 2015). We here record it from Russia for the first time based on one examined male specimen from Selemdzhinsky District of Amur Province.

Russia: AMUR PROV (cRyv).

Quedius (Distichalius) japonicus Sharp, 1874

Fig. 9A–D

This species is widely distributed in Japan (Shibata 1984) and known from the Russian Far East from an unspecified locality. There are no published data on its bionomics.

Russia: unspecified locality in the Far East (Schülke and Smetana 2015).

Quedius (Distichalius) kamchaticus Smetana, 1976 Fig. 9N–P

According to published records, this species is restricted to the Kamchatka peninsula. Its bionomics is currently unknown.

Russia: KAMCHATKA (Smetana 1976, 1978b).

Quedius (Distichalius) minor Hochhuth, 1849

Figs 5A, 9K-M

This is a montane species widespread in the Caucasus (Hochhuth 1849; Roubal 1914; Solodovnikov 1998, 2002a) and northern Turkey (Korge 1964, 1971; Coiffait 1978; Solodovnikov 2002a). It is usually found at elevations of 1200–3000 m, mostly in leaf litter in the upper forest zone or in wet ground-based debris in the subalpine and alpine zones, often at the edges of snowfields. In the western Caucasus it is also recorded from lower elevations 300–400 m (Solodovnikov 2002a).

Russia: N CAUC (Khachikov 1998; Solodovnikov 1998, 2002a; ZIN).

Subgenus Quedius Stephens, 1829

Quedius (s. str.) *altaicus* Korge, 1962 Fig. 11E–H

The distribution of this species stretches across the central and south-western Altai through the border between Russia and Kazakhstan (Korge 1962; Salnitska and Solodovnikov 2018b). All hitherto known specimens were collected at elevations of 1200– 2000 m. It was also recorded from Saur Mountains in Kazakhstan (Toleutaev 2014) but such a remote record needs confirmation.

Russia: KUZN ALTAI (Korge 1962; Salnitska and Solodovnikov 2018b; NHMD; ZIN).

Quedius (s. str.) balticus Korge, 1960

Figs 5D, 10U-X

This species is distributed in the northern and central regions of Europe where it occurs in various wet ground-based debris, along sea and lake shores. It is considered halophilous or at least tolerant to habitats with high salinity (Coiffait 1978; Solodovnikov 2012b). In Russia it is known only from a few literature records for the southern regions of its European part.

Russia: CRIM REP (Gusarov 1989); VOLGO–DON (Khachikov 1998, 2012; Grebennikov 2001; Arzanov et al. 2004).

Quedius (s. str.) *curtipennis* Bernhauer, 1908 Fig. 9T–V

Quedius curtipennis is considered to be a rather common, polytopic and widely distributed species that is collected from various ground based microhabitats across the entire West Palearctic (Herman 2001). It was also introduced to North America (Smetana 1971, 1978a, 1990). In Spain it was recorded from a cave (Outerelo et al. 1998). However, as stated in Salnitska and Solodovnikov (2018b), its actual distribution, especially outside Europe, requires revision because this species can be easily confused with *Q. fuliginosus* (see below). The data summarized here suggest that *Q. curtipennis* is widespread in the European part of Russia.

Russia: CN EUR RU (Semionenkov et al. 2015); CRIM REP (Koval 1961; Gusarov 1989; Turbanov et al. 2016; ZIN); E CAUC (Khachikov 1998); KAREL REP (Horion 1965); MDL VOLGA (Semenov et al. 2015; ZIN); N CAUC (Khachikov 1998); NW EUR RU (ZIN); VOLGO–DON (Khachikov 1998); unspecified locality in the northern part of European Russia: Silfverberg (1992).

Quedius (s. str.) fuliginosus (Gravenhorst, 1802)

Fig. 9Q-S

This is one of the most common species of *Quedius* distributed throughout the entire West Palearctic east to Middle Asia (Salnitska and Solodovnikov 2018b). Its record from Northern China (Horion 1965) is obviously erroneous, because in the latest revision of the Chinese Quediina (Smetana 2017) the subgenus *Quedius* s. str. was not found in that country at all. In Russia, *Q. fuliginosus* appears to be widely distributed in its European part and extends further east reaching Northern Yenissey and Krasnoyarsk regions. The species is polytopic and can be found in forests and open landscapes, usually in leaf and log litter and different kinds of ground debris (Solodovnikov 2012b); it has been recorded from mole nests (Nowosad 1990), from *Polyporus squamosus* fungi (Semenov et al. 2015a) and from ant nests (Goreslavets 2010, 2016). Because of the strong similarity with *Q. curtipennis* (see above) its literature records from Russia need careful checking.

Russia: ALTAI REP (Psarev 2015); BURYAT REP (Dorzhieva 2015; cSha); CN EUR RU (Kozodoi 1982; Gruntal 2009; Semenov 2009; Pirugin 2010; Troshkova and Troshkov 2014; Semionenkov et al. 2015; cKur; FMNH; NHMD; ZIN; NHMD; ZMMU); CRIM REP. (Nordmann 1837; Gusarov 1989; ZIN); CS EUR RU (Boháč 1988; Semenov 2015; Ruchin 2015; cRyv); E CAUC (Khachikov 1998; cRyv); EUR S–TAIGA (Dedyukhin et al. 2005); IRKUTSK PROV (Shavrin et al. 1999; 2001; Shavrin 2000, 2001; cSha; cSme); KALIN PROV (Alekseev 2014); KAREL REP (cRyv); KRSNYRSK (Sahlberg 1880; Rybalov et al. 2000; cRyv; ZIN); KUZN ALTAI (Babenko 1991; Sushchev et al. 2015; cRyv); MDL OB (Babenko 2016; Babenko and Nuzhnykh 2014); MDL URAL (Sahlberg 1880; Heyden 1880; Smetana 1978b; Uhova 2001; Ermakov 2003; Belskaya and Kolesnikova 2011; cRyv); MDL VOLGA (Krasnobaev 1992; Matveev 2011; Goreslavets et al. 2002; Shulaev and Bogdanov

49

2008; Semenov and Egorov 2009a; Goreslavets 2010, 2014, 2016a, b; Semenov et al. 2013, 2015a; cRyv; ZIN); N CAUC (Bolov 1969a, b; Khachikov 1998; Solodovnikov 1998; Iljina and Khachikov 2000; Pushkin and Maksimova 2014; Aiydov 2015; Pushkin and Minav 2015; Pushkin 2015, 2016; cRyv; CSha; ZIN); NE EUR RU (Konakova and Kolesnikova 2011a; 2014; 2017); N YENISS (Smetana 1978b; Rybalov et al. 2000; cRyv); NW EUR RU (Poppius 1908; Kolesnikova and Taskaeva 2003; Kolesnikova 2008; Kolesnikova et al. 2010b; Goncharov and Tiunov 2014; ZIN); S URAL (ZIN); SW SIBER (Sahlberg 1880; Pavlov 2002, 2005; Striganova and Porjadina 2005; Buhkalo et al. 2012); VOLGO–DON (Khachikov 2003; Arzanov et al. 2004); unspecified localities: 'Caucaso' (Hochhuth 1849); 'Kaukasus' (Horion 1965); 'Sib. med.' (Smetana 1976); northern part of European Russia (Silfverberg 1992).

Quedius (s. str.) levicollis Brullé, 1832

Figs 5B, 10A-D

Quedius levicollis is widespread in the West Palearctic, from Europe to the Middle East (Faldermann 1835; Horion 1965; Smetana 1967, 1978a) and North Africa (Fauvel 1902; Gridelli 1924). The species becomes more rare towards the north. In Russia, it is not common and known only from a few regions of its European part. The species is distinctly thermophilous, avoiding montane areas and preferring open landscapes, especially sandy soils. It can be found in various ground debris on shores or even under seaweeds on beaches (Solodovnikov 2012b); it was also recorded from caves in Sardinia (Bordoni 1982).

Russia: MDL–VOLGA (Shulaev and Bogdanov 2008; ZIN); unspecified localities: 'Russlands' (Hochhuth 1862); 'Caucase et Transcaucase' (Fauvel 1874).

Quedius (s. str.) meridiocarpathicus Smetana, 1958

Fig. 10Q-T

The species is mostly known from south-eastern Europe (Smetana 1958, 1962, 1967, 1993; Horion 1965) and Asia Minor (Coiffait 1961, 1978), but its entire distribution is unclear due to confusion with *Quedius molochinus* (see below). *Quedius meridiocarpathicus* prefers various wet ground based debris, mainly in open landscapes.

Russia: CRIM REP (Horion 1965; Gusarov 1989; ZIN); N CAUC (Solodovnikov 1998; Knysh and Solodovnikov 2004; ZIN); VOLGO–DON (Khachikov 1998).

Quedius (s. str.) molochinus (Gravenhorst, 1806)

Figs 5E, 10M-P

This is one of the most common *Quedius* s. str. species broadly distributed in the West Palearctic and introduced to North America (Herman 2001). Southern Palearctic records need revision because of the confusion with *Q. meridiocarpathicus* (see above).

In Russia, it is also widely distributed, reaching Krasnoyarsk and North Yenissei regions in the east. The record from Zabaikalsky Territory (Shavrin 2000) needs confirmation due to its isolation from the reliably known distribution area. It can be found in leaf litter and various wet ground debris; it was also recorded from a *Talpa europaea* nest (Osella and Zanetti 1975), and in association with ants (Goreslavets 2016). Based on the material examined here from the Ural Mountains, the species can be found at rather high elevations, up to 1548 m.

Russia: BURYAT (Shavrin 1998); CN EUR RU (Semenov 2009; Pirugin 2009; Troshkova and Troshkov 2014; Semionenkov et al. 2015; Ruchin 2017; ZIN); EUR S–TAIGA RU (Dedyukhin 2005); IRKUTSK PROV (Shavrin et al. 2001); KA-REL REP (cRyv); KRSNYRSK (Veselova and Ryvkin 1991; cRyv); KUZN ALTAI (Babenko 1991); MDL OB (Smetana 1978b; ZIN); MDL URAL (Uhova 2001; Belskaya and Kolesnikova 2011); MDL VOLGA (Goreslavets et al. 2002; Shulaev and Bogdanov 2008; Semenov et al. 2013; Goreslavets 2016; cRyv; ZIN); MURM PROV (cRyv; ZIN); NE EUR RU (Shilov 1975; Kolesnikova and Taskaeva 2003; Kolesnikova and Konakova 2010; Konakova and Kolesnikova 2011a, 2014, 2017; ZIN); NEN–NVZEM (Konakova and Kolesnikova 2014); N YENISS (cRyv; ZIN); NW EUR RU (Seidlitz 1875; Poppius 1908; Kolesnikova 2008; ZIN); S URAL (Voitenkova 2016; LUOMUS); SW SIBER (Buhkalo et al. 2012); ZABAIK TERR (Shavrin 2000); unspecified localities: northern part of European Russia (Silfverberg 1992).

Quedius (s. str.) subunicolor Korge, 1961

Fig. 11A-D

The species was hitherto known from Northern Europe (Korge 1961; Palm 1962; Coiffait 1978). Records from Czech Republic, Slovakia, southern Poland and Germany (Smetana 1993; Majzlan et al. 1997; Boháč et al. 2006; Wojas 2006) are obviously misidentifications of the very similar *Q. unicolor*. In Russia, it is known only from the Northern European region. *Quedius subunicolor* can be found in moss in wet habitats (Palm, 1963).

Russia: NE EUR RU (Shilov 1975; ZIN); unspecified locality in the northern part of European Russia: Silfverberg (1992).

Quedius (s. str.) sundukovi Smetana, 2003

Figs 5C, 10E-H

Quedius sundukovi is a clearly brachypterous species with a surprisingly wide distribution. In Russia, it is known from an extensive area from the Far East to south-eastern Siberia. A single record exists from the Altai Mountains in Kazakhstan (Salnitska and Solodovnikov 2018b). The species inhabits regular leaf litter of broad leaved, coniferous, or mixed forests, where usually it can be found in talus-associated debris or moss on the ground. Based on the material examined here, it is also recorded from rather high elevations, up to 2000 m.

Russia: AMUR PROV (cRyv; ZIN); BURYAT REP (NHMD; NHMD; ZIN); IRKUTSK PROV (Smetana and Shavrin 2018); LWR AMUR (Smetana 2003: cRyv; ZIN); SAKHALIN (CNC); ZABAIK TERR (Smetana and Shavrin 2018).

Quedius (s. str.) vicinus Ménétriés, 1832

Fig. 10I–L

This species is confined to the southern regions of the West Palearctic from the Middle East (Ghahari et al. 2009; Assing and Feldmann 2012) through Transcaucasia (Ménétriés 1832; Faldermann 1835) to Middle Asia (Coiffait 1978; Boháč 1988; Salnitska and Solodovnikov 2018b). In Russia, it is known only from a literature record from Dagestan Republic. Nothing is known about its bionomics except that it can be found at rather high elevations, up 1500 m (Korge 1971), and in caves (Coiffait 1954, 1955).

Russia: E CAUC (Khachikov 2002).

Subgenus Microsaurus Dejean, 1833

Quedius (Microsaurus) abdominalis Eppelsheim, 1878 Fig. 12U–W

This species is known only from the burrows of *Prometheomys schaposchnikovi* Satunin, 1901, an endemic rodent of the Caucasus (Solodovnikov 2002b), from Western and the south of Central Caucasus regions. It was found in all compartments of the burrow and in the soil around the burrows, at high elevations up to 2400 m (Coiffait 1978; Solodovnikov 1998; 2002b). In Russia, it is known only from Bambak Mountain and Aibga mountain range in the Northern Caucasus region. Its sibling species, *Q. mirus*, is currently known from the burrows of *P. schaposchnikovi* in Georgia and can be distinguished by the structure of the aedeagus (Solodovnikov 2002b).

Russia: N CAUC (Solodovnikov 1998, 2002b); unspecified localities: 'Caucasus' (Eppelsheim 1878b).

*Quedius (Microsaurus) amplissimus Bernhauer, 1912

This species has not been studied since its original description, which was based on the single female from Crimea "der Umgebung von Sebastopol" (Bernhauer 1912). The author indicated that the species was similar to *Q. brevicornis.* Gridelli (1924) placed this species near *Q. fulgidus* and basically repeated the notes from original description. Jarrige (1971) recorded *Q. amplissimus* from Iran based on the single female without

any comments in support of his identification. From the high quality photos of the female holotype available from the Field Museum online beetle type database (FMNH, 2018), one can see that *Q. amplissimus* may be conspecific with *Q. brevicornis*.

Quedius (Microsaurus) amurensis Smetana, 2018

Fig. 11U, V

Quedius amurensis was recently described from Amur Province (Smetana and Shavrin 2018). The type material was found in leaf litter and mosses at a swampy site and in mixed forest (Smetana and Shavrin 2018).

Russia: AMUR PROV (Smetana and Shavrin 2018).

Quedius (Microsaurus) brevicornis (Thomson, 1860)

Fig. 13J-L

Quedius brevicornis is distributed through the whole territory of Central and Northern Europe where it is especially abundant in the north (Solodovnikov 2012b). In Russia, it is also known only from the European part. It usually inhabits debris of decaying wood and old hollow trees (Legner and Moore 1977; Smetana 1958). It was also recorded from mole nests (Nowosad 1990).

Russia: CN EUR RU (Nikitsky and Schigel 2004; Semionenkov et al. 2015; cRyv); CS EUR RU (Horion 1965); N CAUC (Jablokov–Khnzorian 1975); unspecified localities: 'Russie' (Fauvel 1874); northern part of European Russia (Silfverberg 1992).

Quedius (Microsaurus) brevis Erichson, 1840

Figs 6A, 12O–Q

The species is widely distributed in the Palearctic from Europe (Solodovnikov 2012b) to the Russian Far East. In Russia, it is known from sparse records through its whole territory. *Quedius brevis* is a myrmecophilous species confined to the nests of ants mostly of the genus *Formica* (Grimm 1845; Janák & Vysoky' 1992) or sometimes *Lasius* (Smetana 1958).

Russia: CN EUR RU (Semenov 2009; Semionenkov et al. 2015; NHMD; ZIN); EUR S–TAIGA RU (Dedykhin et al. 2005; ZIN); IRKUTSK PROV (cSha, ZIN); LWR AMUR (cRyv); MDL VOLGA (Goreslavets et al. 2002; Shulaev and Bogdanov 2008; Goreslavets 2010, 2016, 2016b; Semenov et al. 2015); NW EUR RU (Seidlitz 1875; Poppius 1908; Savelyeva and Dolgin 2009; ZIN); S YAKUT (cRyv); VOLGO– DON (ZIN); unspecified localities: 'Russlands' in Hochhuth (1862); northern part of European Russia (Silfverberg 1992).

Quedius (Microsaurus) citelli Kirschenblat, 1933 Fig. 12R–T

The species was hitherto known only from the type locality Adun–Tshelon Mountain Ridge in Zabaikalsky Territory (Kirshenblat 1933). It was collected in the burrow of the ground squirrel *Spermophilus dauricus* Brandt, 1843. Boháč (1988) illustrated an aedeagus of the specimen that he claimed to be the type of *Q. citelli*. Kirschenblatt (1933) did not specify the number of the type specimens and from his description it is only clear that he had more than one specimen. We were able to find one male and two female specimens with the labels "Adun–Tshelon plemchoz. Zabaik. Bytshkov VIII.929/ burrow of ground squirrel/ *Quedius citelli* sp. nov. Kirschenblatt det" which are undoubtedly syntypes of *Q. citelli*. However, the male syntype was intact (not dissected by Boháč) and our examination of its aedeagus showed that its structure (Fig. 12R–T) is completely different from the description and illustration provided by Boháč (1988). Potentially, Boháč (1988) had dissected another syntype specimen which we did not find and in this case, two species would be hiding under *Q. citelli*. Alternatively, he has illustrated the aedeagus of another species based on some other material.

Lectotype designation: to avoid confusion and fix the identity of *Q. citelli*, here we designate one male syntype as a lectotype rendering two mentioned female paralectotypes.

Russia: ZABAIK TERR (Kirschenblat 1933).

Quedius (Microsaurus) conviva Smetana, 2018 in Smetana and Shavrin (2018) Fig. 12M, N

The species is currently known from the type locality in East Siberia: Irkutsk Area, Angarsk. The type specimens were collected from the burrows of *Urocitellus undulatus* (Pallas 1778) at the edge of a *Pinus sylvestris* forest, with grasses (*Calamagrostis* spp.) on sandy soil with alluvium (Smetana and Shavrin 2018).

Russia: IRKUTSK PROV (Smetana and Shavrin 2018).

Quedius (Microsaurus) cruentus (Olivier, 1795)

Fig. 14A-C

Philonthus putridarius Gistel, 1857: 19; Schillhammer 2009: 115 (synonymy).

Quedius cruentus is a common and widely distributed West Palearctic species (Solodovnikov 2012b) that was introduced to the Oriental Region (Kraatz 1859; Fauvel 1874; Cameron 1932; Coiffait 1978) and North America (Gusarov 2001). In Russia, it is widely distributed in its European part. It is a rather polytopic and widespread species, which can be found in various ground based debris, usually associated with decaying wood (Solodovnikov 2012b). It was also recorded from a cave (Jeannel and Jarrige 1949) and on fungi (Voitenkova 2016).

Russia: CN EUR RU (Nikitsky and Schigel 2004; Semionenkov, et al. 2015; Voitenkova 2016); CRIM REP (Gusarov 1989; ZIN); CS EUR RU (Semenov 2015; Ruchin 2017; ZMMU; ZIN); EUR S-TAIGA RU (Dedykhin et al. 2005); KAREL REP (Horion 1965); MDL VOLGA (Semenov et al. 2015); N CAUC (Khachikov 1998; ZMMU; ZIN); NW EUR RU (Seidlitz 1875; ZIN); VOLGO–DON (Khachikov 1998; Arzanov et al. 2004); unspecified localities: 'Russie; le Caucase' (Fauvel 1874); 'Caucasus' (Ganglbauer 1895); northern part of European Russia (Silfverberg 1992).

Quedius (Microsaurus) edmundi Coiffait, 1969

Fig. 13G-I

Quedius edmundi is endemic to the North-Western Caucasus and was described (Reitter 1909) and further recorded (Coiffait 1967, 1978) from Georgia. In Russia, this species is known from the Western and Northern Caucasus only. Its bionomics are barely known, but based on a few records (Solodovnikov 1998; NHMD) it can be found in leaf litter.

Russia: N CAUC (Solodovnikov 1998; cSme; NHMD).

Quedius (Microsaurus) fasciculatus Eppelsheim, 1886

Figs 6B, 12X-Z

The species is currently known from Russia only, from the Far East and East Siberia. Based on the material examined here, it can be found in various decaying wood. Also it was recorded from a nest of the Siberian chipmunk *Eutamias sibiricus asiaticus* (Gmelin 1788) (ZIN).

Russia: AMUR PROV (cKur; ZIN); BURYAT REP (Smetana 1978b; Shavrin 2000); IRKUTSK PROV (Roubal 1914; Shavrin 2001); LWR AMUR (Eppelsheim 1886; ZMMU); PRIM TERR (CNC; ZMMU); S KURIL (NHMD); S YAKUT (Smetana 1978b); ZABAIK TERR (Shavrin 2000; cSha).

Quedius (Microsaurus) fulgidus (Fabricius, 1793)

Fig. 14G–I

Quedius fulgidus is widely distributed in the West Palearctic and it is one of several cosmopolitan *Quedius* introduced to North and South America, Oriental region, Australia and New Zealand (Herman 2001). In Russia, however, its wide range stretches only through its European part to East Siberia. *Quedius fulgidus* is not recorded from

the Russian Far East. Its microhabitats vary from leaf litter and similar ground based debris to decaying wood. It can also be found in caves (Jeannel and Jarrige 1949; Bordoni 1982), ant nests (Shulaev and Bogdanov 2008), and is overall common in synanthropic habitats (Solodovnikov 2012b).

Russia: CN EUR RU (Semionenkov et al. 2005; ZIN); CRIM REP (Gusarov 1989; Turbanov et al. 2016; ZIN); CS EUR RU (ZIN); EUR S–TAIGA RU (Dedykhin et al. 2005; ZIN); IRKUTSK PROV (ZIN); KAREL REP (Horion 1965); KUZN ALTAI (Heyden 1880; Babenko 1991); LWR VOLGA (Khachikov 1998; Grebennikov 2001); MDL OB (Heyden 1880); MDL VOLGA (Gridelli 1929; Shulaev and Bogdanov 2008; Semenov et al. 2015; Goreslavets 2016b); NW EUR RU (Seidlitz 1875); S URAL (Gridelli 1924); VOLGO–DON (Khachikov 1998); ZABAIK TERR (Horion 1965); unspecified localities: 'Rosia merid. et orientalis' (Hochhuth 1862); northern part of European Russia (Silfverberg 1992).

Quedius (Microsaurus) infuscatus Erichson, 1840

Fig. 110-Q

Quedius infuscatus is widely distributed throughout Europe (Herman 2001; Gamarra et al. 2011; Assing 2016), where it is more common in its central part (Solodovnikov 2012b). Records from Middle Asia (Kascheev 1984, 1985) were considered ambiguous in the revision by Salnitska and Solodovnikov (2018b). In Russia, it is known from the southern regions of its European part. The species inhabits old trees and decaying wood debris (Roubal 1941; Smetana 1993).

Russia: CRIM REP (Gusarov 1989); MDL VOLGA (Shulaev and Bogdanov 2008; cRyv); N CAUC (Roubal 1911); unspecified locality: 'Kaukasus' (Horion 1965).

Notes: *Quedius kvashei* described by Khachikov (2005) is identical with *Q. infuscatus*. It will be synonymized with the latter in our separate paper on the entire species group, currently in preparation.

Quedius (Microsaurus) invreae Gridelli, 1924

Figs 6D, 14M–O

Based on Assing (2019), distribution of this species needs clarification because of the earlier confusion with *Q. puncticollis*. It is reliably known from southern Europe and Transcaucasia and presumably it is a widespread species in the south-westrn Palaearctic where it was erroneously recorded as *Q. puncticollis*. In Russia, it is also known from the southern regions of its European part. Its bionomics is poorly known, but apparently (Assing 2019) it is not a nidicolous species, unlike *Q. puncticollis*. Based on a few records from Russia provided here, it can be found in leaf litter.

Russia: MDL VOLGA (Goreslavets et al. 2002; Goreslavets 2010; ZIN); VOL-GO–DON (Khachikov 1998); N CAUC (cRyv; ZIN).

***Quedius (Microsaurus) koltzei Eppelsheim, 188**7 Fig. 13A–C

This species was described from Khabarovsk in the Russian Far East (Eppelsheim 1887). Recently, it was also recorded from Kazakhstan (Coiffait 1978) and China (Smetana 2015). Currently, the distribution and identity of this species remain ambiguous pending more material for study (Salnitska and Solodovnikov 2018b).

Russia: LWR AMUR (Eppelsheim 1887).

*Quedius (Microsaurus) kvashei Khachikov, 2005

Quedius kvashei was described based on a single male specimen from Rostov Province (Khachikov 2005). The author indicated that the species is very similar to *Q. infuscatus*, from which it can be distinguished by unicolorous coloration of elytra and the structure of aedeagus. We have examined the holotype of *Q. kvashei* and it is clear that the species is identical with *Q. infuscatus*. We will formally introduce this synonymy in a separate paper treating the entire *Q. infuscatus* group of species, which is currently in preparation.

Russia: VOLGO–DON (Khachikov 2005).

Quedius (Microsaurus) longicornis Kraatz, 1857

Fig. 12A-C

The species is widely distributed in Europe, but not common (Solodovnikov 2012b). In Russia, it is known mainly from its European part with the easternmost record from the South-West Siberian region. Records from the Caucasus are ambiguous and need confirmation. Usually it can be found in forests: in leaf litter, decaying wood. Also, it was found in caves (Jeannel and Jarrige 1949) and in mole (Potockaja 1967; Osella and Zanetti 1975; Nowosad 1990) and other small mammals (Solodovnikov 2012b) nests.

Russia: CN EUR RU (Semionenkov et al. 2015; ZMMU); EUR S–TAIGA RU (Dedykhin et al. 2005); MDL URAL (Belskaya and Kolesnikova 2011); MDL VOLGA (Shulaev and Bogdanov 2008; Matveev 2011; Semenov et al. 2013); N CAUC (Khachikov 1998; Solodovnikov 1998; ZIN); NW EUR RU (cRyv); SW SIBER (Buhkalo et al. 2012; ZMMU); unspecified localities: 'Kaukasus' (Horion 1965); northern part of European Russia (Silfverberg 1992).

Quedius (Microsaurus) lundbergi Palm, 1973 Fig. 11R–T

The species was hitherto known from the original description based on material from Sweden (Palm 1973). Here we report the first record of this species from Russia, where it was collected in the village Cherbi (Tuva Republic) at an elevation of ~800 m. Presumably it is a widespread boreal species.

Russia: TUVA REP (ZIN).

Quedius (Microsaurus) maurus (Sahlberg, 1830)

Fig. 13P-R

The species is known mostly from central and northern Europe, and from the mountain areas of southern Europe; it is absent in the Mediterranean region, but recorded from Turkey (Korge 1964) and the Caucasus (Coiffait 1978; Solodovnikov 2012b). In Russia, it is distributed in its European part, east to Middle Volga region. *Quediuss maurus* can be found from the lowlands to the subalpine zone of mountains, mainly in forested landscapes. It inhabits various ground based debris, but is also recorded from decaying wood (Semenov 2010; Semenov et al. 2015) and mole burrows (Osella and Zanetti 1975; Nowosad 1990).

Russia: CN EUR RU (Semenov 2010; Semionenkov et al. 2015; ZIN, ZMMU); CS EUR RU (Semenov 2015; Ruchin 2017); EUR S–TAIGA RU (Dedykhin et al. 2005); KAREL REP (Horion 1965); MDL VOLGA (Semenov et al. 2015); N CAUC (Roubal 1911; Horion 1965; ZIN); NW EUR RU (Seidlitz 1875; Horion 1965; Zagidullina et al. 2010; ZIN); unspecified localities: 'Russie septentrionale' (Fauvel 1874); 'Caucasus' (Ganglbauer 1895); northern part of European Russia (Silfverberg 1992).

Quedius (Microsaurus) mesomelinus (Marsham, 1802)

Figs 6C, 13M-O

Quedius mesomelinus is a widely distributed transpalearctic species, which has been introduced to Greenland, North and South America and to the Australian region. It is considered boreo-montane and is confined to the northern part of the Palearctic and to the mountains in the south (Herman 2001; Solodovnikov 2012b). In Russia, it is distributed from the European part to the Far East but not recorded from the southern regions. *Quedius mesomelinus* can be found in forested and open landscapes, in various ground debris, sometimes in caves (Bordoni and Oromi 1998; Outerelo et al. 1998), in mammal nests or burrows (Nowosad 1990), in ant nests (Goreslavets 2016), on fungi (Voitenkova 2016; cRyv) and in basements or other shady human constructions (Ryabukhin 1999; Solodovnikov 2012b).

Russia: CN EUR RU (Kochetova et al. 2011; Troshkov and Nikitsky 2015; Semenov 2015; Semionenkov et al. 2015; Voitenkova 2016; Ruchin 2017; cKur; ZIN; ZMMU); EUR S–TAIGA RU (Dedykhin et al. 2015); IRKUTSK PROV (Shavrin 2001); KALIN PROV (Alekseev 2014; ZIN); KAMCHATKA (Ryabukhin 1999; 2008, 2010; Lobkova and Semenov 2014, 2017); KAREL REP (Sahlberg 1876); MAGADAN PROV (Ryabukhin 1999); MDL URAL (ZIN); MDL VOLGA (Goreslavets et al. 2002; Goreslavets 2010, 2014, 2016; Shulaev and Bogdanov 2008; cRyv); NE EUR RUS (Shilov 1975; ZIN); N CAUC (Roubal 1911); NW EUR RU (cRyv; ZIN); NW YAKUT (ZIN); PRIM TERR (Horion 1965); S KURIL (Shibata et al. 2006); VOLGO–DON (Khachikov 1998); ZABAIK TERR (Horion 1965); unspecified localities: 'northern, north-western and central regions of the European part of USSR' (Potockaja 1967); northern part of European Russia (Silfverberg 1992).

Quedius (Microsaurus) microps Gravenhorst, 1847

Fig. 11L-N

The species is widely distributed in West Palaearctic. In Europe, it occurs everywhere except the Iberian Peninsula; it is absent in North Africa. In Russia, *Q. microps* is known from a few regions in the European part and from South-West Siberia region. It is usually found in mammal nests (Nowosad 1990; Solodovnikov 2012b), but also recorded from [probably old] dung (Voitenkova 2016).

Russia: CN EUR RU (Dorofeev 2013; Semionenkov et al. 2015); EUR S–TAIGA RU (Dedykhin et al. 2005); KUZN ALTAI (Zinchenko 2003); N CAUC (Khachikov 1998); SW SIBER (Voitenkova 2003); unspecified locality: 'northern part of European Russia' (Silfverberg 1992).

Notes: Veselova and Ryvkin (1991) recorded *Q*. sp. nov. pr. *microps* from Krasnoyarsk region of Russia, but examination of that material is needed to clarify the identity of that species.

[Quedius (Microsaurus) nigrocaeruleus Fauvel, 1876]

Fig. 14J-L

This nidicolous species, confined to mole nests, is distributed in Europe, except its northern part, and in North Africa. It is more common in the western part of its range (Solodovnikov 2012b). There is only one dubious record from European Russia for *Q. nigrocaeruleus* (Potockaja 1976), but unfortunately without any locality data.

Russia: 'European Russia' (Potockaja 1976).

Quedius (Microsaurus) ochripennis (Ménétriés, 1832) Fig. 14D–F

The species is widely distributed in the West Palearctic, including the Mediterranean and North Africa (Solodovnikov 2012b), and is also recorded from the Oriental region (Cameron 1932). In Russia, it is known only from its European part, and from South-West Siberia based on the easternmost record in Pavlov (2005). *Quedius ochripennis* is a polytopic species occurring in various ground-based debris and is often associated with decaying wood and the nests of mammals, wasps and ants (Potockaja 1967; Solodovnikov 2012b).

Russia: CRIM REP (Gusarov 1989; ZIN); CS EUR RU (ZIN); MDL URAL (ZIN); N CAUC (Bolov 1969a, b; Khachikov 1998; Solodovnikov 1998; Knysh and Solodovnikov 2004); NE EUR RU (Shilov 1975); SW SIBER (Pavlov 2005); unspecified localities: 'Russie, Caucase' (Fauvel 1874); 'Kaukasus' (Horion 1965); 'central, southwest and southern regions' (Potockaja 1967).

Quedius (Microsaurus) puncticollis (Thomson, 1867)

Fig. 14P

Quedius rubripennis Bernhauer, 1901: 652; Solodovnikov 2002a: 141 (synonymy).

Based on Assing (2019), distribution of this species needs clarification because of the earlier confusion with *Q. invreae*. It is reliably known from the northern part of Central Europe and presumably it is less widespread species than *Q. puncticollis*. It is a nidicolous species that prefers mammal nests (Osella and Zanetti 1975; Nowosad 1990; Semenov et al. 2015; Assing 2019). The Russian records of this species where it was reported throughout its European part, West Siberia and from Kuznetsky Altai, need revision.

Russia: CN EUR RU (cRyv); EUR S–TAIGA RU (Dedykhin et al. 2005); KUZN ALTAI (Zinchenko 2003); MDL VOLGA (Semenov et al. 2015); N CAUC (Bolov 1969 a, b; Solodovnikov 2002a); NE EUR RU (Mannerheim 1830, 1831); SW SI-BER (Buhkalo et al. 2012); VOLGO–DON (Grebennikov 2001; Khachikov 2012; Sazhnev and Halilov 2015; Arzanov 2016); unspecified locality in northern part of European Russia (Silfverberg 1992).

Quedius (Microsaurus) repentinus Salnitska & Solodovnikov, 2018 Fig. 12G–I

This hypogean species is known only from the type locality in Altai Republic: Turochansky Distr., Mountain Evrechala (south-eastern Altai). The type specimens were collected at elevations of 1850–2050 m in an old talus formation covered by fine detrital rock with lichens (Salnitska and Solodovnikov 2018a).

Russia: ALTAI REP (Salnitska and Solodovnikov 2018a).

Quedius (Microsaurus) roma Solodovnikov & Hansen, 2016 Fig. 12D–F

Quedius roma is a recently described hypogean species from Mt. Ko in Central Sikhote-Alin and hitherto known only from the original description. The type material was collected from humus between small rocks of the upper levels of the talus at lower elevations ca. 750 m (Solodovnikov and Hansen 2016).

Russia: LWR AMUR (Solodovnikov and Hansen 2016).

Quedius (Microsaurus) scitus (Gravenhorst, 1806)

Fig. 13D-F

Bolitobius punctulatus Heer, 1839: 298; Schülke 2004: 933 (synonymy).

The species is distributed throughout Europe but is quite rare; it is not recorded from North Africa (Solodovnikov 2012b). In Russia, it is known from its European part, but also recorded from Irkutsk Province. Usually, it can be found in decaying wood debris from holes of old trees (Legner and Moore 1977; Owen 1999, 2000; Semenov 2009), often in association with ants.

Russia: CN EUR RU (Semenov 2009; Semionenkov et al. 2015; ZIN); CS EUR RU (Semenov 2015; Ruchin 2017 given by Semenov 2015); EUR S–TAIGA RU (Dedykhin et al. 2005); IRKUTSK PROV. (Shavrin et al. 1999); MDL VOLGA (Semenov et al. 2015a; Semenov 2016); N CAUC (ZIN); NW EUR RU (ZIN); unspecified localities and dubious records: 'Russia' (Nordmann 1837); 'Kaukasus' (Horion 1965); 'north west and south west [Russia]' (Potockaja 1967); northern part of European Russia (Silfverberg 1992).

Quedius (Microsaurus) sofiri Khachikov, 2005

Fig. 11W-Y

Khachikov (2005) described *Q. sofiri* based on a single female specimen from Rostov Province. He compared *Q. sofiri* with *Q. infuscatus*, from which it can be distinguished by unicolorous coloration and punctation of elytra. Also he mentioned that *Q. sofiri* differs from *Q. kvashei* (described in the same paper, here placed in synonymy with *Q. infuscatus*) by the wider (1.5–2 times as wide as long) penultimate antennal segments and sparser punctation of scutellum (only 2–3 punctures) and elytra. We examined the holotype of *Q. sofiri* and verified that the diagnostic characters indicated by Khachikov (2005) for *Q. sofiri* are accurate. Also we were able to examine one male specimen from Northern Turkey which is identical in external morphology to the holotype of *Q. sofiri*. A full redescription of *Q. sofiri* will be provided in our separate paper, which is in preparation. Here we provide the first illustrations of the aedeagus for this species based on the specimen from Turkey (Fig. 11W–Y).

Russia: VOLGO-DON (Khachikov 2005).

Quedius (Microsaurus) tenellus (Gravenhorst, 1806)

Figs 5F, 12J-L

This is a widespread and rather common transpalearctic species (Solodovnikov 2012b; Lobkova and Semenov 2014). It is recorded throughout Russia, from its European part to Magadan region. Usually it is confined to forests, especially coniferous, where it can be found in leaf litter, moss or in old mouse nests (Solodovnikov 2012b).

Russia: ALTAI REP (ZIN); AMUR PROV (cKur); BURYAT REP (Smetana 1995; cSch); CN EUR RU (ZIN); IRKUTSK PROV (Heyden 1896; Gridelli 1924; Shavrin and Anischenko 1998; Shavrin et al. 1999; cSha); KAMCHATKA (Smetana 1978b; Ryabukhin 1999, 2008; Lobkova and Semenov 2014; cRyv); KAREL REP (Horion 1965); KUZN ALTAI (Babenko 1991); LWR AMUR (cRyv); MAGADAN PROV (LUOMUS); MDL URAL (Horion 1965; Ermakov 2003); N CAUC (ZIN); NW EUR RU (Horion 1965); PRIM TERR (Coiffait 1974,); TUVA REP (cRyv); unspecified localities: 'et bords du lac Baical' (Fauvel 1874); 'Sibirien' (Ganglbauer 1895); 'Kaukasus' (Horion 1965); 'de la Russie et la Siberie' (Coiffait 1978); northern part of European Russia (Silfverberg 1992).

*Quedius (Microsaurus) tetrapunctatus Coiffait, 1977

Fig. 13S-U

This species was described and hitherto known from Armenia (Jablokov-Khnzoria 1961; Coiffait 1969, 1977). There is only one dubious record from Russia. This species needs a revision.

Russia: VOLGO–DON (Khachikov 1998).

Quedius (Microsaurus) truncicola Fairmaire & Laboulbène, 1856

Fig. 11I–K

This species is widely distributed in Europe, especially Central Europe, but not common and the records are very scattered (Solodovnikov 2012b). In Russia, it is known only based on the literature record from the lowlands of the Middle Volga region (Goreslavets et al. 2002). The species usually can be found in debris and holes of old trees; its detailed biology is described in Sörensson (1996).

Russia: MDL VOLGA (Goreslavets et al. 2002); unspecified locality: 'Nordrussl., Südrussland' (Horion 1965).

Quedius (Microsaurus) vexans Eppelsheim, 1881 Fig. 13V–X

The species is quite rare and occurs mainly in Central Europe. In Russia, it is also known mainly from its European part, but also recorded from Krasnoyarsk region in Khakassia Republic (Janovsky et al. 1998). *Quedius vexans* prefers the nests of small mammals (Smetana 1957; Potockaja 1967; Nowosad 1990).

Russia: CN EUR RU (Semionenkov et al. 2015); CRIM REP (Gusarov 1989; ZIN); EUR S–TAIGA RU (Dedykhin et al. 2005); KRSNYRSK (Janovsky et al. 1998); unspecified locality: 'central regions [of European Russia]' (Potockaja 1967).

Quedius (Microsaurus) xanthopus Erichson, 1839

Fig. 13Y-AA

The species is widespread in the Palearctic, but in East Siberia and Russian Far East it is known only from old literature records, which need verification. *Quedius xanthopus* usually can be found in decaying wood or under bark (Legner and Moore 1977; Semenov 2009; Semenov et al. 2015), often on fungi (Hågvar 1999; Vinogradova et al. 2010).

Russia: CN EUR RU (Semenov 2009; Kochetova et al. 2011; ZMMU; ZIN); CS EUR RU (Horion 1965; Semenov 2014; Ruchin 2015); EUR S–TAIGA RU (Dedykhin et al. 2015); KAREL REP (cRyv); MDL URAL (Horion 1965; ZIN); MDL VOLGA (Shulaev 2008; Vinogradova 2010; Goreslavets 2010; Semenov et al. 2009a, 2015; Semenov 2016, 2017; ZIN); NW EUR RU (Seidlitz 1875; Zagidullina 2010; ZIN); PRIM TERR (Horion 1965); ZABAIK TERR (Horion 1965); unspecified locality: 'Russie et sur les bords du Baikal' (Fauvel 1874); 'widespread' (Potockaja 1976); northern part of European Russia (Silfverberg 1992).

Subgenus Raphirus Stephens, 1829

Quedius (Raphirus) aedilis Smetana, 2018 in Smetana and Shavrin (2018) Fig. 16I–J

This species was recently described from Sikhote–Alin Nature Reserve (Smetana and Shavrin 2018) and here we have seen additional specimens from Primorsky Territory. Bionomics is unclear, because all material was collected using pan or pitfall traps. The specimens we were able to study were collected at a rather high elevation of 1300–1500 m in pine leaf litter.

Russia: PRIM TERR: (Smetana and Shavrin 2018; CNC).

*Quedius (Raphirus) angaricus Coiffait, 1975

Coiffait (1975) described *Quedius angaricus* from 'Listvianka, région sud-ouest du Lac Baïkal' in Irkutsk province based on female specimens. He mentioned that the species is close to *Q. umbrinus*, but can be distinguished from the latter by the very short (as wide as long) and densely punctate elytra. Since we examined neither the type, nor we found any additional material of this species, its identity remains unclear.

Russia: IRKUTSK PROV (Coiffait 1975).

Quedius (Raphirus) boopoides Munster, 1923 Fig. 15V–X

This species is considered as wide-spread in Europe, but its real distribution is unclear due to confusion with *Q. boops* (Solodovnikov 2012b). In Russia, it is more common in its northern and central European parts, absent in the south, and becomes more rare eastwards with the easternmost records from Irkutsk and Zabaikalsky regions. *Quedius boopoides* can be found in wet ground-based debris and especially in moss in the forests (Solodovnikov 2012b). Further comments on the identity and composition of the *Q. boops*-group of species are provided in the introductory Taxonomy section.

Russia: CN EUR RU (Semenov 2009; Semionenkov et al. 2015); IRKUTSK PROV (cSha); KRSNYRSK (cRyv); MDL OB (Babenko 2016; cRyv); MDL URAL (Uhova 2001); MDL VOLGA (Shulaev and Bogdanov 2008); MURM PROV (cRyv; ZIN); N CAUC (ZIN); NE EUR RU (Shilov 1975; Konakova and Kolesnikova 2011); NW EUR RU (ZIN); SW SIBER (Buhkalo et al. 2012); ZABAIK TERR (cSha); unspecified localities: 'NordRußland' (Horion 1965); northern part of European Russia (Silfverberg 1992).

Quedius (Raphirus) boops (Gravenhorst, 1802)

Fig. 15S-U

Philonthus boops tauricus Nordmann, 1837: 78; Quedius crius Tottenham, 1948: 258; Quedius boops islandicus Fagel, 1960: 113; Assing 2017: 1036 (synonymy).

Quedius boops is a transpalearctic species distributed from Europe to the Russian Far East (Herman 2001; Solodovnikov 2012b). In Russia, it occurs everywhere, but is more common in its European part and becomes more rare towards the east, where its easternmost record is known from Lower Amur region. The species inhabits various wet ground based debris such as leaf litter, moss, hay, plant residues in forested and open landscapes (Solodovnikov 2012b; material examined here). Further comments

on the identity and composition of the *Q. boops*-group of species are provided in the introductory Taxonomy section.

Russia: BURYAT REP (cRyv); CN EUR RU (Pirugin 2010; Semionenkov et al. 2015; ZIN); CRIM REP (Nordmann 1837; Gusarov 1989; ZIN); EUR S–TAIGA RUS (Dedykhin et al. 2005); IRKUTSK PROV (Poppius 1909; Shavrin 2001; cSha); KRSNYRSK (Veselova and Ryvkin 1991; ZIN); KUZN ALTAI (Babenko 1991; Sushchev et al. 2015); LWR AMUR (cRyv); MDL OB (Babenko and Nuzhnykh 2014; cRyv); MURM PROV (cRyv; ZIN); N CAUC (Khachikov 1998; Solodovnikov 1998; Knysh and Solodovnikov 2004; ZIN); N YENISS (Sahlberg 1880; Poppius 1909; cRyv); NE EUR RU (Shilov 1975); NW EUR RU (cRyv; ZIN); NW YAKUT (Poppius 1909); SW SIBER (Striganova and Porjadina 2005); ZABAIK TERR (cRyv); unspecified localities: 'Sibirien' (Horion 1965); northern part of European Russia (Silfverberg 1992).

Notes: *Quedius acuminatus* was described from the unspecified locality 'Kaukasus' (Hochhuth 1849). Later the species was recorded from the Central and South Europe, Turkey, Armenia and Lebanon (Fauvel 1874; Horion 1965; Coiffait 1967, 1978 etc.), but never from Russia. In our revision of the Middle Asian *Quedius* (Salnitska and Solodovnikov 2018b) records of *Q. acuminatus* from that region were recognized as doubtful. *Quedius acuminatus* undoubtedly belongs to the *Q. boops* group, but as indicated in the discussion about that group in the introductory Taxonomy section here, the borders between species there need clarification. Presumably, *Q. acuminatus* is a synonym of one of the currently recognized species in that group. Its type material, therefore, must be considered in a comprehensive revision of *Q. boops* and alike.

[*Quedius (Raphirus) brachypterus* Coiffait, 1967] Fig. 18G–I

This brachypterous species is currently known only from the holotype from the Caucasus (Coiffait 1967), for which there is no clear locality or bionomic data. It may well be that it does not occur in Russia. Details about the type specimen, redescription, and comparison of the species can be found in Solodovnikov (2004).

Unspecified locality: 'Kaukas' (Coiffait 1967).

Quedius (Raphirus) centrasiaticus Coiffait, 1969

Fig. 15D-F

This species is known only from the type locality in Altai at Teletskoe Lake (Coiffait 1969, 1978) and our first new provincial record from the Nizhneudinsky District of Irkutsk Province. Bionomics unknown.

Russia: ALTAI REP (Coiffait 1969); IRKUTSK PROV (cSha; cRyv).

[*Quedius (Raphirus) cincticollis* Kraatz, 1857] Fig. 16Q–S

This montane species is known from the European mountains such as eastern Alps, Carpathians, and north-western Balkans (Solodovnikov 2012b). Russian records from Kuznetksy Altai and North Eastern European regions are questionable. The species can be found in leaf litter and other kinds of ground debris of montane forests, usually around the timber line (Solodovnikov 2012b).

Russia: KUZN ALTAI (Babenko 1991); NE EUR RU (Shilov 1975).

Quedius (Raphirus) fellmani (Zetterstedt, 1838)

Figs 6E, 15M-O

Quedius fellmani is a widely distributed species confined to the arctoboreal circle of the Holarctic region: Noth America, Europe, and Asia (Herman 2001; Ryabukhin 2008, 2010). In Russia, the species is rather widespread and also more common in the northern regions (Ryabukhin 1999, 2008, 2010; material examined here). It inhabits forest and scrubs leaf litter, and occurs in moss and lichen cover of lowland tundra; also it can be found under stones, in rotten plants and other ground based wet debris in meadows (Ryabukhin 1999).

Russia: ALTAI REP (cRyv); CHUKOTKA (Ryabukhin 1999); CN EUR RU (ZMMU); IRKUTSK PROV (Shavrin et al. 1999; cSme; cSha); KAMCHATKA (Smetana 1995, 1978b; Ryabukhin 1999, 2008, 2010; cRyv; ZIN); KRSNYRSK (Veselova and Ryvkin 1991; cRyv); LWR OB (Olshvang 1992; Chernov et al. 2014 (given by Olshvang 1992); Striganova and Porjadina 2005; cRyv); N YENISS (cRyv); NW YAKUT (Smetana 1978b); MAGADAN PROV (Ryabukhin 1999); S YAKUT (Smetana 1978b; ZIN); ZABAIK TERR (cSha); unspecified locality: northern part of European Russia (Silfverberg 1992).

Quedius (Raphirus) fulvicollis (Stephens, 1832)

Fig. 14T–V

This is a widely distributed arctoboreal Holarctic species that occurs in many countries of Europe, in Russia, Canada, and USA (Herman 2001; Ryabukhin 2008, 2010). In Russia, it is a common northern species (Ryabukhin 1999, 2008, 2010) with a biology similar to that of *Q. fellmani*. However, *Q. fulvicollis* usually prefers wetter habitats around bogs and rivers (Ryabukhin 1999; material examined here).

Russia: BURYAT REP (cSha); CHUKOTKA (Ryabukhin 1999); CN EUR RU (Semionenkov et al. 2015); IRKUTSK PROV (Shavrin et al. 1999; cSha; ISEA); KAM-CHATKA (Bernhauer 1926; Smetana 1976; Ryabukhin 1999, 2008, 2010; Lobkova and Semenov 2017 (given by Ryabukhin 1999); cRyv; ZMMU); KRSNYRSK (cRyv);

MAGADAN PROV (Ryabukhin 1999); MDL URAL (Uhova 2001); MDL OB (Smetana 1967); MURM PROV (cRyv); NE EUR RU (Shilov 1975; Smetana 1976; Konakova and Kolesnikova 2017; cSme); N YENISS (Heyden 1880; Poppius 1909); S KURIL (Shibata et al. 2006); SW SIBER (Buhkalo et al. 2012); unspecified localities: 'Ecosse et bords du lac Baikal' (Fauvel 1874); 'Baikal' (Ganglbauer 1895); 'Sibirien' (Horion 1965); 'Ural bor.; Fl. [maybe Finland] Pjosa' (Smetana 1967); northern part of European Russia (Silfverberg 1992).

Quedius (Raphirus) fumatus (Stephens, 1833)

Fig. 14W-Y

The species is distributed in Europe and North Africa, and is most common in the western part of its distribution (Solodovnikov 2012b). In Russia, it is known only from its European part. *Quedius fumatus* can be found in leaf litter or other kinds of ground-based debris in deciduous forests, often in rotten logs or under bark (Legner and Moore 1977; Owen 2000); it has been also recorded from a cave (Outerelo et al. 1998).

Russia: KALIN PROV (Alekseev and Shapoval 2012); N CAUC (cRyv); NE EUR RU (Shilov 1975).

Quedius (Raphirus) gemellus Eppelsheim, 1889

Fig. 17S–U

Quedius ghilarovi Coiffait, 1967: 405; *Quedius paramerus* Coiffait, 1967: 411; Solodovnikov 2004: 225 (synonymy).

The species is endemic to the north-western Caucasus (south-western Russia and western Georgia) (Eppelsheim 1889; Solodovnikov 2004) where it is very common throughout its narrow distribution range. Usually it is found in leaf litter of forests from the foothills up to 1200–1500 m (Solodovnikov 2004; material examined here). Details about the taxonomy of this species can be found in Solodovnikov (2004).

Russia: N CAUC (Eppelsheim 1889; Roubal 1911; Gridelli 1924; Coiffait 1967; Boháč 1986; Solodovnikov 1998, 2004; cKur; cRyv; cSme; LUOMUS; MNHN; ZIN).

[*Quedius (Raphirus) humeralis* Stephens, 1832] Fig. 17M–O

Quedius humeralis is a widespread West Palearctic species known from Europe, North Africa, and the Middle East (Herman 2001). The literature-based record from Mid-

dle Asia (Eppelsheim 1892) was not confirmed in our recent revision (Salnitska and Solodovnikov 2018b). We have not seen any specimens from Russia, which suggests that all literature records below are based on misidentifications. The species is not common and can be found in leaf litter and different types of ground based debris (Solodovnikov 2012b).

Russia (doubtful records): BURYAT REP (Dorzhieva and Khobrakova 2014; Dorzhieva 2015); IRKUTSK PROV (Shavrin et al. 1999); KRSNYRSK (Lopatina 2014); KUZN ALTAI (Babenko 1991); MDL VOLGA (Matveev 2011); N CAUC (Roubal 1911); unspecified locality: 'Central and south-western regions' (Potockaja 1967).

Quedius (Raphirus) humosus Solodovnikov, 2005

Fig. 18M-O

The species was described from Abkhazia (Solodovnikov 2005). Here we record it for the first time from adjacent Krasnodar Territory in Russia. Specimens from the original description were collected by pitfall traps at low elevations in the mountains (Solodovnikov 2005).

Russia: N CAUC (Solodovnikov 2005; ZIN).

Quedius (Raphirus) jenisseensis Sahlberg, 1880

Figs 7C, 8C, 17A-C

Quedius jenisseensis is an arctoboreal Eurasian species that is widely distributed in several northern-European regions of Russia through Sakha Republic and Zabaikalsky territory, to Primorsky Territory in the Far East. The species can be found in forest leaf litter, moss, and different types of ground debris, but usually it prefers moist habitats around rivers and streams (Smetana 1976, 1995; Smetana and Shavrin 2018). In the southern areas of its range it can be found at rather high elevations, up to 2450 m, around alpine meadows (material examined here).

Russia: ALTAI REP (NHMD; cRyv); BURYAT REP (Smetana 1995; cSha); IR-KUTSK PROV (Shavrin et al. 1999; Shavrin et al. 2001; Smetana and Shavrin 2018; ISEA; cRyv); KRSNYRSK (Sahlberg 1880; Veselova and Ryvkin 1991; Rybalov et al. 2000; cRyv); KUZN ALTAI (ZMMU); LWR OB (Striganova and Porjadina 2005); MDL OB (Smetana 1976); N YENISS (Sahlberg 1880; Smetana and Shavrin 2018); NE EUR RU (Kolesnikova 2012; Kolesnikova and Konakova 2010, 2017; NHMD); NE YAKUT (Poppius 1909); NEN–NVZEM (Smetana 1976; Kolesnikova 2015; Smetana and Shavrin 2018); NW YAKUT (Smetana 1976); PRIM TERR (Smetana 1976); S YAKUT (CNC; ISEA); SW SIBER (Buhkalo et al. 2012); TUVA REP (cRyv); ZABAIK TERR (Shavrin 2000; cSha).

Quedius (Raphirus) korgeanus Fagel, 1968

Figs 6F, 16D-F

Quedius svanetianus Coiffait, 1969: 53; Quedius orophilus Drugmand, 1988: 202; Solodovnikov 2004: 234 (synonymy).

Quedius korgeanus is a widely distributed species in the mountains of northern Turkey and Transcaucasia (Solodovnikov 1998, 2004). In Russia, it is known from the north-western Caucasus with the north-easternmost records reaching Karachaevo-Cherkessia. This polytopic montane species can be found at 1400–2500 m, from forests up to alpine meadows. *Quedius korgeanus* occurs in forest leaf litter and other ground-based debris, under stones, in moss around streams and at edges of snowfields, etc. (Solodovnikov 2004).

Russia: N CAUC (Solodovnikov 1998, 2004; ZIN).

[Quedius (Raphirus) lateralis (Gravenhorst, 1802)]

Fig. 18V–X

Quedius lateralis is widely distributed in Europe and Asia Minor (Solodovnikov 2012b). It is very similar to the more south-eastern species *Q. suramensis*, but the south-eastern distributional border for *Q. lateralis* is unclear and thereby it is unknown whether these species could be sympatric. Nevertheless, there are two records of *Q. lateralis* from Russia, but both are questionable. The first, from the western Caucasus (Rouball 1911) could easily be a misidentified *Q. suramensis*, even though the author recorded *Q. suramensis* from the same locality as well. The second record is general from the "Identification key of the rove beetle larvae of the European part of USSR" (Potockaja 1967). We did not find any specimens from Russia in collections, which suggests that this species does not occur here.

Russia (doubtful records): N CAUC (Roubal 1911); unspecified locality: 'Palearctic, decaying plant residues' (Potockaja 1967).

Quedius (Raphirus) lgockii Roubal, 1911

Figs 7F, 18G–I

Quedius lgockii is a rare montane species endemic to the north-western Caucasus and hitherto known from south-western Russia and western Georgia only (Solodovnikov 2004). Usually it can be found under stones at rather high elevations around 1900–2700 m (Roubal 1911; Solodovnikov 2004; Assing 2016).

Russia: N CAUC (Roubal 1911; Boháč 1980; Solodovnikov 1998, 2004; Assing 2016; MNHN; ZIN).

Quedius (Raphirus) limbatus (Heer, 1839) Fig. 17G–I

Quedius limbatus ponticus Korge, 1964: 121; Quedius limbatus erdciyasicus Korge, 1971: 55; Quedius potockajae Coiffait, 1967: 414; Quedius ledouxi Coiffait, 1977: 138; Solodovnikov 2002a: 147 (synonymy). Quedius scheerpeltzianus Fagel, 1968: 195; Assing 2018: 163 (synonymy).

This is one of the most common species within the subgenus *Raphirus* in the West Palearctic, where it is distributed from Europe to Middle Asia (Herman 2001; Solo-dovnikov 2012b; Salnitska and Solodovnikov 2018b). It is also widespread in Russia, recorded from all over its European part to Transbaikalia. *Quedius limbatus* can be found in various ground-based debris from lowland forests up to subalpine meadows and edges of snowfields (Solodovnikov 2012b; material examined here).

Russia: ALTAI REP (cRyv); BURYAT REP (Shavrin 1998; cSha); CN EUR RU (Semenov 2009; Semionenkov et al. 2015; cKur; ZMMU; ZIN); CRIM REP (Koval 1961; Gusarov 1989; Turbanov et al. 2016; ZIN); CS EUR RU (cRyv); E CAUC (Coiffait 1967; Khachikov 1998); EUR S-TAIGA RU (Dedykhin et al. 2015); IR-KUTSK PROV (Heyden 1896; Shavrin 2001; cSha; MNHN); KRSNYRSK (cRyv); LWR VOLGA (Grebennikov 2001); MDL OB (Sahlberg 1880; cRvv; ZIN); MDL URAL (Uhova 2001; cRyv); MDL VOLGA (Solodovnikov et al. 2002; Shulaev 2008; Shulaev and Bogdanov 2008; ZIN); MURM PROV (cRyv); N CAUC (Reitter 1888; Coiffait 1967, 1978; Bolov 1969a, b; Khachikov 1998; Solodovnikov 1998; Iljina and Khachikov 2000; Solodovnikov 2002a; Knysh and Solodovnikov 2004; Aiydov 2014, 2015; Pushkin 2015, 2016; Pushkin and Maksimova 2014; Pushkin and Minaev 2015a; cRyv; ZIN); NE EUR RU (ZIN); NW EUR RU (Seidlitz 1875; ZIN); N YENISS (Sahlberg 1880); S URAL (cRyv); SW SIBER (Sahlberg 1880; Striganova and Porjadina 2005; Buhkalo et al. 2012); VOLGO-DON (Khachikov 1998; Grebennikov 2001; Pushkin 2015, 2016; Arzanov et al. 2016); ZABAIK TERR (Shavrin 2000; cSha); unspecified locality: 'Russie' (Fauvel 1874); 'weit nach dem Kaukasus' (Smetana 1962); 'Kaucasus' (Horion 1965); northern part of European Russia (Silfverberg 1992).

Quedius (Raphirus) lucidulus Erichson, 1839

Figs 7A, 16K–M

The species is widespread and common in Europe and also recorded from Asia Minor (Coiffait 1978; Ghahari et al. 2009; Samin et al. 2011). Records from the Caucasus require confirmation. In Russia it is known only from its European part. Usually *Q. lucidulus* occurs in various ground-based debris from lowlands up to the subalpine zone (Solodovnikov 2012b).

Russia: CN EUR RU (Semenov 2010; Semionenkov et al. 2015); KALIN PROV (Seidlitz 1875); W EUR RU (Horion 1965); unspecified localities: 'weit nach dem Kaukasus' (Smetana 1962); 'Caucase' (Coiffait 1978); northern part of European Russia (Silfverberg 1992).

[*Quedius (Raphirus) maurorufus (Gravenhorst, 1806)*] Fig. 17Y–AA

Quedius richteri Korge, 1966: 60; Solodovnikov 2012a: 36 (synonymy).

The species is common in Europe, where it is more abundant in the central and southern regions (Solodovnikov 2012b). The absence of this common European species in the better sampled European part of Russia make the few literature records from Eest Russia highly ambiguous. *Quedius maurorufus* can be found in forests and open landscapes in various ground based debris.

Russia: IRKUTSK PROV (Shavrin 2001); KUZN ALTAI (Babenko 1991); un-specified locality: "Caucase" (Fauvel 1874).

[*Quedius (Raphirus) nemoralis* Baudi de Selve, 1848] Fig. 17BB–DD

Quedius safaensis Fagel, 1968: 8; *Quedius safaensis ormanus* Fagel, 1971: 129; *Quedius nemoralis erinci* Korge, 1971: 55; Assing 2018: 162 (synonymy).

This is a widespread species in Europe and in Asia Minor (Solodovnikov 2012b). The old record from the Caucasus (Horion 1965) was apparently based on a misidentification. In Russia, it is known only from its northern and central European parts, based on scarce literature records. *Quedius nemoralis* can be found in wet ground-based habitats, often on sandy soils (Solodovnikov 2012b).

Russia: CN EUR RU (Horion 1965; Semionenkov et al. 2015); NW EUR RU (Horion 1965); unspecified localities: 'Kaucasus' (Horion 1965); northern part of European Russia (Silfverberg 1992).

Quedius (Raphirus) nigriceps Kraatz, 1857

Fig. 17D-F

The species is known from Europe where it is more abundant in the west; it is not recorded from North Africa (Solodovnikov 2012b). In Russia, it is known from its

European part and Irkutsk Province based on a few literature records. *Quedius nigriceps* occurs in wet ground-based habitats in forests and is also recorded from mole nests (Nowosad 1990).

Russia: CN EUR RU (Semionenkov et al. 2015); IRKUTSK PROV (Shavrin et al. 1999); MDL VOLGA (Shulaev and Bogdanov 2008).

Quedius (Raphirus) nitipennis (Stephens, 1833)

Fig. 15J-L

Quediuss acuminatus khnzoriani Coiffait, 1967: 423; Solodovnikov 2004: 235 (synonymy).

Quedius nitipennis is a West Palearctic species, known from Europe, North Africa, and Asia Minor (Herman 2001; Solodovnikov 2012b). In Russia, it is not common and known from scattered literature records from its European part including Northern Caucasus. Very old records from Irkutsk province (Fauvel 1874, 1875) are not reliable. *Quedius nitipennis* usually can be found at different elevations from lowlands up to 2700 m, where it inhabits wet ground-based debris around water bodies or edges of snowfields (Solodovnikov 2012b). In the southern edge of its distribution range, the species occurs at high elevations (Horion 1965; Solodovnikov 2004).

Russia: CN EUR RU (Semionenkov et al. 2015); EUR S–TAIGA RUS (Anciferov and Polezhaeva 2014a, b); IRKUTSK PROV (Fauvel 1874, 1875; Shavrin 2001); N CAUC (Bolov 1969a, b; Solodovnikov 1998, 2004; ZIN); NE EUR RUS (Shilov 1975); unspecified locality: 'west and mittelsibirien' (Horion 1965); 'northern part of European Russia' (Silfverberg 1992).

Quedius (Raphirus) obliqueseriatus Eppelsheim, 1889

Figs 8A, 18G-L

This is endemic species to the north-western Caucasus and usually can be found in forest leaf litter from the foothills up to 1950 m (Solodovnikov 2004; material examined here). Records from Turkey and Iran (Korge 1964, 1971) are based on misidentifications.

Russia: N CAUC (Eppelsheim 1889; Roubal 1911; Jablokov–Khnzorian 1975; Boháč 1980; Khachikov 1998; Solodovnikov 1998, 2004; Knysh and Solodovnikov 2004; Assing 2016; cRyv; cSme; CNC; ZMMU; ZIN).

Quedius (Raphirus) omissus Coiffait, 1977

Fig. 15G-I

This montane species is known only from the north-western Caucasus of Russia and from the north-eastern Turkey (Assing 2017). *Quedius omissus* can be found at sub-

alpine and alpine meadows around 1900–2700 m elevation, usually near streams or under stones (Solodovnikov 2002a; Assing 2016).

Russia: N CAUC (Coiffait 1977; Solodovnikov 1998, 2002a; MNHN; ZIN).

Quedius (Raphirus) paraboops Coiffait, 1975

Fig. 15P–R

Quedius paraboops is widely distributed in Siberia from Middle Ob region in the west to Magadan province in the east. We were able to study a female specimen from the *Q. boops*-group collected on Sakhalin Island and, since the very similar species *Q. boops* and *Q. boopoides* do not occur in this region, presumably this specimen belongs to *Q. paraboops*. The species can be found in wet ground based debris in forests and open landscapes, and also in moss and under stones (Ryabukhin 1999; material examined here). Additional remarks on this species can be found in the introductory Taxonomy section.

Russia: AMUR PROV (Smetana and Shavrin 2018); BURYAT REP (Coiffait 1975; cRyv); IRKUTSK PROV (Smetana 1976; Shavrin et al. 1999, 2001; Smetana and Shavrin 2018; cRyv); KRSNYRK (Veselova and Ryvkin 1991); LWR AMUR (cRyv); MAGADAN PROV (Ryabukhin 1999); MDL OB (Smetana 1976); N YENISS (Smetana 1978b); NW YAKUT (Smetana 1976; CNC); S YAKUT (Smetana 1976); ZABAIK TERR (Shavrin 2000; Smetana and Shavrin 2018; cRyv; cSha).

Quedius (Raphirus) persimilis Mulsant & Rey, 1876 Fig. 15A–C

Quedius corion Tottenham, 1948: 258; *Quedius mallius* Tottenham, 1948: 256; Duff et al. 2012: 54 (synonymy).

The species is widely distributed throughout Europe and is most common in central Europe (Solodovnikov 2012b). In Russia it is known only from its European part. *Quedius persimilis* is confined to dry and sunny open biotopes, found in ground-based debris or pine leaf litter (Solodovnikov 2012b).

Russia: MURM PROV (Koryakin et al. 2004); N CAUC (Solodovnikov 1998; Knysh and Solodovnikov 2004); NE EUR RU (Kolesnikova and Konakova 2010; Konakova and Kolesnikova 2017); NW EUR RU (ZIN).

[Quedius (Raphirus) picipes (Mannerheim, 1830)]

Fig. 16W-Y

The species is widely distributed throughout the West Palearctic where it was recorded from Europe, North Africa, and Asia Minor (Lucas 1846; Fauvel 1874; Solodovnikov 2012b). Its presence in Russia and especially in South-West Siberian region (Voitenkova 2016) is questionable, because most of the records are from old literature only (Hochhuth 1862; Potockaja 1967; Silfverberg 1992). *Quedius picipes* usually can be found in leaf litter or sometimes in various other organic decaying matter like mushrooms or carrion, or even in mole nests (Nowosad 1990; Owen 2000; Solodovnikov 2012b).

Russia: SW SIBER (Voitenkova 2016); unspecified localities: 'Russlands' (Hochhuth 1862); 'widespread in Europe' (Potockaja 1967); northern part of European Russia (Silfverberg 1992).

Quedius (Raphirus) riparius Kellner, 1843

Figs 7B, 16T-V

Quedius riparius is a ripicolous species that usually occurs at medium elevations in the mountains of Central and Southern Europe, Caucasus, Asia Minor, and Near East (Solodovnikov 2012b). In Russia this species is known only from the Western Caucasus. Generally, *Q. riparius* prefers wet debris around flowing water: small rivers, streams, waterfalls, often in moss (Herman 1911; material examined here).

Russia: N CAUC (Gridelli 1924; Solodovnikov 1998; cGon; cSme; ZIN); unspecified localities: 'Caucasus' (Ganglbauer 1895); 'Caucase' (Coiffait 1978).

Quedius (Raphirus) ryvkini Smetana, 2018 in Smetana and Shavrin (2018) Fig. 16G–H

Quedius ryvkini is a newly described species from Sikhote-Alin Mountains in Primorsky Territory of Russia that so far is known only from the original description (Smetana and Shavrin 2018). The bionomics is unknown; type specimens were taken from window traps.

Russia: PRIM TERR (Smetana and Shavrin 2018).

Quedius (Raphirus) scintillans (Gravenhorst, 1806)

Fig. 16N–P

Quedius scintillans is a common West Palearctic species distributed from Europe and North Africa to Middle Asia (Herman 2001; Solodovnikov 2012b; Salnitska and Solodovnikov 2018b). In Russia, it is known only from its European part. The species occurs in forests and open landscapes at low elevations, usually in various ground-based debris and often in hay (Solodovnikov 2012b).

Russia: CN EUR RU (Semionenkov et al. 2015); CRIM REP (Gusarov 1989); MDL VOLGA (Goreslavets et al. 2002; Goreslavets 2016b); N CAUC (Khachikov 1998; ZIN); NE EUR RU (Shilov 1975); VOLGO–DON (Khachikov 1998, 2012; Arzanov et al. 2016); unspecified locality: 'Caucase' (Fauvel 1874). Russia: N CAUC (ZIN).

Quedius (Raphirus) semiaeneus (Stephens, 1832) Fig. 14Q–S

The species is widely distributed in the West Palearctic: Europe, North Africa, and Asia Minor (Herman 2001). In Russia, it is known from the northern regions of its European part, but based only on literature records. *Quedius semiaeneus* usually prefers open and dry landscapes, where it occurs in various ground-based debris (Solodovnikov 2012b).

Russia: NE EUR RU (Kolesnikova and Taskaeva 2003; Konakova and Kolesnikova 2017); NEN–NVZEM (Kolesnikova 2015); NW EUR RU (Kolesnikova 2008).

Quedius (Raphirus) semiobscurus (Marsham, 1802)

Fig. 16A-C

Quedius acuminatus khnzoriani Coiffait, 1967: 423; Solodovnikov 2004: 235 (synonymy).

Quedius semiobscurus is a common West Palearctic species that occurs in Europe, North Africa, and the Middle East (Herman 2001; Anlaş and Newton 2010; Assing 2016). In Russia, it is recorded only from lower elevations of the Caucasus (Solodovnikov 1998, 2004). Usually it can be found at low elevations below 500 m, where it occurs in ground-based debris of both open and forested landscapes (Solodovnikov 2012b).

Russia: E CAUC (Khachikov 1998; Solodovnikov 2004; ZIN); N CAUC (Solodovnikov 1998, 2004).

Quedius (Raphirus) sublimbatus Mäklin, 1853

Figs. 7D, 17P-R

Quedius sublimbatus, described from North America, is a Holarctic species that is more common in the northern parts of its distribution, while in the southern areas it occurs in the mountains. Apparently, it has an arctoboreoalpine type of distribution (Herman 2001; Ryabukhin 1999). In Russia, *Q. sublimbatus* is distributed from Murmansk Province to Kamchatka peninsula and is most common in northern Siberia and Far East. The species prefers wet habitats and usually can be found in various plant debris, mosses and lichens near water (Ryabukhin 1999; material examined here).

Russia: BURYAT REP (Smetana 1995; Shavrin 2000); CHUKOTKA (Ryabukhin 1999); IRKUTSK PROV (Gridelli 1924; Shavrin and Anischenko 1997; Shavrin et al. 1999; cSha); KAMCHATKA (Bernhauer 1926; Smetana 1976, 1978; Ryabukhin 1999, 2008; Lobkova and Semenov 2005; ZIN); KRSNYRSK (Smetana 1976; cRyv; ZIN); LWR AMUR (cRyv); MAGADAN PROV (Ryabukhin 1999); MDL URAL (cRyv); MURM PROV (Smetana 1967); N YENISS (Bernhauer 1926; Smetana 1967, 1978b); S KURIL (Shibata et al. 2006); ZABAIK TERR (Coiffait 1967; cRyv); unspecified localities: 'région du Baïkal, Irkutsk' (Fauvel 1875); 'Baikalgebiete' (Bernhauer 1902); northern part of European Russia (Silfverberg 1992).

Notes: There is some controversy whether Quedius arcticus Munster, 1921 is a synonym of Q. sublimbatus, or a valid species. Quedius arcticus was described from Norway (Munster 1921) and recorded mainly from northern Europe (Munster 1923; Palm 1963; Coiffait 1978), but also from Siberia, Mongolia (Smetana 1963, 1967, 1975 etc.) and North America (Smetana 1965, 1971 etc.). Smetana (1965) synonymized Q. arcticus with Q. sublimbatus because he considered their aedeagi identical. Also he indicated that for the material from northern Europe and Mongolia as well. It remains unclear from his publication though, whether he examined the type material of Q. arcticus. In spite of Smetana's (1965) synonymy, Coiffait (1978) still used Q. arcticus as a valid name without any comments, while Veselova and Ryvkin (1991) explicitly reinstated Q. arcticus from synonymy. They mentioned that the Palearctic specimens, which they attributed to Q. arcticus, differ from the North American Q. sublimbatus in the structure of paramere. But it remains unclear whether Veselova and Ryvkin (1991) actually examined the North American specimens of Q. sublimbatus as well, or based their idea of that species only on Smetana (1975). And obviously they did not examine any type material too. Smetana (1995) again insisted on the synonymy of both species, contrary to Coiffait (1978), but he overlooked and did not comment the publication by Veselova and Ryvkin (1991). Currently Q. arcticus is listed as a junior synonym of Q. sublimbatus in all modern catalogues. We were able to examine rather wide material from Eurasia and North America and did not notice any hiatus between samples from respective continents. Moreover, the variability seen across the Holarctic material displays a pattern more complex than the division between North American and Eurasian populations, as claimed in Veselova and Ryvkin (1991). Additinally, the specimens of Q. sublimbatus from Siberia and Russian Far East are mostly wingless, usually without palisade fringe on tergite VII and with short, but differently sized wings and elytra, while the specimens from Europe and North America are winged. Interestingly, one specimen from Lower Amur region in Far East had fully developed wings.

We suspect that with a closer study including molecular analysis of the broad material and study of types, a wide-spread and wing polymorphic Holarctic *Q. sublimbatus* may not be the case, whereas species borders may not necessarily coincide with the border between North America and Eurasia as hypothesized by Veselova and Ryvkin (1991). For the time being and in agreement with the majority of papers, we follow Smetana' (1965) concept of the wide-spread *Q. sublimbatus* with *Q. arcticus* as its junior synonym.

Quedius (Raphirus) suramensis Eppelsheim, 1880

Fig. 18S-U

Quedius grouziacus Coiffait, 1969: 45; Solodovnikov 2002a: 142 (synonymy).

The species is distributed in Western Caucasus, Transcaucasia, and northern Turkey (Herman 2001; Solodovnikov 2004; Özgen et al. 2016). In Russia, it is mainly known from Northern Caucasus region, but recently it was recorded from Middle Volga region too. Mostly, *Quedius suramensis* is confined to mountain forests at elevations from 200 to 1800 m, where it can be found in leaf litter, rotten mushrooms, faeces of brown bear (Solodovnikov 2002a) and even in rodent burrows (Lyayster 1967). Detailed information about this species can be found in Solodovnikov (2002a).

Russia: N CAUC (Reitter 1888; Roubal 1911; Gridelli 1924, 1938; Boháč 1986; Khachikov 1998; Solodovnikov 1998, 2002a; Knysh and Solodovnikov 2004; Pushkin and Maksimova 2014; Pushkiv and Minav 2015a; Pushkin 2015, 2016; cKur; cRyv; cSme; FMNH; ZMMU; ZIN); MDL VOLGA (Khachikov 2017).

Quedius (Raphirus) suturalis Kiesenwetter, 1845

Fig. 17J–L

Quedius obscuriceps Coiffait, 1967: 404; Solodovnikov 2002a: 149 (synonymy). Quedius merlini Drugmand & Bruge, 1991: 192; Solodovnikov 2012: 39 (synonymy). Quedius troglophilus Coiffait, 1969: 46. Quedius humeralis anatolicus Korge, 1964: 119; Assing 2018: 163 (synonymy).

Quedius suturalis is a widely distributed West Palearctic species but it is not recorded from North Africa (Herman 2001; Solodovnikov 2012b). In Russia, it is known only from Northern Caucasus region, although earlier records of *Q. humeralis* may in fact belong to this species due to nomenclatural changes. The species can be found in the mountains up to the alpine zone; it prefers moist microhabitats such as leaf litter and moss (Solodovnikov 2012b; material examined here).

Russia: N CAUC (Khachikov 1998; Solodovnikov 2002a; cKur; cSme; ZIN); unspecified locality: 'Russie' (Fauvel 1874); 'Caucase' (Coiffait 1967).

Quedius (Raphirus) umbrinus Erichson, 1839

Fig. 17V-X

Quedius umbripennis Gridelli, 1924: 113; Solodovnikov 2002a: 150 (synonymy); *Quedius cyanescens* Mulsant & Rey, 1876: 727; *Quedius bulgaricus* Scheerpeltz, 1937: 219; Quedius cyprusensis Last, 1955: 251; Quedius freyi Scheerpeltz, 1956: 1102; Quedius maronitus Coiffait, 1963: 410; Quedius gueorguievi Coiffait, 1967: 399; Assing 2018: 151 (synonymy). Quedius kuboni Štourač, 1998: 15; Assing 2019: 2 (synonymy).

Quedius umbrinus is a widely distributed West Palearctic species known from Europe, Middle East, and Middle Asia, but not recorded from North Africa (Herman 2001; Assing 2013, 2017b; Salnitska and Solodovnikov 2018b). In Russia, it is most common throughout the European part, becoming more rare towards the east; easternmost records are from Krasnoyarsk and South-Western Siberia (material examined here). This species prefers forested landscapes and usually can be found in rather wet habitats around water in leaf litter, moss, or other ground-based debris.

Russia: CN EUR RU (Semionenkov et al. 2015; cRyv; ZMMU; ZIN); CRIM REP (Gusarov 1989; cKur; ZIN); E CAUC (Khachikov 1998; Solodovnikov 2002a; ZIN); EUR S–TAIGA RU (Dedykhin et al. 2005); IRKUTSK PROV (Shavrin et al. 1999; cSha); KRSNYRSK (cRyv); MDL URAL (Belskaya and Kolesnikova 2011); MDL VOLGA (Goreslavets et al. 2002; Matveev 2011; ZIN); N CAUC (Roubal 1911; Bolov 1969a; Khachikov 1998; Solodovnikov 1998, 2002a; Knysh and Solodovnikov 2004; ZMMU; ZIN); NE EUR RU (Kolesnikova and Taskaeva 2003; ZIN); NW EUR RU (Poppius 1908; Kolesnikova 2008; ZIN); SW SIBER (ZIN); VOLGO-DON (Grebennikov 2001; Arzanov et al. 2004; Kovalev 2011); unspecified localities: 'Russie' (Fauvel 1874); 'Kaukasus' (Horion 1965); 'widespread' (Potockaja 1967); northern part of European Russia (Silfverberg 1992).

Quedius (Raphirus) vulneratus Gemminger & Harold, 1868

Figs 7E, 18A-C

Quedius abkasicus Coiffait, 1963: 410; Solodovnikov 2002a: 153 (synonymy).

The species is widely distributed in the Caucasus from its north-western part to eastern Transcaucasia, and also occurs in northern Turkey (Korge 1964, 1971; Solodovnikov 1998, 2002a). *Quedius vulneratus* can be found in moist ground based debris including rotten mushrooms and animal faeces (Solodovnikov 2002a), and under stones at the edges of snowfields. It is recorded from the foothills at 300–400 m up to the subalpine zone at 2000–2400 m elevation.

Russia: E CAUC (Solodovnikov 2002a; cRyv); N CAUC (Reitter 1888; Eppelsheim 1889; Roubal 1911; Boháč 1986; Khachikov 1998; Solodovnikov 1998, 2002a; Knysh and Solodovnikov 2004; cRyv; cSme; ZIN).

Subgenus Velleius Leach, 1819

Quedius (Velleius) dilatatus Leach, 1819

Fig. 18Y-AA

The species is distributed throughout the Palearctic, from Europe to the Far East including Japan, eastern China, southern Korea, and Russia (Herman 2001; material examined here). It is associated with nests of *Vespa crabro*, where its larvae feed on larvae of Diptera in the nest debris. Details on biology and the developmental stages of *Q. dilatatus* can be found in Strassen (1957).

Russia: CN EUR RU (Semionenkov et al. 2015; Ruchin 2017; ZIN); CS EUR RU (Khachikov 1998; Ruchin and Egorov 2015; Ruchin 2017; ZIN); IRKUTSK PROV (Shavrin 2001; ZIN); LWR AMUR (cRyv); MDL VOLGA (Goreslavets et al. 2002; Shulaev 2008; ZIN); N CAUC (Khachikov 2017; Miroshnikov 2018); NW EUR RU (Seidlitz 1874; ZIN); PRIM TERR (ZIN; cRyv); S URAL (ZIN); SW SI-BER (Buhkalo et al. 2012); VOLGO–DON (Khachikov 2003); unspecified locality: 'über Sibirien' (Horion 1965); 'widespread' (Potockaja 1967); northern part of European Russia (Silfverberg 1992).

Notes: Overall, the subgenus *Velleius* comprises nine species distributed in China and Japan (Zhao and Zhou 2015; Smetana 2018) and only one species, *Q. dilatatus*, is widespread in the rest of the Palearctic from the Russian Far East to Europe. It seems possible, however, that broader sampling will reveal some of the Chinese or Japanese species in the Russian Far East.

Incertae sedis

*Quedius fulvipennis Hochhuth, 1851

Hochhuth (1851) described *Q. fulvipennis* from the unclear locality "Dahuria" (historical region comprising modern Buryatia Republic, Zabaikalsky territory and Amur province) without either an explicit mention of the subgenus it belongs, or information on the type material. He mentioned that systematically *Q. fulvipennis* is related to *Q. molochinus*, but in size and proportions is similar to *Q. fulgidus*. According to the original description, the body length of *Q. fulvipennis* is 2 'lin' [around 9–10 mm] and coloration of elytra is reddish-brown. From these characters and the original description it is difficult to infer even the subgenus to which this species may belong. Later, (Bernhauer and Schubert 1916; Gridelli 1924; Scheerpeltz 1933) *Q. fulvipennis* was included in catalogs and lists, but without examination of the type material. Therefore, the identity of this species remains unknown.

Russia: unspecified locality: "Dahuria" [historical region comprising modern Buryatia Republic, Zabaikalsky territory and Amur province] (Hochhuth 1851).

Quedius of Russia, summary table

The summary Table 1 lists all species alphabetically using the same regions as in the annotated species list. Columns (regions), from left to right, are arranged geographically, roughly from north to south and from west to east. Also they are numbered from 1 to 40 (from left to right). These numbers are duplicated in the alphabetical list of the abbreviated regions in the section about geographic subdivisions of Russia, where all regions are defined. Each cell in the summary table is graphically coded to represent details about a respective distribution record. This table should facilitate visualizations of species distributions, abundance, and degree of knowledge about them.

Table abbreviation: Number of published records 1 (light grey), 2-10 (grey), 11+ (dark grey); T.L. – type locality; ? – doubtful records; number of specimens examined here 1 (\bigcirc), 2-10 (**O**), 11+ (**●**).

Discussion

Based on the examination of ca. 3000 specimens of Quedius from Russia in the collections and 165 publications with their records, our review revealed 88 species of Quedius for the fauna of Russia, of which Q. fusus, Q. humosus and Q. lundbergi are recorded from the territory of Russia for the first time. On the contrary, analysis of literature and available material suggested that Q. cincticollis, Q. humeralis, Q. lateralis, Q. maurorufus, Q. nemoralis, Q. nigrocaeruleus, Q. picipes, and possibly a few other species in fact do not occur in Russia. Their records here are dubious and likely are based on misidentifications, something to check in the future through more thorough sampling. Some species earlier reported for Russia, like for example narrowly distributed Alpine species Quedius haberfelneri recorded from the European part of Russia by Horion (1965), definitely does not occur in Russia. Quedius plancus recorded from the Caucasus by Gridelli (1924) also seems an obvious misidentification. One species, Q. brachypterus, described from an uncertain locality indicated as 'Caucasus' and never recollected since then, most likely occurs in the non-Russian part of the Caucasus. As discussed in the 'Taxonomy' section and noted in detail in the Annotated Catalogue, the identities of some species need further taxonomic study, preferably involving modern methods of molecular species delimitation, because of subtle inter-specific differences and significant intra-specific variation. One good example is the Q. boops group. As can be seen from the records in the Annotated Catalogue and visual patterns in Table 1 and Figs 3, 4, our current knowledge of Quedius of Russia is still based on very scarce material.

Naturally, the European part of Russia was better sampled and studied, while only a few regions in eastern Russia received comparable attention, such as Kamchatka or Primorsky Territory. However, even in western Russia there are poorly known areas such as Kaliningrad Province. One can clearly see in Fig. 3 that biodiversity-rich areas

(13) (14) (13) (14) (13) (14) (14) (15) (15) (16) (17) (17) (18) (17) (19) (11) (11)		KALIN PROV	PROV	KAREL REP (3)	NW NEN- EUR RU NVZEM		NE EUR RU (6)	EUR S-TAIGA	CN EUR CS EUR RU (8) RU (9)		MDL VOLGA	<u>.</u>	LWR VOLGA	CRIM REP	CAUC	E CAUC (15)	MDL URAL	S URAL (17)	LWR OB (18)	MDL OB (19)	SW SIBER
		(I)	(2)		(4)	(5)		RU (7)			(10)	(11)	(12)	(13)	(14)		(16)				(20)
	ppelsheim, 1888														T.L.						
	a, 2018																				
	1962																				
	ernhauer, 1912													TL.?							
	tana, 2018																				
	ffait, 1975																				
	1960																				
	ster, 1923		0		0										0					0	
	1012 1002)		0		0				0					0	0					0	
	Coiffait, 1967]														TL.?	TL?					
	omson, 1860)								0												
	1, 1840				0			0	0			0									
	Soiffait, 1969																				
	aatz, 1857]																				
	11790										С				0						
	u, 1/ /0/										>				,						
	101411, 1922																				
	na, 2018		Ī																		
	ier, 1795)				0					0				0	0						
	nhauer, 1908				0						0			0							
	1, 1819				0				0	0	0						0				
Image:	ait, 1969														0						
I I	pelsheim, 1886																				
	rstedt, 1838)								0										0		
	ius, 1793)							0	•	0				0							
	avenhorst, 1802)			0	•				•	0	0			0	•	0	0	0			
I I	hens, 1832)		0			0	0									Γ					
	ochhuth, 1852																				
	iens, 1833)														0						
I I	nou, 2015																				
	sheim, 1889														•						
	ohens, 1832]										۰.				۰.						
	ovnikov, 2005														0						
	hson, 1840										0										
	i, 1924										0				0						
	p, 1874																				
	lberg, 1880						0														
003)] 01 0 <td>netana, 1976</td> <td></td>	netana, 1976																				
	heim, 1887																				
	I, 1968														0						
	ikov, 2005											TL.									
	enhorst, 1802)]														۸.						
	, 1832																				
	1911																				

square brackets. are taken in ence in the Russian fauna is strongly amhionous Table 1. Summary list for *Ouedius* species recorded from Russia. Species whose pr

	z	X	KUZN		-	IRKUTSK BURYAT ZABAIK	BURYAT	ZABAIK	MN	NE	s	CHU		KAM				Ś	s	PRIM
	YENISS (21)	(22)	ALIAI (23)	REP (24)	(25)	PROV (26)	(27) (27)	(28)	29) XAKUT	YAKUT YAKUT YAKUT (29) (30) (31)	(31)	KUTKA (32)	KUIKA PROV (33) (32)	CHAITKA (34)	ROVSK (35)	96) (36)	AMUR (37)	(38) (38)	KURIL TERR (39) (40)	1ERF (40)
Q. abdominalis Eppelsheim, 1888																				
Q. aedilis Smetana, 2018																				TIL.
Q. altaicus Korge, 1962			0																	
*Q. amplissimus Bernhauer, 1912																				
Q. amurensis Smetana, 2018																T.L.				
*Q. angaricus Coiffait, 1975						T.L.														
Q. balticus Korge, 1960																				
Q. boopoides Munster, 1923		0				0		0												
Q. boops (Gravenhorst, 1802)	•	0				0	0	0									0			
[Q. brachypterus Coiffait, 1967]																				
Q. brevicarnis (Thomson, 1860)																				
Q. brevis Erichson, 1840	0					0					0						0		0	
Q. centrasiaticus Coiffait, 1969				T.L.																
[Q. cincticollis Kraatz, 1857]																				
Q. cinctus (Paykull, 1790)																				
Q. citelli Kirschenblatt, 1933								T.L.												
Q. conviva Smetana, 2018						T.L.														
Q. cruentus (Olivier, 1795)																				
Q. curtipennis Bernhauer, 1908																				
Q. dilatatus Leach, 1819						•											0		•	
Q. edmundi Coiffait, 1969																				
Q. fasciculatus Eppelsheim, 1886								0								0	0		0	0
Q. felhnani (Zetterstedt, 1838)	0	0	•	0		•		•		0				•					0	0
Q. fulgidus (Fabricius, 1793)						0														
Q. fuliginosus (Gravenhorst, 1802)	0	0	•			0	0													
Q. fulvicollis (Stephens, 1832)	0	0				•	•							•						
*Q. fulvipernis Hochhuth, 1852							TL2	TL.								TL.				
Q. fumatus (Stephens, 1833)																				
Q. fusus Cai & Zhou, 2015					+						1	1					0			
Q. gemellus Eppelsheim, 1889					T															
O L. Mumeratis Stephens, 1032]																				
O. influentus Erichson, 1840																				
O. invreae Gridelli, 1924																				
Q. japonicus Sharp, 1874																	۸.	۸.	۸.	<u>^.</u>
Q. jenisseensis Sahlberg, 1880		•	•	0	0	0	0	0			0									
Q. kamchaticus Smetana, 1976																				
*Q. koltzei Eppelsheim, 1887																	T.L.			
Q. korgeanus Fagel, 1968																				
*Q. kvashei Khachikov, 2005																				
[Q. latendis (Gravenhorst, 1802)]					+						1									
Q. levicollis Brulle, 1832																				
Q. Igockii Roubal, 1911																				
Q. limbatus (Heer, 1839)		0		•		0	0	0				-						_		

Table 1. (Contin.) Summary list for Quedius species recorded from Russia. Species whose presence in the Russian fauna is strongly ambiguous are taken in square brackets.

81

PROV PROV REUR NAZIM EUR NAZIM <t< th=""><th></th><th>M KAREL</th><th></th><th></th><th></th><th></th><th></th><th></th><th>NDL V</th><th></th><th></th><th></th><th></th><th>щ</th><th></th><th></th><th>LWR</th><th></th><th>SW</th></t<>		M KAREL							NDL V					щ			LWR		SW
(1) (2) (~			Ę									CAUC	CAUC	URAL	URAL (OB (18)	80	SIBER
	+	+							(10)	+	(71)	(CT)) E	(CT)	(01)			(41)	
			,			ſ	,					t	,	Ī		T			
• •																			
			0				0						0						
• •												•	0						
 Image: Selection of the select	0		•		0		•		0						0				
													0						
0 0	0	0	0		0		0		0				0			0			
		_								_									
0 0		۸.	۸.	۸.	۸.	۰.	۸.	۸.	۸.	۸.	۸.	۸.	۸.	۸.	۸.	۸.	۸.	۸.	
0 0													0						
••••••••••••••••••••••••••••••••••••													•						
								0				0			0				
ov. 2018 ov. 2018 ov. 1							-												
ox,2018 x </td <td></td> <td>0</td> <td></td> <td></td> <td></td> <td></td> <td></td> <td></td>													0						
ov. 2018																			
3018 800																			
	; 2018																		
													•						
	5																		
0 1																			
0 1													0						
2) 802) 1 TIL. 802) 1 1 1 81 1 1 1 83 1 1 1 84 1 1 1 85 1 1 1 1 1 1 1 1 1 1 1 1 1 1 1 1 1 1 1 1 1 1 1 1 1 1 1 1 1 1 1 1 1 1 1 1 1 1 1 1 1 1 1 1 1 1 1 1 1 1 1 1 1 1 1 1 1 1 1 1 1 1 1 1 1 1 1 1 1 1 1 1			0				0						0						
802) Image: Constrained by the second se																			
TIL. 88 80 90 91 91 92 93 94 94 95 91 91 91 92 93 94 94 95 95 96 97 96 97 96 96 <td></td> <td>0</td> <td></td> <td></td> <td></td> <td></td> <td></td>														0					
80 90 90 <td< td=""><td></td><td></td><td></td><td></td><td></td><td></td><td></td><td></td><td></td><td>T.L.</td><td></td><td></td><td></td><td>T</td><td></td><td></td><td></td><td></td><td></td></td<>										T.L.				T					
880 (5 (5 (5 (5 (5 (7) (7) (7) (7) (7) (7) (7) (7)					-			+	+			+		Ī					
880 5 1 1 1 15 1 1 1 1 1 15 1					0			+											
							+	ſ			+								
		-										Ţ	•						
													•						
						-	0					-	0						
	_																		
	1856																		
Harold, 1868			0		0		•		0			0	•	0					0
												0							
•	868	_		+	+			+	1	+	+		•	0					
	_	0	0	-			•		0	-	-	-	-		0	-			

and and and _ Dunning for 4 4.... 3 þ Jod L list for Ourdin Table I (Contin) Su

	N	KRSNYRSK KUZN	<u> </u>			4		_		NE YAKUT 5	S YAKUT		MAGADAN	KAM		AMUR	LWR		S KURIL	PRIM
X	YENISS	(22)	_				REP (27)		YAKUT	(30)	(31)	~	PROV (33) CHATKA	CHATKA	<u> </u>	PROV	AMUR	LLN (38)	(39)	TERR
	(21)		(33)	(24)	(25)	(36)		(28)	(29)			(32)		(34)	(35)	(36)	(37)			(40)
Q. longicornis Kraatz, 1857																				
Q. Iucidulus Erichson, 1839																				
Q. lundbergi Palm, 1973				-	0															
[Q. maurorufus (Gravenhorst, 1806)]	_																			
Q. maurus (Sahlberg, 1830)			-					-												
Q. meridiocarpathicus Smetana, 1958			-																	
Q. mesomelinus (Marsham, 1802)									0											
Q. microps Gravenhorst, 1847																				
O. minor Hochhuth, 1849																				
O molochimus (Gravenhorst. 1806)	0	0																		
O. memoralis Baudi de Selve. 18481			t				t	t												
O. nioricebs Kraatz. 1857																				
[O. nimcaeruleus Fauvel, 1876]																				
O. nitinennis (Stenehus, 1833)			\mid				T													
O abligueseriatus Finnelsheim 1889																				
Coordination to contact 200				+																
C. admitterinis (interior), 1922)				+																
Q. omusus Colifialt, 19//			+	+			•		•											
Q. pamboop Colifart, 19/5			+	+		•	5	Þ	5											
Q. persimilis Mulsant et Rey, 1876			+	+	+															
[Q. picipes (Mannerheim, 1830)]	╡	Ī	╡	+	+	+	+	╡	+	+	1									
Q. puncticollis (Thomson, 1867)				+	-															
Q. repentinus Salnitska & Solodovnikov, 2018				TL.																
Q. riparius Kellner, 1843																				
Q. roma Solodovnikov & Hansen, 2016																	TL			
Q. ryvkini Smetana, 2018																				T.L.
Q. scintillans (Gravenhorst, 1806)																				
Q. scitus (Gravenhorst, 1806)																				
Q. semiaeneus (Stephens 1832)																				
Q. semiobscurus (Marsham, 1802)			+	-	-															
Q. softri Khachikov, 2005																				
Q. sublimbatus Mäklin, 1853		0		-		0		0						0			0			
Q. subunicalar Korge, 1961																				
Q. sundukovi Smetana, 2003																0	0	0		
Q. suramensis Eppelsheim, 1880																				
Q. suturalis Kiesenwetter, 1845																				
Q. tenellus (Gravenhorst, 1806)				0		0	0						0	0		0	0			
*Q. tetmpunctatus Coiffait, 1977								L												
Q. truncicola Fairmaire & Laboulbène, 1856																				
Q. umbrinus Erichson, 1839	-	0	-			0		-												
Q. vexans Eppelsheim, 1881																				
Q. vicinus Ménétriés, 1832	_		_		_		_													
Q. wilnemtus Gemminger and Harold, 1868																				

Table 1. (Contin.) Summary list for Quedius species recorded from Russia. Species whose presence in the Russian fauna is strongly ambiguous are taken in square brackets.

83

of the southern Urals, Altai, Buryatia, or Amur regions remain very poorly explored, in fact hardly sampled at all. Figure 4 shows that the main diversity of *Quedius* is confined to the more humid and warm western and southern areas of Russia, while the seemingly poor faunas of the forested Amur Province or Northern Khabarovsk region are simply an artefact of limited sampling in, or lack of literature about, these areas. Such an uneven and overall poor sampling of leaf litter invertebrates across the vast territories of Russia limits our understanding of *Quedius* species distributions. Many species records in faunistic papers require validation by a thorough taxonomic study of their underlying material. Generally, a high quality sampling- and collections-building program is required for Russian *Quedius* and Staphylinidae as a whole. The large area, diverse geography, and relatively rich rove beetle fauna of Russia provide a unique opportunity to explore many questions of Palearctic biogeography. We hope our paper will stimulate further activities in this direction.

Acknowledgements

We are very grateful to all curators and colleagues indicated in the "Materials and methods" section for the loan of material under their care. In particular we would like to thank Alexander Ryvkin and Elena Veselova for their kind hospitality during our numerous visits to study and sort their rich collection. Alexander Ryvkin, is additionally acknowledged for critical comments on the earlier version of the manuscript, even though we disagree with some. We appreciate useful advice and recommendations by Fedor Konstantinov during the preparation of the article. Elena Kushnevskaya kindly designed the Microsoft Access database specifically for this catalogue, while Aleš Smetana, Adam Brunke, and Alexey Kovalev provided important comments on the identity, distribution, and other aspects of some species. Also, Sergey Sinev shared his experience on the logistics of the organization the catalogue, while Boris Korotyaev edited the names of the Russian regions. Volker Assing kindly provided one of his papers relevant for this work while it was still in press. Aslak Kappel Hansen and Igor Orlov proof checked our manuscript and provided further comments; in particular Aslak's suggestions for the species of Quedius s. str. were important. Finally, Adam Brunke and Harald Schillhammer provided useful comments as reviewers. Valuable input from all these colleagues is greatly acknowledged. This study was conducted using equipment of the Center for Molecular and Cell Technologies and the Resource Center 'Chromas' of the Research Park at St. Petersburg State University.

References

Aiydov AA (2015) The preliminary data of rove beetles fauna (Coleoptera, Staphylinidae) from Kabardino-Balkaria Nature Reserve (Central Caucasus). Proceedings of Samara Scientific Center of the Russian Academy of Sciences 17: 4–2. [In Russian]

- Alekseev VI (2014) Checklist of beetles of Curonian Spit. In: Problems of studying and protection of the natural and cultural heritage. Digest of scientific papers. Immanuel Kant Baltic Federal University 10: 53–76. [In Russian]
- Alekseev VI, Shapoval AP (2012) The beetles (Coleoptera) collected by light trap at Curonian Spit in 2010. Proceedings of the Mordovian State Nature Reserve named after PG Smidovic 10: 196–211. [In Russian]
- Anciferov AL, Polezhaeva AYu (2014a) Fauna of soil inhabiting beetles from the floodplains of the small rivers of Kostroma Province. Bulletin of Kostroma State University 20(3): 31–33. [In Russian]
- Anciferov AL, Polezhaeva AYu (2014b) Fauna of soil inhabiting beetles from the floodplains of Kostroma Province. Actual problems of humanitarian and natural sciences (6–1): 35–38. [In Russian]
- Anlaş S, Newton AF (2010) Distributional checklist of the Staphylinidae (Coleoptera) of Iran, with new and additional records. Linzer biologische Beiträge 42(1): 335–388. https:// www.zobodat.at/stable/pdf/LBB_0042_1_0335-0388.pdf
- Arzanov YuG, Khachikov EA, Brehov OG, Kasatkin DG, Nabozhenko MV, Shohin IB, Rudaikov AE (2004) Coleoptera. In: Flora, fauna and mycobiota of the National Sholokhov Museum-Reserve (dedicated to the100th anniversary of M.A. Sholohov). Yug, Veshenskaya 105–153. [In Russian]
- Arzanov YuG, Prishutova ZG, Poltavskiy AN, Nabozhenko MV, Shohin IV, Hachikov EH, Kasatkin DG, Terskov EN, Reshetov AA, Rudaykov AE, Popov IB (2016) Insect fauna of Rostov Nature Reserve. Ecosystem monitoring of West Manych river valley. Results and prospects. The 20th anniversary of Rostov Nature Reserve, Rostov-on-Don 6: 114–227. [In Russian]
- Assing V, Feldmann B (2012) On the Staphylinidae of Israel (Insecta: Coleoptera). Linzer biologische Beiträge 44(1): 351–363. http://www.zobodat.at/web4beta/pdf/ LBB_0044_1_0351-0363.pdf
- Assing V (2013) On the Staphylinidae (Coleoptera) of Turkey IX. Five new species, a new synonymy, and additional records. Stuttgarter Beiträge zur Naturkunde, Neue Serie 6: 103–125.
- Assing V (2016) On the Staphylinidae of Turkey XI. Two new species, new synonymies, and additional records (Insecta: Coleoptera). Linzer biologische Beiträge 48(1): 269–280. https://www.zobodat.at/pdf/LBB_0048_1_0269-0280.pdf
- Assing V (2017) On the micropterous *Quedius* (*Raphirus*) species with a punctate scutellum of Turkey (Coleoptera: Staphylinidae: Staphylininae). Linzer biologische Beitrage 49/2: 1029–1039. https://www.zobodat.at/pdf/LBB_0049_2_1029-1039.pdf
- Assing V (2018) On the taxonomy and zoogeography of some West Palaearctic Quedius species, with a focus on the East Mediterranean and the species allied to Quedius umbrinus and Q. nivicola (Coleoptera: Staphylinidae: Staphylininae). Linzer biologische Beitrage 50/1: 149–182. https://www.zobodat.at/pdf/LBB_0050_1_0149-0182.pdf
- Assing V (2019) On the taxonomy of some West Palaearctic *Quedius* species, with descriptions of new species and new synonymies (Coleoptera, Staphylinidae, Staphylininae). Linzer biologische Beitrage 51/1.

- Babenko AS (1991) Ecology of Rove Beetles (Coleoptera, Staphylinidae) in Kuznetsk Alatau. Publishing house of Tomsk University, Tomsk, 190 pp. [In Russian]
- Babenko AS (2016) Trophic connections of rove beetles (Coleoptera, Staphylinidae) in gardens of Tomsk city. In: Proceedings of the International Conference "Biological Plant Protection as the Basis of Ecosystem Stabilization" with Strategic Youth Session "Manpower, Resources, Opportunities, Innovations" 20–22 September 2016 (Krasnodar, Russia), 111–114. [In Russian]
- Babenko AS, Nuzhnykh SA (2014) Fauna and seasonal activity of predaceous ground inhabiting beetles of the berry plantations of Siberian botanical garden experimental plot. 2. Tomsk State University Journal of Biology, Biology 1(25): 97–110. [In Russian]
- Belskaya EA, Kolesnikova AA (2011) Species composition and ecological features of rove beetles (Coleoptera, Staphylinidae) in the southern taiga of the Middle Urals. Entomological review 91(5): 123–137. https://doi.org/10.1134/S0013873811050058 [In Russian]
- Bernhauer M (1902) Elfte Folge neuer Staphyliniden des paläarktischen Fauna, nebst Bemerkungen. Verhandlungen der k. k. zoologisch-botanischen Gesellschaft in Wien 52: 695–705. https://www.zobodat.at/pdf/VZBG_52_0695-0705.pdf
- Bernhauer M (1912) Neue Staphyliniden der paläarktischen Fauna. Entomologische Zeitschrift Frankfurt a. M. 25: 259–260, 262–264.
- Bernhauer M (1926) Entomologische Ergebnisse der schwedischen Kamtchatka-Expedition 1920–1922. Arkiv för Zoologi 18(4): 1–2.
- Bernhauer M, Schubert K (1916) Staphylinidae V. In: Schenkling S (Ed.) Coleopterorum Catalogus Pars 67. Junk, Berlin, 409–498.
- Bogdanov-Katkov NN (1930) Entomology brief tutorial. 2-nd revised and extended edition. Gorizdat, Moscow-Leningrad, 535 pp. [In Russian]
- Boháč J (1980) New or interesting findings of Staphylinidae from Palearctic region (Coleoptera, Staphylinidae). Acta Faunistica Entomologica Musei Nationalis Pragae 16: 85–87.
- Boháč J (1986) Staphylinidae (Coleoptera, Staphylinidae) of the Western and Central Caucasus. Proceedings of the Abkhazian State University, Sukhumi, 184 pp. [In Russian]
- Boháč J (1988) New and little known Staphylininae (Coleoptera, Staphylinidae). Entomological Review 67(3): 549–558. [In Russian]
- Boháč J, Matějíček J, Rous R (2006) Checklist drabčíkovitých (Coleoptera, Staphylinidae) České republiky se zařazením druhů do skupin podle jejich ekologických nároků a citlivosti k antropogenním vlivům a podle stupně ohrožení. http://www.jaroslavbohac.wz.cz/download/checklist_staphylinidae.pdf
- Bolov AP (1969a) On the rove beetles (Coleoptera, Staphylinidae) of Kabardino-Balkaria. Entomological Review 48(3): 511–517. [In Russian]
- Bolov AP (1969b) On the rove beetles (Coleoptera, Staphylinidae) of Kabardino-Balkaria. Entomological Review 48(3): 327–330. [In Russian]
- Bordoni A (1982) Coleotteri stafilinidi raccolti in grotta da Sergio Puddu nella Sardegna centro meridionale. Bollettino della Società Sarda di Scienze Naturali 21: 137–147.
- Bordoni A, Oromi P (1998) Coleoptera Staphylinidae. In: Juberthie C, Decu V (1998) Encyclopaedia Biospeologica, vol. 3. Société de Biospéologie, Bucarest, 1147–1162.

- Brunke AJ, Solodovnikov A (2013). Alesiella gen. n. and a newly discovered relict lineage of Staphylinini (Coleoptera: Staphylinidae). Systematic Entomolog, 38(4): 689–707. https:// doi.org/10.1111/syen.12021
- Brunke AJ, Chatzimanolis S, Schillhammer H, Solodovnikov A (2016) Early evolution of the hyperdiverse rove beetle tribe Staphylinini (Coleoptera: Staphylinidae: Staphylininae) and a revision of its higher classification. Cladistics 32(4): 1–25. https://doi.org/10.1111/cla.12139
- Buhkalo SP, Sergeeva EV, Semenov VB (2012) Rove beetle fauna (Coleoptera, Staphylinidae) of the central part of the southern taiga in West Siberia, Russia. Euroasian Entomological Journal 11(4): 343–353. [In Russian]
- Cai YP, Zhou HZ (2015) Three new species of *Quedius elpenor* group (Coleoptera: Staphylinidae: Staphylinini: Quediina) from China. Zootaxa 3947 (2): 236–250. http://dx.doi.org/10.11646/zootaxa.3947.2.6
- Cameron M (1931) The fauna of British India including Ceylon and Burma Coleoptera Staphylinidae. Taylor and Francis, London, 257 pp.
- Cameron M (1932) The fauna of British India including Ceylon and Burma. Coleoptera. Staphylinidae, Vol. 3. Taylor and Francis, London, 443 pp.
- Chatzimanolis S, Cohen IM, Schomann A, Solodovnikov A (2010) Molecular phylogeny of the mega-diverse rove beetle tribe Staphylinini (Insecta, Coleoptera, Staphylinidae). Zoologica Scripta 39(5): 436 449. https://doi.org/10.1111/j.1463-6409.2010.00438.x
- Chernov YuI, Makarova OL, Penev LD, Khruleva OA (2014) The beetles (Insecta, Coleoptera) of the Arctic fauna. Communication 1. Faunal composition. Zoological journal 93(1): 7–44. https://doi.org/10.7868/S004451341401005X [In Russian]
- Ciceroni A, and Zanetti A (1995) [Genera 47–61, 79–147]. In: Ciceroni A, Puthz V, Zanetti A, Fascicolo 48. Coleoptera Polyphaga III. (Staphylinidae). In: Minelli A, Ruffo S, Posta S La, Checklist delle specie della fauna italiana. Edizioni Calderini, Bologna, 10–14, 19–33.
- Coiffait H (1954) Contribution à la connaissance de la faune cavernicole et endogée du Liban. (Mission H. Coiffait au Liban, 1951). II. Staphylinidés nouveaux. Notes et Mémoires sur le Moyen-Orient 5: 155–162.
- Coiffait H (1955) Biospeologica. LXXV. Mission Henry Coiffait au Liban (1951). Coléoptères cavernicoles et endogés. Archives de Zoologie Expérimentale et Générale 91(4): 1423–436.
- Coiffait H (1961) Le complexe de *Quedius molochinus* (Grav.). Bulletin de la Société d'Histoire Naturelle de Toulouse 96: 47–60.
- Coiffait H (1967) *Quedius* nouveaux ou mal connus. Bulletin de la Société d'Histoire Naturelle de Toulouse 103: 391–424.
- Coiffait H (1969) *Quedius* nouveaux. 5e note sur le genre *Quedius*. Bulletin de la Société d'Histoire Naturelle de Toulouse 105: 44–54.
- Coiffait H (1974) Staphylinides récoltés en Ussuri (Asie Orientale) par SM Khnzorian-Iablokoff. Nouvelle Revue d'Entomologie 4(3): 197–204.
- Coiffait H (1975) Staphylinides nouveaux d'U.R.S.S. récoltés par SM Khnzorian-Iablokoff. Nouvelle Revue d'Entomologie 5(1): 31–37.
- Coiffait H (1977) Note sur quelques *Quedius* et *Heterothops* nouveaux ou mal connus (Coleoptera, Staphylinidae). Nouvelle Revue d'Entomologie 7(2): 133–143.

- Coiffait H (1978) Coléoptères staphylinides de la région paléarctique occidentale III. Sous famille Staphylininae, Tribu Quediini. Sous famille Paederinae, Tribu Pinophilini. Nouvelle Revue d'Entomologie 8(4): 1–364.
- Dedyukhin SV, Nikitsky NB, Semenov VB (2005) Checklist of beetles (Insecta, Coleoptera) of the Udmurt Republic. Euroasian Entomological Journal 4(4): 293–315. [In Russian]
- Dorofeev YuV (2013) The new findings of beetles (Coleoptera) in Tula Province. Eversmannia. Entomological research in Russia and adjacent regions 33: 17–22. [In Russian]
- Dorzhieva OD, Khobrakova LT (2014) Mesofauna in the parks and suburbs of Ulan-Ude. Bulletin of Buryat State University 4(1): 74–77. [In Russian]
- Dorzhieva OD (2015) Mesopedobionts of the environs of Ulan-Ude city. Bulletin of Buryat State University 4: 153–156. [In Russian]
- Duff AG (2012) Checklist of Beetles of the British Isles (2nd edn). Pemberley Books, Iver, 171 pp.
- Eppelsheim E (1878a) Staphylinidae. In: Schneider O, Leder H (1878) Beiträge zur Kenntniss der Kaukasischen Käferfauna. Verhandlungen des naturforschenden Vereines in Brünn 16[1877]: 90–131.
- Eppelsheim E (1878b) Neue Staphylinen. Entomologische Zeitung. Stettin 39: 417–424.
- Eppelsheim E (1886) Neue Staphylinen vom Amur. Deutsche Entomologische Zeitschrift 30: 33–46. https://doi.org/10.1002/mmnd.48018860102
- Eppelsheim E (1887) Neue Staphylinen vom Amur. Deutsche Entomologische Zeitschrift 31: 419–430. https://doi.org/10.1002/mmnd.48018870211
- Eppelsheim E (1889) Neue Staphylinen aus den Kaukasusländern, besonders aus Circassien. Wiener Entomologische Zeitung 8: 11–22. https://doi.org/10.5962/bhl.part.20020
- Eppelsheim E (1892) Zur Staphylinenfauna Turkestan's. Deutsche Entomologische Zeitschrift 2: 321–346. https://doi.org/10.1002/mmnd.48018920111
- Ermakov AI (2003) Coleopterous fauna (Insecta, Coleoptera) of the "Denezhkin Kamen" Nature Reserve. Proceedings of Denezhkin Kamen Nature Reserve (Akademkniga, Ekaterinburg) 2: 79–93. [In Russian]
- Faldermann F (1835) Additamenta entomologica ad faunam Rossicam in itineribus jussu imperatoris augustissimi annis 1827–1831 a Cl. Ménétriés et Szovitz susceptis collecta, in lucem edita. Nouvelle Mémoires de la Société Impériale des Naturalistes de Moscou 4: 1–310.
- Fauvel A (1874) Faune Gallo-Rhénane. Bulletin de la Société Linnéenne de Normandie (2)8: 167–340.
- Fauvel A (1875) Faune Gallo-Rhénane. Catalogue systématique des staphylinides de la Faune Gallo-Rhénane avec l'addition synonymique des espèces européennes, siberiénnes, caucasiques et Mediterranéennes et descriptions nouvelles. Le Blanc-Harde 3, Caen, liv. 6: 1–38.
- Fauvel A (1902) Catalogue des Staphylinides de la Barbarie de la Basse-Égypte et des Iles Açores, Madères, Salvages et Canaries. Revue d'Entomologie 21: 45–189.
- Gamarra P, Rosa JJ, Outerelo R (2011) Quedius (Microsaurus) infuscatus Erichson, 1840 especie euroturánica nueva para la fauna de la Península Ibérica (Coleoptera: Staphylinidae: Staphylininae). Arquivos Entomolóxicos 5: 129–132. http://www.aegaweb.com/arquivos_ entomoloxicos/ae05_2011_gamarra_et_al_quedius_infuscatus_nuevo_pen_iberica.pdf
- Ganglbauer L (1895) Die Käfer von Mitteleuropa. Die Käfer der österreichisch-ungarischen Monarchie, Deutschlands, der Schweiz, sowie des französischen und italienischen Al-

pengebietes. 2. Familienreihe Staphylinoidea. Theil I. Staphylinidae, Pselaphidae. Wien, Carl Gerold's Sohn, 881 pp. https://doi.org/10.1002/mmnd.48018950245

- Ghahari H, Anlas S, Sakenin H, Ostovan H, Havaskary M (2009) Biodiversity of rove beetles (Coleoptera: Staphylinoidea: Staphylinidae) from the Arasbaran biosphere reserve and vicinity, northwestern Iran. Linzer biologische Beiträge 41(2): 1949–1958. https://www. zobodat.at/stable/pdf/LBB_0041_2_1949-1958.pdf
- Goncharov AA, Tiunov AV (2014) Seasonal changes in the trophic structure of the community of forest leaf litter invertebrates. In: Materials of scientific-practical conference "Current trends of the development of specially protected nature territories", dedicated to the 20th anniversary of Polistovsky Nature Reserve, Bezhanicy, Pskov Province, Velikiye Luki, 09–11 October 2014, 42–48. [In Russian]
- Goreslavets IN (2010) On the fauna and ecology of Staphylinidae (Coleoptera, Staphylinidae) of Zhiguli Nature Reserve. Samara Luka: problems of regional and global ecology 19(2): 98–121. [In Russian]
- Goreslavets IN (2014) Rove beetles (Coleoptera, Staphylinidae) inhabitants of freshwater shores of Samara region. Samara Luka: problems of regional and global ecology 23(2): 165–177. [In Russian]
- Goreslavets IN (2016a) Faunistic and ecologic characteristics of myrmecophilic rove beetles (Coleoptera, Staphylinidae) in Samara region. Samara Luka: problems of regional and global ecology 25(3): 133–151. [In Russian]
- Goreslavets IN (2016b) First addition to the rove beetle (Coleoptera, Staphylinidae) fauna and ecology of Krasnosamarsky forest. Samara Luka: problems of regional and global ecology 25(4): 115–122. [In Russian]
- Goreslavets IN, Solodovnikov A, Gildenkov M, Grebennikov K (2002) Rove beetles (Coleoptera, Staphylinidae) of Samara province: subfamilies Omaliinae, Proteininae, Tachyporinae, Habrocerinae, Oxytelinae, Oxyporinae, Steninae, Euaesthetinae, Paederinae and Staphylininae. Entomological Review 81(2): 343–355. [In Russian]
- Grebennikov KA (2001) Fauna and Ecological features of rove beetles (Coleoptera, Staphylinidae) from the Lower Volga Area. Subfamily Staphylininae. Entomological Review 80(3): 603–610. [In Russian]
- Gridelli E (1924) Studi sul genere *Quedius* Stephens (Coleoptera, Staphylinidae). Secondo contributo. Specie della regione Paleartica. Memorie della Società Entomologica Italiana 3(1): 5–112.
- Gridelli E (1938) Studi sul genere *Quedius* Stephens (Coleoptera, Staphylinidae). Bollettino della Società Entomologica Italiana 70: 6–19.
- Grimm B (1845) Die Myrmecophilen in Berlin's nächster Umgebung. Entomologische Zeitung. Stettin 6(5): 131–136.
- Gruntal SYu (2009) Soil mesofauna of taiga brown soils. Eurasian Soil Science 11: 1374–1382. https://doi.org/10.1134/S1064229309110118 [In Russian]
- Gusarov VI (1989). Fauna and ecology of the Crimean Staphylinidae. Subfamilies Metopsiinae, Proteinae, Omaliinae, Piestinae, Tachyporinae, Oxyporinae, Steninae, Paederinae, Xantholininae, Staphylininae. Vestnik Leningradskogo Universiteta 3(17): 3–17. [In Russian]

- Gusarov VI (2001) *Quedius cruentus* (Olivier) (Coleoptera, Staphylinidae), a Palaearctic Species New to North America. The Coleopterists Bulletin 55(3): 374–377. https://doi.org/10.1649/0010-065X(2001)055[0374:QCOCSA]2.0.CO;2
- Hågvar S (1999) Saproxylic beetles visiting sporocarps of *Fomitopsis pinicola* and *Fomes fomentarius*. Norwegian Journal of Entomology 46(1): 25–32. http://www.entomologi.no/ journals/nje/1999-1/abs/NJE_46_Hagvar.pdf
- Herman LH (2001) Catalog of the Staphylinidae (Insecta: Coleoptera). 1758 to the end of the second Millennium. VI. Staphylinine Group (Part 3). Staphylininae: Staphylinini (Quediina, Staphylinina, Tanygnathinina, Xanthopygina), Xantholinini. Staphylinidae: Incertae Sedis fossils, Protactinae. Bulletin of the American Museum of Natural History 265: 3021–3840.
- Heyden L (1880) Catalog der Coleopteren von Sibirien mit Einschluss derjenigen der Turanischen Länder, Turkestans und der chinesischen Grenzgebiete. AW Schade, Berlin, 224 pp.
- Heyden L (1896) Catalog der Coleopteren von Sibirien, mit Einschluss derjenigen des östlichen Caspi-Gebietes, von Turcmenien, Turkestan, Nord-Thibet und des Amur-Gebietes. Nachtrag II. AW Schade, Berlin, 84 pp.
- Hochhuth JH (1849) Die Staphylinen-Fauna des Kaukasus und Transkaukasiens. Bulletin de la Société Impériale des Naturalistes de Moscou 22(1): 18–214.
- Hochhuth JH (1851) Beitraege zur nacheren Kenntniss der Staphylinen Russlands. Enthaltend Beschreibung neuer Genera und Arten, nebst Erläuterungen noch nicht hinlänglich bekannter Staphylinen des russischen Reichs. Bulletin de la Société Impériale des Naturalistes de Moscou 2(3): 3–58.
- Hochhuth JH (1862) Beiträge zur näheren Kenntnis der Staphyliniden Russlands. Bulletin de la Société Impériale des Naturalistes de Moscou 35(3): 1–113.
- Horion A (1965) Faunistik der mitteleuropäischen Käfer. Staphylinidae. 2. Paederinae bis Staphylininae. A Feyel, Überlingen-Bodensee, 10, 335 pp.
- Iljina EV, Khachikov EA (2000) Materials on staphylinidae fauna of Dagestan. Report 2. In: Materials of XIII republican conference "Current problems of ecology and protection of the nature ecosystems in southern regions of Russia and adjacent territories, Krasnodar, 142–145. [In Russian]
- Israelson G (1990) Further notes on the coleopterous fauna of the Azores, with speculations on its origin. Bocagiana 138: 1–8. http://publications.cm-funchal.pt/jspui/bitstream/100/1419/1/Boc138-1990.pdf
- Jacobson GG (1905) Zhuki Rossii i Zapadnoy Evropy. Rukovodstvo k opredeleniyu zhukov. Izdanie AF Devriena, Sankt-Peterburg [Beetles of Russia and Eastern Europe. Guide to identification of beetles. AF Devrien, Saint-Petersburg, 1024 pp. https://doi.org/10.5962/ bhl.title.141879
- Janovsky VM, Baranchikov YuN, Perevoznikova VD, Novikov AP, Hodykina VN (1998) Entomofauna of deciduous forests defoliated by siberian silkworm. Entomological researches in Siberia (Krasnoyarsk, Krasnoyarsk affiliate of Siberian Branch of Russian Academy of Sciences) 1: 33–43. [In Russian]
- Jarrige J (1971) Contribution a la faune de L'Iran. 21. Coléoptères Brachelytra. Annales de la Société Entomologique de France 7(2): 483–502.

- Jeannel R, Jarrige J (1949) Biospeologica. LXVIII. Coléoptères Staphylinides (Première Série). Archives de Zoologie Expérimentale et Générale 86(5): 255–392.
- Jablokov-Khnzorian SM (1961) Coléoptères nouveaux de l'Arménie Soviétique. Notulae Entomologicae 40(4): 140–153.
- Jablokov-Khnzorian SM (1975) Notes on Coleoptera in USSR. Biological Journal of Armenia 28(1): 119. [In Russian]
- Janák J, and Vysoky V (1992) Drabcíci v kupovitych hnízdech mravencu rodu *Formica* v severozápadních Cechách. Fauna Bohemiae septentrionalis 17: 131–145.
- Kascheev VA (1984) To the Staphylinidae (Coleoptera, Staphylinidae) fauna of Ili river downstream. Proceedings of the Kazakh Soviet Socialist Republic Academy of Sciences (Biological series) 1: 24–29. [In Russian]
- Kascheev VA (1985) Distribution of staphylinidae (Coleoptera: Staphylinidae) in floodplains of the middle and downstream of Ili River 2: 42–47. [In Russian]
- Kirshenblat J (1933) Neue und wenig bekannte palaearktische Staphyliniden (Coleoptera). I. Revue d'Entomologie de l'URSS 35: 101–103.
- Kirshenblat J (1965) Rove beetles. In: Identification key to insects of the European part of USS. Part 2. Nauka, Leningrad, 111–156. [In Russian]
- Khachikov EA (1998) Additions to the coleopteran fauna of lower Don river and Northern Caucasus. Rove beetles (Staphylinidae). Part II. PRO I ROIPK, Rostov-on-Don, 49 pp. [In Russian]
- Khachikov EA (2003) New and little known beetles of the Southern European part of Russia and the Caucasus. The Kharkov Entomological Society Gazette 10(1–2): 44–50. [In Russian]
- Khachikov EA (2005) New species of rove-beetles (Coleoptera, Staphylinidae) from the Southern Russia. Caucasian Entomological Bulletin 1(2): 119–122. [In Russian]
- Khachikov EA (2012) Staphylinidae (Coleoptera, Staphylinidae) of Rostov Nature Reserve and adjacent territories. Biodiversity of West Manych river valley. Proceedings of Rostov Nature Reserve 5: 159–177. [In Russian]
- Khachikov EA, Zamotaylov AS, Khomitsky EE (2017) *Quedius dilatatus* (Fabricius, 1787). In: Red Data Book of Krasnodar Territory, Animals, 1st part (3rd edn). Invertebrate animals (Invertebrata), Krasnodar, 213–214. [In Russian]
- Knysh VG, Solodovnikov A (2004) On the complexes of rove-beetles (Coleoptera: Staphylinidae: Staphylinidae and Paederinae) of the fruit orchards and elements of adjacent landscapes in the north-western Ciscaucasia. Euroasian Entomological Journal 3(2): 129–138. [In Russian]
- Kochetova OS, Semenov VB, Zotov VA, Schigel DS (2011) Monitoring of micetobiont insects (Coleoptera) with using kaila's traps [modification of the window trap]. Moscow State University Vestnik, Biology 16(4): 22–25. [In Russian]
- Kolesnikova AA (2008) Beetles (Carabidae, Staphylinidae) of the North Ural. In: Biodiversity, ecological issues of gorny Altai and its neighbouring regions: present, past, and future. Materials of II international Conference, September 22–26 Gorno-Altaysk, 118–121. [In Russian]
- Kolesnikova AA (2012) The structure of herpetobiont communities of Ural. Proceedings of the Institute of Biology of Komi Scientific Centre of the Ural Branch of the Russian Academy of Sciences 4: 2–7. [In Russian]

- Kolesnikova AA (2015) Biodiversity of Coleoptera of strictly protected natural territories of Nenets Auntonomus District]. In: The current state and prospects for the strictly protected natural territories network of the European North and Ural. Materials of reports of the All-Russian Scientific and Practical Conference (Syktyvkar, Komi Republic, Russia, November 23–27), 54–57.
- Kolesnikova AA, Konakova TN (2010) Beetles (Carabidae, Staphylinidae) of the Subpolar Ural. In: Biodiversity, ecological issues of gorny Altai and its neighbouring regions: present, past, and future. Materials of II international Conference, September 20–24, Gorno-Altaysk, 49–52.
- Kolesnikova AA, Molkov OI (2009) Soil fauna of Usinsk. Bulletin of the Institute of Biology of Komi Scientific Centre of the Ural Branch of the Russian Academy of Sciences 6: 12–16. [In Russian]
- Kolesnikova AA, Taskaeva AA (2003) Soil invertebrates of Pechora-Ilych Nature Reserve. Bulletin of Dnipro National University 1(11): 32–37. [In Russian]
- Konakova TN, Kolesnikova AA (2011a) Formation and distribution of assamblages of Carabidae and Staphylinidae at the humidity gradient in spruce forests of Komi Republic. Proceedings of Penza State Pedagogical University by V.G. Belinsky 25: 350–356. [In Russian]
- Konakova TN, Kolesnikova AA (2011b) Formation and distribution of assamblages of Carabidae and Staphylinidae at the humidity gradient in spruce forests of Komi Republic. Proceedings of Samara Scientific Center of the Russian Academy of Sciences 13, 1(4): 1001–1004. [In Russian]
- Konakova TN, Kolesnikova AA (2014) Composition and abundance of some groups of large soil invertebrates in coniferous forests of the taiga zone in the Komi Republic. In: "Ecological problems of the Northern Regions and ways for their solution". Materials of the fifth All-Russian conference with foreign participants in 3 parts. Institute of the North Industrial Ecology Problems of the North of the Kola Science Center of the Russian Academy of Sciences, June 23–27. Part 1, 163–166.
- Konakova TN, Kolesnikova A (2017) Beetles (Coleoptera) of the National State Reserve "Yugyd-Va" (Komi Republic). Vestnik Insituta biologii Komi NC UrO RAN.
- Bulletin of the Institute of Biology of Komi Scientific Centre of the Ural Branch of the Russian Academy of Sciences, 1: 25–35. [In Russian]
- Korge H (1961) *Quedius subunicolor* n. sp. aus Nordeuropa (Coleoptera: Staphylinidae). Mitteilungen der Deutschen Entomologischen Gesellschaft 20: 81–83.
- Korge H (1962) Beiträge zur Kenntnis der palaearktischen Staphyliniden (Coleoptera). Reichenbachia 1: 149–154.
- Korge H (1964) Eine neue Quedius-Art aus Österreich (Coleoptera, Staphylinidae). Reichenbachia 2(53): 179–181.
- Korge H (1971) Über einige *Quedius*-Arten aus dem Iran (Coleoptera, Staphylinidae). Entomologische Blätter für Biologie und Systematik der Käfer 67(1): 9–20.
- Koryakin AS, Moskvicheva LA, Shutova EV (2004) Strictly protected biological species in the Kandalaksha State Nature Reserve. The Chronicle of Nature by the Kandalaksha Reserve for 2003 (Annual report) 1: 57–89. [In Russian]

- Kozodoi EM (1982) Ecological features of the rove beetle communities at initial stages of plant succession in Moscow Region. In: Anthropogenic Influence on the soil fauna, Moscow, 68–76.
- Koval AG (1961) Fauna of the Villyburunskaya cave in Crimea. Caves: Interuniversity collection of scientific papers, 129–134. [In Russian]
- Kovalev AV, Kovalenko YaN, Kryukov IV, Marusov AA, Potanin DV, Sazhnev AS (2011) Interesting and new records of beetles (Coleoptera) for the Saratov Province. Eversmannia 27–28: 56–61. [In Russian]
- Krasnobaev TuP, Isaev AYu, Lybvina IV, Gusarov VI, Tilli AS (1992) Invertebrate fauna of Zhiguli. Bulletin of Samarskaya Luka National Reserve 2: 141–176. [In Russian]
- Kraatz G (1859) Die Staphylinen-Fauna von Ostindien, insbesondere der Insel Ceylan. Archiv für Naturgeschichte 25(1): 1–196. https://doi.org/10.5962/bhl.title.66002
- Kryzhanovsky OL, Belousov IA, Kabak II (1995) A Checklist of the Ground-Beetles of Russia and Adjacent Lands (Insecta, Coleoptera, Carabidae). Pensoft Publishers, Sofia, 271 pp.
- Legner EF, and Moore I (1977) Staphylinidae from under bark and at sap of trees, a preliminary survey of species possibly beneficial to forestry (Coleoptera). The Great Lakes Entomologist 10(4): 173–177.
- Lobkova LE, Semenov VB (2015) Staphylinidae (Coleoptera, Staphylinidae) of Kronotsky Reserve and adjacent territories (2nd edn). Proceedings of Kronotsky Nature Reserve 4: 119–128. [In Russian]
- Lobkova LE, Semenov VB (2017) To the study of rove beetle fauna (Coleoptera, Staphylilidae) of Commander Islands. In: Conservation of biodiversity of Kamchatka and coastal waters: Materials of the XVIII international scientific conference, dedicated to the 70th anniversary of PA Khomentovsky's, November 15–16. Kamchatpress, Petropavlovsk-Kamchatsky, 335–339. [In Russia]
- Lopatina AA (2014) Species composition of leaf litter mesofauna of Tes river upper stream valley. In: Abstracts of XVIII international scientific conference of students and young researchers "Ecology of South Siberia and adjacent territories". Abakan, November 26–28, 73–74. [In Russian]
- Lucas PH (1846) Histoire naturelle des animaux articulés. Deuxième partie. Insectes. Exploration scientifique de l'Algérie. Sciences Physiques. Zoologie. 2: 1–590.
- Lucht WH (1987) Die Käfer Mitteleuropas. Katalog. Goecke and Evers, Krefeld, 342 pp.
- Mannerheim von CG (1830) Précis d'un nouvel arrangement de la famille des brachélytres de l'ordre des insectes coléoptères. Saint-Petersburg, 87 pp.
- Mannerheim von CG (1831) Précis d'un nouvel arrangement de la famille des brachélytres de l'ordre des insectes coléoptères. Mémoires présentés a L'Académie Impériale des Sciences de Saint-Pétersbourg 1: 415–50l.
- Matveev VA (2011) Soil mesofauna of mixed spruce forest and its changes caused by logging and tree species rotation. Scientific Papers of the State Nature Reserve "Bolshaya Kokshaga" 5, 208–235. [In Russian]
- Ménétriés E (1832) Catalogue raisonné des objets de zoologie recueillis dans un voyage au Caucase et jusqu'aux frontières actuelles de la Perse entrepris par ordre de SM l'Empereur.

L'Académie Impériale des Sciences, St. Petersbourg, 271 pp. https://doi.org/10.5962/bhl. title.63878

- Miroshnikov AI (2018) Review of protected species of Sochi National Park. 35 years anniversary of the Sochi National Park. Proceeding of the Sochi National Park 12: 338–391. https://www.zin.ru/Animalia/Coleoptera/pdf/miroshnikov_2018_review_protected_species_of_sochi_park.pdf [In Russian]
- Münster T (1921) To nye Staphylinider (Coleopt.) fra det nordligste Norge. Norsk Entomologisk Tidsskrift 1(1): 55–58.
- Nikitsky NB, Schigel DS (2004) Beetles in polypores of the Moscow region: checklist and ecological notes. Entomologica Fennica 15(1): 6–22.
- Nordmann A (1837) Symbolae ad monographiam staphylinorum. Ex Academiae Caesareae Scientiarum 4: 1–167. https://doi.org/10.5962/bhl.title.144129
- Nowosad A (1990) Staphylinidae (Coleoptera). Gniazd kreta *Talpa europaea* L. w Polsce. Universytet im. Adama Mickiewicza w Poznaniu. Seria Zoologia 15: 1–254.
- Olshvang VN (1992) Structure and dynamics of the Insect population of the South Yamal. Nauka, Ekaterinburg, 104 pp. [In Russian]
- Osella G, Zanetti A (1975) La coleotterofauna dei nidi di *Talpa europaea* L. nell'Italia settentrionale a nord del fiume Po. Bollettino di Zoologia agraria e di Bachicoltura (2), 12(1974): 41–200.
- Outerelo R, Gamarra P, Salgado JM (1998) Los Staphylinidae (Coleoptera) cavernicolas del noroeste de la Peninsula Iberica (I). Mémoires de Biospéologie 25: 111–137.
- Özgen İ, Khachikov EA, Örgel S (2016) Some additional notes on the genus *Quedius* Stephens, 1829 (Coleoptera: Staphylinidae: Staphylininae) fauna of Turkey. Munis Entomology & Zoology 1(2): 619–621.
- Owen JA (1999) Suburban gardens in south-west London as homes for subterranean beetles. The Entomologist's Record and Journal of Variation 111: 11–19.
- Owen JA (2000) Coleoptera occurring underground at the roots of old trees. Entomologist's Gazette 51: 239–256.
- Palm T (1962) Bidrag till kännedomen om svenska skalbaggars biologi och systematik. Entomologisk Tidskrift 83: 185–198.
- Palm T (1963) Svensk Insekfauna. 9. Skalbaggar. Coleoptera. Kortvingar: Fam. Staphylinidae. Unterfam. Paederinae, Staphylininae. Häfte 3. Almquist and Wiksells, Uppsala, 168 pp.
- Palm T (1973) Quedius (Microsaurus) lundbergi n. sp. (Coleoptera, Staphylinidae). Entomologisk Tidskrift 93(4): 183–185.
- Pavlov EE (2002) Contribution to the fauna of rove beetles (Coleoptera, Staphylinidae) of Novosibirsk Oblast. Euroasian entomological journal 1(1): 67–269. [In Russian]
- Pavlov EE (2005) The rove-beetles (Coleoptera, Staphylinidae) of the West Siberian foreststeppe zone. Euroasian entomological journal 4(3): 223–230. [In Russian]
- Pirugin VS (2010) Fauna of rove beetles (Coleoptera, Staphylinidae) of the Southern Meshchera. Zoological journal 89(3): 280–286. [In Russian]
- Poppius B (1908) Weitere Beiträge zur Kenntnis der Coleopteren-Fauna des Nordöstlichen Europäischen Russlands. Acta Societatis Pro Fauna et Flora Fennica 31(6): 1–30.

- Poppius B (1909) Beiträge zur Kenntnis der Coleopteren-Fauna des Lena-Thales in Ost-Sibirien. Öfversigt af Finska Vetenskaps-Societetens Förhandlingar (A) 51(4): 1–53.
- Potockaja AV (1967) Key to the larvae of Staphylinidae of the European part of the USSR. USSR Academy of Scinces, publisher "Nauka", Moscow, 120 pp. [In Russian]
- Psarev AM (2015) Preliminary data of herpetobiont beetle fauna of Sokolovsky Reserve. Bulletin of Altai science 1: 236–239. [In Russian]
- Pushkin SV (2015) New records of necrophilous rove-beetles (Coleoptera, Staphylinidae) from the southern regions of the European part of Russia. Euroasian Entomological Journal 14(4): 385–389. [In Russian]
- Pushkin SV (2016) New data on distributions of carrion-dwelling rove beetles (Coleoptera: Staphylinidae) from South Russia and the Caucasus. Youth Scientific Herald 2: 69–79. [In Russian]
- Pushkin SV, Maksimova AS (2014) Some data on the rove beetle fauna (Coleoptera, Staphylinidae) in the vicinity of Stavropol (Stavropol Territory). The way of science 4: 33–34. [In Russian]
- Pushkin SV, Minav DM (2015) Rove beetle fauna (Coleoptera, Staphylinidae) of Stavropol area (Stavropol Krai). Science and world 9(25), I: 35–36. [In Russian]
- Reitter E (1888) Coleopteren aus Circassien gesammelt von Hans Leder im Jahre 1887. Wiener Entomologische Zeitung 7: 143–156. https://doi.org/10.5962/bhl.part.27359
- Reitter E (1909) Fauna Germanica. Die Käfer des Deutschen Reiches. Nach der analytischen Methode bearbeitet 2: 1–392.
- Rosa P, Proshchalykin MY, Lelej AS, Loktionov VM (2017) Contribution to the Siberian Chrysididae (Hymenoptera). Part 1. Far Eastern Entomologist 341: 1–44. https://doi. org/10.25221/fee.341.1
- Roubal J (1911) Koleopterologické vy´sledky mé cesty na Kavkaz v c`ervenci r. 1910. Quid novi de Coleopterorum Caucasi ad orientem vergentis fauna in meo itinere Julio mense anni 1910 suscepto cognoverim. Časopis České společnosti entomologické 8: 1–18.
- Roubal J (1914) Zwei neue Staphyliniden aus dem paläarktischen Gebiete. Entomologische Mitteilungen 3(6): 164–166. https://doi.org/10.5962/bhl.part.5082
- Roubal J (1929) Vier neue Coleopteren aus SSSR. Entomologische Blätter 25(1): 46-48.
- Roubal (1941) Klíč druhů rodu *Quedius* Steph. z podrodu *Microsaurus* sensu Gridelli 1924 ze střední Evropy v pojetí Ganglbauerově a jejich ekologie. Entomologické Listy 4: 121–131.
- Ruchin AB (2015) The second contribution to the entomofauna of the Mordovian State Nature Reserve. Proceedings of the PG Smidovic Mordovian State Nature Reserve 13: 351–398. [In Russian]
- Ruchin AB (2017) The third contribution to the entomofauna of the Mordovian State Nature Reserve. Proceedings of the PG Smidovic Mordovian State Nature Reserve 19: 161–181. [In Russian]
- Ryabukhin AS (1999) A catalogue of rove beetles (Coleoptera: Staphylinidae exclusive of Aleocharinae) of the northeast of Asia. Pensoft Publishers, Sofia-Moscow, 137 pp.
- Ryabukhin AS (2008) Zoogeographical Characteristics of the Rove Beetle Fauna (Insecta: Coleoptera: Staphylinidae) of Kamchatka. Bulletin of the North-East Scientific Center, Far Eastern Branch of Russian Academy of Sciences 4: 96–100. [In Russian]

- Ryabukhin AS (2010) Contribution to the study of the rove beetle fauna (Coleoptera, Staphylinidae) of Korykia (Kamchatka). Bulletin of the North-East Scientific Center, Far Eastern Branch of Russian Academy of Sciences 3: 71–77. [In Russian]
- Rybalov L, Rossolimo T, Block W (2000) Temperature adaptations of terrestrial arthropods of the Yenisey Region of Siberia (Asian Ecological Transect). USDA Forest Service Proceedings RMRS-P-14: 57–61.
- Sahlberg J (1876) Enumeratio coleopterorum brachelytrorum Fenniae. I. Staphylinidae. Acta Societatis pro Fauna Flora Fennica 1: 1–248.
- Sahlberg J (1880) Bidrag till Nordvestra Sibiriens Insektfauna. Coloeptera. Insamlade under Expeditionerna till obi och Jenessej 1876 och 1877. I. Cicindelidae, Carabidae, Dytiscidae, Hydrophilidae, Gyrinidae, Dryopidae, Georyssidae, Limnichidae, Heteroceridae, Staphylinidae och Micropeplidae. Kongl. Svenska Vetenskaps-Akademiens Handlingar 17(4): 1–115.
- Salnitska M, Solodovnikov A (2018a) Hypogean presumably sister species Quedius repentinus sp. n. from Altai and Q. roma from Sikhote-Alin (Coleoptera: Staphylinidae): a disjunct distribution or poorly sampled Siberia? Zootaxa, 4394, 1: 095–104. https://doi. org/10.11646/zootaxa.4394.1.5
- Salnitska M, Solodovnikov A (2018b) Revision of the *Quedius* fauna of Middle Asia (Coleoptera, Staphylinidae, Staphylininae). Deutsche Entomologische Zeitschrift 65(2): 117–159. doi 10.3897/dez.65.27033
- Samin N, Zhou H, Imani S (2011) Iranian rove beetles (Coleoptera: Staphylinidae). Amurian zoological journal 3(2): 128–162.
- Savelieva LYu, Dolgin MM (2009) Structure of the beetle (Insecta, Coleoptera) fauna of pine groves with respect to the age after forest fires. Proceedings of the Samara Scientific Center of the Russian Academy of Sciences 11: 1–4. [In Russian]
- Sazhnev AS, Khalilov ES (2015) Materials to the fauna of nidicolous beetles (Insecta: Coleoptera) of Saratov region. Entomological and parasitological studies in the Volga region 12: 151–153. [In Russian]
- Scheerpeltz O (1933) Staphylinidae VII. Pars 129. Supplementum 1. Coleopterorum Catalogus: 989–1500.
- Schillhammer H (2009). Notes on some West Palaearctic Staphylinini, with description of a new species from Spain. Koleopterologische Rundschau 79: 97–116.
- Schülke M (2004) Zur Taxonomie der Tachyporinae (Coleoptera: Staphylinidae) Typenrevision, Typendesignation, Neukombinationen, Untergattungszuordnungen, Nomina nova und neue Synonymien. Linzer Biologische Beiträge 36(2): 919–1000.
- Schülke M, Smetana A (2015) Staphylinidae, 304–1134. In: Löbl I, Löbl D (Eds) Catalogue of Palaearctic Coleoptera.Volume 2. Hydrophiloidea–Staphylinoidea, Revised and updated edition. Brill, Leiden, Boston, 1702 pp.
- Seidlitz G (1875) Fauna Baltica. Die Käfer (Coleoptera) der Ostseeprovinzen Russlands.. Dorpater Naturforscher-Gesellschaft, Dorpat, 560 pp.
- Semenov VB (2009) An annotated checklist of beetles (Insecta, Coleoptera) of Central Meshchera. KMK Scientific Press Ltd, Moscow, 189 pp. [In Russian]
- Semenov VB (2010) An annotated checklist of beetles (Coleoptera) of Central Meshchera. Addition 1. Eversmannia, Entomological research in the Russia and adjacent regions 23–24: 26–29. [In Russian]

- Semenov VB (2017) Contribution to the knowledge of Staphylinid beetles (Coleoptera, Staphylinidae) of the Mordovia Reserve. Proceedings of the PG Smidovic Mordovian State Nature Reserve 18: 190–205. [In Russian]
- Semenov VB, Egorov LV (2009) Contribution the knowledge of Staphylinid beetles (Coleoptera, Staphylinidae) of the Chuvash Republic. Report 1. Scientific proceedings of the State Nature Reserve "Prisursky" 22: 56–57. [In Russian]
- Semenov VB, Egorov LV (2016) Some data about the rove beetles (Coleoptera, Staphylinidae) of Nature Reserve "Prisursky". Report 1. Scientific proceedings of the State Nature Reserve "Prisursky" 3: 141–150. [In Russian]
- Semenov VB, Bastrakov AI, Vorobyeva IG, Rybalov LB (2013) On the (Coleoptera, Staphylindae) fauna in the Bolshaya Kokshaga river valley (the Republic of Mari El). Scientific Papers of the State Nature Reserve "Bolshaya Kokshaga". Issue 5. Yoshkar-Ola: Mari State University 6: 282–311. [In Russian]
- Semenov VB, Egorov LV, Vinogradova EYu (2015) Annotated checklist of the rove beetles of the Chuvash Republic. Novoe vremya, Cheboksary, 146 pp. [In Russian]
- Semionenkov OI, Semenov VB, Gildenkov MYu (2015) Rove beetles (Coleoptera: Staphylinidae) of the West of the European part of Russia (except subfamilies Pselaphinae, Scydmaeninae and Scaphidiinae). Universum, Smolensk, 392 pp. [In Russian]
- Shavrin A (1998) To the knowledge of rove beetle fauna (Coleoptera, Staphylinidae) of Baikal region. In: Entomological problems of Baikal Siberia. Proceedings of the Regional Conference, December 23–24, 1997. Nauka, Novosibirsk: 81–86.
- Shavrin AV (2000) To the knowledge of rove beetle fauna (Coleoptera, Staphylinidae) from southern parts of Buryatiya and Chita district. Problems of Taxonomy, Ecology and Toxicology of Invertebrates. Irkutsk State University, Irkutsk: 73–79. [In Russian]
- Shavrin AV (2001) To the knowledge of staphylinid beetle fauna (Coleoptera, Staphylinidae) of south Cisbaikalia. Biodiversity of the Baikal region. Proceedings of the Biology and Soil Department of the Irkutsk State University, 5: 80–96. [In Russian]
- Shavrin AV (2009) Impact of industrial pollutions on forest communities of rove beetles (Coleoptera, Staphylinidae) in Shelekhov region of Irkutsk oblast. Contemporary Problems of Ecology 2(1): 40–45. [In Russian] https://doi.org/10.1134/S199542550901007X
- Shavrin AV, Anischenko AV (1997) Myrmecophilous beetles of Cis- and Transbaikalia. In: [Students and scientific and technical progress: contributions of young scientists of Irkutsk State University to the 60th anniversary of Irkutsk academic branch, 52 pp.
- Shavrin AV, Shilenkov VG, Veinberg IV (1999) Fauna and ecology of Staphylinidae (Coleoptera) on the Northern slope of Khamar-Daban in the Southern Cisbaicalia. Biodiversity of the Baikal region. Proceedings of the Biology and Soil Department of the Irkutsk State University 1: 26–42. [In Russian]
- Shavrin AV, Shilenkov VG, Gizatullin AA (2001) Beetles (Insecta, Coleoptera) of the Vitimsky nature reserve and adjacent territories. Biodiversity of the Baikal region. Proceedings of the Biology and Soil Department of the Irkutsk State University, 5: 100–107. [In Russian]
- Shibata Y (1984) Provisional check list of the family Staphylinidae of Japan. IV. (Insecta: Coleoptera). Annual Bulletin of the Nichidai Sanko 22: 79–141.
- Shibata Y, Maruyama M, Ôhara M (2006) The Subfamily Staphylininae (Coleoptera, Staphylinidae) in the Kuril Archipelago. Bulletin of the Hokkaido University Museum 3: 151–159.

- Shilov VF (1975) Beetles of the subfamily Staphylininae (Coleoptera, Staphylinidae) from the Komi ASSR. Entomological Review 54(2): 374–377. [In Russian]
- Shulaev NV, Bogdanov AV (2008) Rove beetles (Coleoptera, Staphylinidae) fauna of Kazan City. Proceedings of Kazan University. Series Natural sciences 150(1): 121–125. [In Russian]
- Silfverberg H (1992) Enumeratio Coleopterorum Fennoscandiae, Daniae, et Baltiae. Helsingfors Entomologiska Bytesförening, Helsingfors, 94 pp.
- Sinev SYu (2008) Catalogue of the Lepidoptera of Russia. KMK Scientific Press, Saint-Petersburg–Moscow, 424 pp. [In Russian]
- Smetana A (1958) Fauna ČSR. Svazek 12. Drabčíkovití–Staphylinidae. I. Staphylininae. (Řád: Brouci–Coleoptera). Českosolvenské Akademie Věd, Praha, 435 pp.
- Smetana A (1962) Bestimmungstabelle der mitteleuropäischen Arten der Gattung Quedius Stephens (Coleoptera, Staphylinidae). Entomologische Blätter für Biologie und Systematik der Käfer 58(3): 133–155.
- Smetana A (1963) Beitrag zur Kenntnis der Staphyliniden-Fauna der Mongolei (Coleoptera, Staphylinidae). Acta Entomologica Musei Nationalis Pragae 35: 291–302.
- Smetana A (1965) Staphylinini und Quediini von Canada und Alaska (Col. Staphylinidae). Acta Universitatis Lundensis. Sectio II. 13: 1–18.
- Smetana A (1967) Wissenschaftliches Ergebnis der zoologischen Expedition des Nationalmuseum in Prag nach der Türkei. Coleoptera-Staphylinidae, Subfamily Staphylininae. Acta Entomologica Musei Nationalis Pragae 37: 551–564.
- Smetana A (1971) Revision of the tribe Quediini of America north of Mexico (Coleoptera: Staphylinidae). Memoirs of the Entomological Society of Canada 79: vi + 1–303. https:// doi.org/10.4039/entm10379fv
- Smetana A (1975) Ergebnisse der zoologischen Forschungen von Dr. Z. Kaszab in der Mongolie. 340. Staphylinidae IV. Unterfamilien Omaliinae bis Staphylininae (Coleoptera). Acta Zoologica Academiae Scientiarum Hungaricae 21: 153–179.
- Smetana A (1976) New species and remarks on Siberian *Quedius* (Coleoptera: Staphylinidae). Notulae Entomologicae 56: 21–28.
- Smetana A (1978a) Revision of the tribe Quediini of America north of Mexico (Coleoptera: Staphylinidae). Supplementum 4. The Canadian Entomologist 110: 815–840. https://doi. org/10.4039/Ent110815-8
- Smetana A (1978b) Remarks on some Siberian *Quedius* (Coleoptera, Staphylinidae). Entomologische Blätter 74(1–2): 84–88.
- Smetana A (1990) Revision of the tribe Quediini of America North of Mexico (Coleoptera: Staphylinidae). Supplementum 6. The Coleopterists Bulletin 44(1): 95–104.
- Smetana A (1993) Staphylinidae. In: J. Jelínek, Checklist of Czechoslovak Insects IV (Coleoptera). Folia Heyrovskyana. Supplementum 1. Vít Kabourek, Praha, 47–50.
- Smetana A (1995) Taxonomic and faunistic contributions to the knowledge of Palaearctic Quediina (Coleoptera, Staphylinidae, Staphylinini). Elytra 23(1): 77–88.
- Smetana A (1998) Taxonomic and faunistic contributions to the knowledge of Palaearctic Quediina (Coleoptera, Staphylinidae, Staphylinini). Part 2. Elytra, Tokyo 25(1): 115–128.
- Smetana A (2003) Quedius (Quedius) sundukovi (Coleoptera, Staphylinidae, Staphylinini, Quediina), an Interesting New Species from the Russian Far East. Elytra, Tokyo 31(1): 189–193.

- Smetana A, Shavrin AV (2018) Contribution to the knowledge of the genus *Quedius* Stephens, 1829 of Siberia and Russian Far East (Coleoptera: Staphylinidae: Staphylinini: Quediina). Linzer biologische Beiträge 0050(1): 825–836.
- Solodovnikov A (1998) Fauna of rove beetles (Coleoptera, Staphylinidae) of the North-Western Caucasus. Subfamilies Staphylininae, Xantholininae, Paederinae, Steninae and Oxyporinae. Entomological Review 77(2): 331–354. [In Russian]
- Solodovnikov A (2002a) Taxonomy and faunistics of some species of *Quedius* Stephens, 1829 from the Caucasus and Asia Minor (Coleoptera: Staphylinidae). Koleopterologische Rundschau 72: 137–158.
- Solodovnikov AY (2002b) A remarkable pair of syntopic nidicolous sibling species of *Quedius* Stephens, 1829 from the Caucasus (Coleoptera: Staphylinidae: Staphylininae). Russian Entomological Journal 11(3): 265–272. [In Russian]
- Solodovnikov A (2004) Taxonomy and faunistics of some West Palearctic *Quedius* Stephens subgenus *Raphirus* Stephens (Coleoptera: Staphylinidae). Koleopterologische Rundschau 74: 221–243. https://www.zobodat.at/pdf/KOR_74_2004_0221-0243.pdf
- Solodovnikov A (2012a) Rove beetle subtribes Quediina, Amblyopinina and Tanygnathinina: systematic changes affecting Central European fauna (Coleoptera, Staphylinidae, Staphylinini). ZooKeys, 162: 25–42. https://doi.org/10.3897/zookeys.162.2361
- Solodovnikov A (2012b) Staphylininae: Staphylinini: Quediina in: Assing V, Schülke M (2012): Freude-Harde-Lohse-Klausnitzer - Die Käfer Mitteleuropas. Band 4. Staphylinidae I. Zweite neubearbeitete Auflage. - Heide1berg: Spektrum Akademischer Verlag, i-xii, 1–560: 451–484.
- Solodovnikov A, Hansen AK (2016) Review of subterranean Quedius, with description of the first hypogean species from the Russian Far East (Coleoptera: Staphylinidae: Staphylinini). Zootaxa 4170(3): 475–490. https://doi.org/10.11646/zootaxa.4170.3.3
- Sörensson M (1996) Sydsvenska kortvingar (Coleoptera: Staphylinidae) ur ett naturvårdsperspektiv: 1. *Quedius truncicola*. Entomologisk Tidskrift 117: 11–22.
- Strassen R (1957) Zur Oekologie des Velleius dilatatus Fabricius, eines als Raumgast bei Vespa crabro Linnaeus lebenden Staphyliniden (Insecta, Coleoptera). Zeitschrift für Morphologie und Ökologie der Tiere 46(3): 243–292. https://doi.org/10.1007/BF00383800
- Striganova BR, Porjadina NM (2005) Soil animal population in boreal forests of West-Siberian Plain. KMK Scientific Press Ltd, Moscow, 234 pp.
- Sushchev DV, Babenko AS, Efimov DA, Lukyantsev SV (2015) On studying the biodiversity of invertebrate animals in "Karakansky" wildlife reserve (Kemerovo region). Bulletin of Kemerovo State University 61(2): 30–35. [In Russian]
- Tikhomirova AL (1973) Morphoecological features and phylogeny of the Staphylinidae with a catalog of the fauna of the USSR. Nauka, Moscow, 191 pp. [In Russian]
- Toleutaev SS, Kaman U (2015) To the fauna of stratobiont staphylinids of Saur Mountain Ridge (Eastern Kazakhstan). In: Abstracts of scientific communications from the international conference, December 30: in 8 parts. Part 1, AR-Consalt, Moscow, 41–45. [In Russian]
- Tottenham CE (1948) A revision of the British species of *Arphirus* Tottenham (subgenus of *Quedius* Stephens) (Coleoptera, Staphylinidae). The Entomologist's Monthly Magazine 84: 241–258.

- Troshkova IYu, Troshkov NYu (2014) Population composition of ground invertebrates in mixed forests of Priokskaya terrace. Natural and mathematical sciences in the modern world 15: 178–187. [In Russian]
- Troshkov NYu, Nikitsky NB (2015) The new data on Syntomus obscuroguttatus (Duftschmid, 1812) and Choleva lederiana Reitter, 1902 (Coleoptera: Carabidae, Leiodidae), the first record in Moscow Region of Russia. Caucasian Entomological Bulletin 11(2): 279–286. [In Russian] https://doi.org/10.23885/1814-3326-2015-11-2-279-286
- Turbanov IS, Palatov DM, Golovatch SI (2016) The present state of the art of biospeleology in Russia and the countries of the former Soviet Union: A review of the cave (endogean) invertebrate fauna. 2. Arachnida – Acknowledgments 1. Zoological journal 95(11): 1283– 1304. [In Russian]
- Uhova NL (2001) Structure and abundance of leaflitter mesofauna in native and secondary biotops of Visim Nature Reserve. In: Research of standard natural complexes of Ural. Materials of scientific conference dedicated to 30th anniversary of Visim Nature Reserve. Ekaterinburg, Ekaterinburg, 409–439.
- Veselova EM, Ryvkin AB (1991) On the fauna and ecology of Staphylinidae (Coleoptera) of Yenissey taiga In :Biological resources and biocenoses Yenissey taiga. Institute of Animal Morphology and Ecology of USSR Academy of Sciences. Moscow, 178–199.
- Vinogradova EYu, Egorov LV, Semenov VB (2010) Materials for the knowledge of rove beetles (Coleoptera, Staphylinidae) of the Chuvash Republic. Report 2. Scientific proceedings of the State Nature Reserve "Prisursky" 25: 10–18.
- Voitenkova NN (2016) Species traits of the fungi-associated Staphylinidae in the natural and anthropogenic landscapes of Smolensk city. Nature and society: in search of harmony 2: 33–37. [In Russian]
- Wojas T (2006) Nowe stanowiska kusakowatych (Coleoptera: Staphylinidae: Xantholininae, Staphylininae, Tachyporinae) w południowej Polsce. Wiadomości Entomologiczne 25(4): 219–224.
- Zagidullijana AT, Andreeva SV, Bublichenko AG, Bublichenko YuN, Glushkovskaya NB, Knize AA, Rozhdestvenskiy SYu (2010) Results of the study of biological diversity on the territory of Pskov model forest. Green Forest, Saint-Petersburg, 111 pp.
- Zhao ZY, Zhou HZ (2015) Phylogeny and taxonomic revision of the subgenus *Velleius* Leach (Coleoptera: Staphylinidae: Staphylininae). Zootaxa 3957(3): 251–276. http://dx.doi. org/10.11646/zootaxa.3957.3.1
- Zinchenko VK (2003) The coprophilous and nidicolous species of Coleoptera from marmot burrows in Kemerovo Oblast. Euroasian Entomological Journal 2(4): 279–280. [In Russian]