



A quarter of a century succession of epigaeic beetle assemblages in remnant habitats in an urbanized matrix (Coleoptera, Carabidae)

Kamal J.K. Gandhi¹, Marc E. Epstein², Jessica J. Koehle³, Foster F. Purrington⁴

I Daniel B. Warnell School of Forestry and Natural Resources, The University of Georgia, Athens, Georgia, 30602, USA 2 California Department of Food and Agriculture, Plant Pest Diagnostics Branch, 3294 Meadowview Road, Sacramento, California, 95832, USA 3 City of Eagan, 3830 Pilot Knob Road, Eagan, Minnesota, 55122, USA 4 The Ohio State University, Department of Entomology, Room 400 Aronoff Laboratories, 318 West 12th Avenue, Columbus, Ohio, 43201, USA

Corresponding author: Kamal J.K. Gandhi (kgandhi@warnell.uga.edu)

Academic editor: Terry Erwin | Received 23 August 2011 | Accepted 25 August 2011 | Published 16 November 2011

Citation: Gandhi KJK, Epstein ME, Koehle JJ, Purrington FF (2011) A quarter of a century succession of epigaeic beetle assemblages in remnant habitats in an urbanized matrix (Coleoptera, Carabidae). In: Erwin T (Ed) Proceedings of a symposium honoring the careers of Ross and Joyce Bell and their contributions to scientific work. Burlington, Vermont, 12–15 June 2010. ZooKeys 147: 667–689. doi: 10.3897/zookeys.147.1954

Abstract

We studied the long-term (23-24 years) species turnover and succession of epigaeic beetle assemblages (Coleoptera: Carabidae, incl. Cicindelinae) in three remnant habitats [cottonwood (Populus spp.) and oak (Quercus spp.) stands, and old fields] that are embedded within highly urbanized areas in central Minnesota. A total of 9,710 beetle individuals belonging to 98 species were caught in three sampling years: 1980, 1981 and 2005 in pitfall traps in identical locations within each habitat. Results indicate that there were 2-3 times greater trap catches in 2005 than in 1980 (cottonwood and oak stands, and old fields) and 1.4-1.7 times greater species diversity of beetles in 2005 than in the 1980-1981 suggesting increased habitat association by beetles over time. Although there were no significant differences in catches between 2005 and 1981 (only cottonwood stands and old fields), there was a trend where more beetles were caught in 2005. At the species-level, 10 times more of an open-habitat carabid species, Cyclotrachelus sodalis sodalis LeConte, was caught in 2005 than in 1980. However, trap catches of five other abundant carabid species [Pterostichus novus Straneo, Platynus decentis (Say), P. mutus (Say), Calathus gregarius (Say), and Poecilus lucublandus (Say)] did not change indicating population stability of some beetle species. These remnant habitats were increasingly colonized by exotic carabid species as Carabus granulatus granulatus Linneaus, Clivina fossor (Linneaus) and P. melanarius (Illiger), that were trapped for the first time in 2005. Species composition of epigaeic beetles was quite distinct in 2005 from 1980 with 39 species reported for the first time in 2005, indicating a high turnover of assemblages. At the habitat-level, greatest species diversity was in cottonwood stands and lowest was in old fields, and all habitat types in 2005 diverged from those in 1980s, but not cottonwood stands in 1981. As our sampled areas are among some of the last remnants of the original oak savanna habitats in central Minnesota, we hypothesize that conservation of these sites may be critical to maintaining epigaeic beetle assemblages under increased urbanization pressure.

Keywords

Beetles, Carabidae, Cicindelinae, Coleoptera, Minnesota, remnant habitats, succession, urbanization

Introduction

Long-term forest succession deals with directional changes in communities (species abundance, diversity, and composition) within a specific physiographic context over time. Emphasis has been placed on understanding the rather early and contrasting changes in patterns and mechanisms of primary (e.g., during volcanic and glacial activity, and landslides), and secondary (e.g., following wild or prescribed fire) succession (Chapin et al. 1994). Post disturbance successional changes is well documented for plants (Bazzaz 1979; Denslow 1980), herbivorous insects (Torres 1992; Pascarella 1998), other animal species (Johnston and Odum 1956), and are also emerging for the more cryptic predatory insects (Holliday 1991; Work et al. 2004). However, less emphasis has been placed on forest succession occurring, perhaps more slowly, in mature forest stands and stable grassland landscapes, and this is especially true for remnants of native ecosystems in urban areas increasingly exposed to invasive and synanthropic species brought by urbanization and globalization.

Relatively undisturbed, undeveloped, green, or remnant areas embedded within major urban developments have become progressively rare and fragmented on the North American landscapes (Russell and Davis 2001). Although these remnant habitats may be influenced and stressed by the surrounding urbanization (McDonnell et al. 1997), they may enhance environmental quality (e.g., sequester carbon), and to some degree, preserve and maintain ecological processes within urban areas (Nowak and Crane 2002). Remnant habitats are considered to be crucial components of disturbed landscapes, as they provide refugia in which species negatively influenced by land use change may persist (Gandhi et al. 2001), and offer a network of islands and corridors of suitable habitat necessary for the maintenance of populations and communities characteristic of the native habitat (Noss 1987). In the future, these remnant habitats may serve as sources of biotic populations, and as benchmarks for habitat restoration activities of disturbed urbanized landscapes (Duelli et al. 1990), especially when longterm scientific data about the biotic and abiotic components of these ecosystems are available. Most importantly, these habitats that have remained relatively undisturbed and undeveloped may allow the persistence of late successional biotic assemblages within a landscape matrix of early seral stages maintained by frequent disturbances.

One of the few currently undeveloped areas around the highly urbanized areas are decommissioned army sites all over the United States. An excellent example is that of

the Twin Cities Army Ammunition Plant (TCAAP) in Arden Hills Township in Ramsey County in Minnesota (Fig. 1). The TCAAP was originally built in 1941-1942 as an ammunition plant for World War II, and since that period, it has supported a variety of military and commercial uses (U.S. Department of Army 2001). Since the 1970s, TCAAP has been considered surplus by the Army, and environmental restoration and development of the area has been initiated during the past few years. At present, the TCAAP includes 931 ha, of which 486 ha is licensed to the U.S. National Guard, 46 ha is a part of undeveloped Rice Creek watershed, and 268 ha is being developed into residential and commercial property by Arden Hills Township (TCAAP 2005).

The TCAAP is considered a key link in one of the biggest ecological corridors north of the Twin Cities, running southwest from the Carlos Avery Wildlife Area to Rice Creek's chain of lakes and into the Mississippi River (Embrace Open Space 2008). The habitats within TCAPP are diverse ranging from forests, wetlands, and grasslands

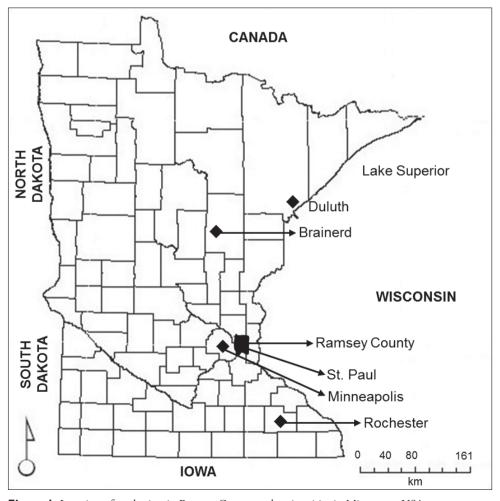


Figure 1. Location of study sites in Ramsey County and major cities in Minnesota, USA.

as remnants of the original oak savanna habitat (Minnesota Department of Natural Resources 2005). Thus, they harbor rich communities of animal and plant species, and their communities have been the focus of several scientific studies over the past 30 years (Keenlyne 1976; Epstein 1982; Epstein and Kulman 1984, 1990; Minnesota Army National Guard 2001). During 1980-81, the co-author Epstein (then as a M.S. student at the University of Minnesota, Department of Entomology) intensively studied the habitat association patterns and phenology of ground beetle (Coleoptera: Carabidae) assemblages in the cottonwood (*Populus* spp.), oak (*Quercus* spp.), willow (*Salix* spp.), and field habitats in the TCAAP. From this study, Epstein (1982) documented sixty-six species of carabid beetles, and established a historical baseline for studies related to the succession of carabid assemblages in relatively undisturbed urban habitats. These habitats have remained largely undeveloped since the 1980s allowing natural succession characteristic of mature stands to occur.

The undeveloped habitats within TCAAP thus provided a unique opportunity to evaluate change of a largely predatory faunal community (carabid and tiger beetles) after a quarter of a century of natural succession processes in remnant ecosystems embedded in an urban matrix. During the summer of 2005, we re-sampled the habitats studied by Epstein (1982) in the TCAAP to better understand how the species abundance, diversity, and composition have changed over time within these relatively undisturbed habitats. Carabid and cicindelid beetles are ideal for this study as they are species-rich, abundant, easily sampled and identified, and are sensitive to changes in micro-habitat conditions rendering them first choice bioindicator taxa (Spence et al.1997; Gandhi et al. 2008). Further, they are important predators in the forest soil, and are thus, hypothesized to be critical to forest processes such as nutrient cycling (Spence et al.1996). Specifically, our research objectives were as follows: 1) to determine the mature successional changes of epigaeic beetle assemblages in remnant habitats within urbanized areas; and 2) to assess how successional changes in epigaeic beetles may vary as depending upon the habitat-type (cottonwoods, oaks, and old fields).

Methods

Study Sites

The forests in the TCAAP belongs to the Eastern broadleaf forest Province, Minnesota and southeast Iowa moraine Section, and St. Paul-Baldwin Plains and Moraines Subsection (Minnesota Department of Natural Resources 1999) in the Ramsey County in central Minnesota (Fig. 1). The TCAAP contains a diversity of forested (oak and cottonwood), grassy (tall grass prairies), and riparian (Cattail marshes) areas. The soils belong to the orders Mollisols and Alfisols (Anderson et al. 2001), and are typically sandy-loamy in nature. In 1980, ten sites representing four habitats were selected according to dominant overstory plant species as follows: (1) northern pin oak (*Quercus ellipsoidalis* Hill) and white oak (*Q. alba* L.) (four replicates termed as- NWO, HON,

HOS, MLO); (2) eastern cottonwood (*Populus deltoides* Bartr. ex Marsh. var. *deltoides*) and boxelder (*Acer negundo* L.) (three replicates- MCW, HCW, CWW); (3) black willow (*Salix nigra* Marsh) (one replicate- W); and (4) grasses in fields (two replicates- OFN and OFR). The grassy sites were primarily dominated by fescue (*Festuca* spp.) and Kentucky blue grass (*Poa pratensis* L.).

Although we did not conduct any formal vegetation inventories across the years, we noted some natural and anthropogenic changes in the sites in 2005 as follows: 1) MLO site had a greater abundance of *Prunus* spp. in the southern section; 2) HON site had an adjacent gravel pit that seemed to have become expanded, and the site was recently burned; 3) NWO site had a greater abundance of *Prunus* spp.; 4) MCW site had experienced some disturbance from vehicle tire tracks and tree removal; 5) CWW site was bordered by greater amount of standing water; 6) HCW site had an absence of downed trees, no longer had an understory of boxelder that was present in the 1980s, and was more open with *Rubus* spp. in the understory; and 7) in the W site, all the willows had died and the willow snags were standing in water.

Beetle Sampling

In 1980, 1981, and 2005, epigaeic beetles were sampled using pitfall traps (Epstein 1982). The pitfall traps consisted of an outer 9.5 cm diameter by 12 cm high metal can without a bottom. A hole was dug in the ground, and the metal can was placed with upper edge flush on level with ground surface. A 16 ounce plastic cup was hung into the metal can and filled with 1-2 cm of propylene glycol (recreational vehicle antifreeze, Peak Co., Northbrook, Illinois) to retain fallen and preserve insects. A 64 cm² plywood board was suspended 4 cm above the entire trap to minimize flooding and disturbances by small mammals. The pitfall traps were identical in design in all the years except in 1981 where three different pitfall trapping designs were used as follows: 1) traps with no aprons or a piece of board surrounding the top rim of the trap; 2) traps with aprons attached to the top rim of the trap; and 3) traps with aprons not attached to the top rim of the trap (see Epstein and Kulman 1984 for more details about these traps).

Pitfall traps were placed in identical stands and locations in all the three years to allow meaningful comparisons. In May 1980, traps were installed in locations chosen randomly from a grid (Epstein and Kulman 1990). Twenty traps were each installed in larger areas in NWO, MLO, HCW, OFN, and OFR, whereas 10 traps were each installed in HOS, HON, MCW, W, and CWW. In 1981, nine traps were each installed in OFN, OFR, HCW, MCW, and CWW along a linear transect. In May 2005, ten pitfall traps were each installed along a linear transect in the same locations used in the 1980s. The traps were spaced by 25 m to reduce inter-trap interactions, and placed > 25 m away from any habitat edges to reduce edge-effects. Pitfall traps were operated from May through September in 1981 and 2005, and June through September in 1980 (due to late snowfall), and were emptied every 10-15 days.

All adult carabid beetles including Cicindelinae (tiger beetles) were identified to species-level. The taxonomy of carabids follows that of Bousquet and Larochelle (1993) and Ball and Bousquet (2000). Representatives of the voucher specimens collected in 1980-1981 were borrowed from the University of Minnesota Insect Collection, and were re-identified to ensure consistency in species identifications across years. Voucher specimens collected in 2005 will be deposited at the University of Minnesota Insect Collection and the Minnesota Department of Natural Resources Collection.

Statistical Analyses

Total trap catch data for all the years were standardized to 1,000 trap-days to account for trap disturbances and variable numbers of days the traps were operational across years. Analyses were conducted on a per-trap basis since the numbers of traps used were variable across years (Epstein 1982). Repeated measures analysis of variance tests (ANOVA) were used to detect differences in total trap catches across the years and habitat types (Zar 1996, SAS 2003). Since different sites were sampled in 1980 and 1981, we conducted following ANOVAs to compare trap catches between the following sites (replicates): 1) 1980 and 2005- cottonwood stands (MCW, HCW, and CWW), oak stands (NWO, MLO, HON, and HOS) and old fields (OFN and OFR); and 2) between 1981 and 2005- cottonwood stands (HCW, MCW, and CWW) and old fields (OFN and OFR). Although we sampled willow stands in 1980 and 2005, we removed this site from formal analyses due to only one replicate, and instead we qualitatively describe the changes in this site over years. Beetle numbers were transformed to a log-scale, after which they met the assumptions of normality and equal variance. Tukey-Kramer's posthoc tests were used to assess differences within habitats. Similar analyses were performed for the six most abundant species (> 5% of the total catches) in our study.

Rarefaction indices were used to assess species diversity in 2-3 habitat types across three years (McCune and Mefford 1999; McCune and Grace 2002; Magurran 2004). Rarefaction is an especially useful technique to assess species diversity as it calculates mean species richness at the lowest sample size across all the habitat combinations, thus ensuring similar trapping effort. We created both rarefaction curves and determined the mean (±SE) species richness at the lowest subsample size within any habitat. Epigaeic beetle species compositions for year and habitat type were compared by constructing community-level dendrograms using standardized beetle catches per trap. Total beetle catches within each year and habitat combinations were analyzed by using the Bray-Curtis (or Sørenson) Distance analysis with the group average clustering option (McCune and Mefford 1999; McCune and Grace 2002). Both beetle species diversity and composition were compared across habitats in a similar way to species abundance: 1) between 1980 and 2005- cottonwood stands (MCW, HCW, and CWW), oak stands (NWO, MLO, HON, and HOS) and old fields (OFN and OFR); and 2) between 1981 and 2005- cottonwood stands (HCW, MCW, and CWW) and old fields (OFN and OFR).

Results

Overall, a total of 9,710 beetle individuals belonging to 98 species were caught in 1980, 1981 and 2005 (Appendix I). During the summer of 1980, 1981, and 2005, we respectively caught 1,745; 1,850; and 6,105 beetles represented by 46, 43, and 86 species. *Cyclotrachelus sodalis sodalis* LeConte (1,594 individuals) was the most abundant beetle followed by *Pterostichus novus* Straneo (1,453), *Platynus decentis* (Say) (841), *P. mutus* (Say) (817), *Calathus gregarius* (Say) (599), and *Poecilus lucublandus lucublandus* (Say) (566). During our sampling in 2005, a total of 39 beetle species were found for the first time at the TCAAP, including new Minnesota state records for *Brachinus kavanaughi* Erwin, *Carabus granulatus granulatus* Linneaus, and *Trichotichnus autumnalis* (Say) (Appendix I). Along with *Carabus g. granulatus*, two other species new to TCAAP, *Clivina fossor* (Linneaus) and *P. melanarius* (Illiger), are exotic species from Europe (Bousquet and Larochelle 1993). Twenty-nine beetle species were shared between all three years of sampling (Appendix I).

For the total number of beetle catches for 1980 and 2005, there were significant differences between years ($F_{1.6} = 37.32$; P < 0.001), but not between habitats ($F_{2.6} = 3.76$; P = 0.087), or their interactions ($F_{2.6} = 1.29$; P = 0.341). About 2-3 times more beetles were caught in 2005 than in 1980 across all habitats (Fig. 2A). For the total number of beetle catches for 1981 and 2005, there were no significant differences between years ($F_{1.3} = 4.02$; P = 0.139), habitats ($F_{2.6} = 3.76$; P = 0.087), or their interactions ($F_{2.6} = 0.01$; P = 0.930). However, there was a trend where 1.5 times more beetles were caught in 2005 than in 1981. Since the interaction terms were not significant in either of the analyses, this suggests that the habitat associations of beetles had remained largely unchanged over time.

At species-level for 1980 and 2005, year ($F_{1,6}$ = 81.67; P < 0.001) and habitat type ($F_{2,6}$ = 5.35; P = 0.045) were significant factors for C. s. sodalis. More than ten times the numbers of C. s. sodalis individuals were caught in 2005 than in 1980 (Fig. 2B, Table 1). For P. l. lucublandus ($F_{2,6}$ = 4.96; P = 0.05) and P. novus ($F_{2,6}$ = 10.76; P = 0.01) habitat was a significant factor. At species-level for 1981 and 2005, habitat was also a significant factor for C. gregarius ($F_{2,6}$ = 9.82; P = 0.05). Tukey's test failed to pick up specific differences among habitats for all the above four species, perhaps due to marginally significant P-value. There were trends where more individuals of C. s. sodalis were caught in oak stands in 1980 and 2005, P. l. lucublandus and P. novus in cottonwood stands in 1980 and 2005, and C. gregarius in old fields in 1981 and 2005 (Table 1). Other species did not show a response to either years or habitat-types (P > 0.05).

Rarefaction results for 1980 and 2005 at the lowest subsample size of 180 individuals indicated that the cottonwood stands in both years had the highest species diversity followed by old fields in 2005, oaks stands in both years, and old fields in 1980 (Table 2, Fig. 3A). Similarly, rarefaction results for 1981 and 2005 at the lowest subsample size of 340 individuals also suggested that cottonwood stands in 2005 and old fields in 1981, respectively, had the highest and lowest species diversity (Table 2, Fig. 3B). In general, beetle species diversity increased about 1.4-1.7 times from 1980s to 2005 in cottonwood stands and old fields. Further, the species accumulation curve for cot-

A. Total Catches

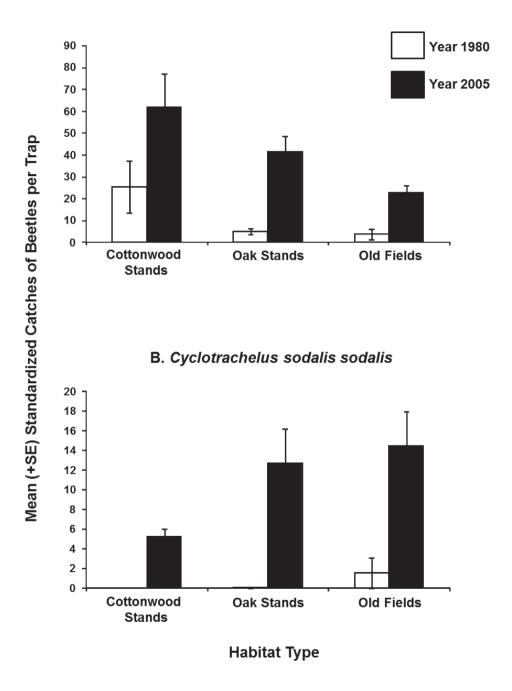


Figure 2. Mean (\pm SE) standardized total catches of epigaeic beetles (**A**), and *Cyclotrachelus sodalis sodalis* LeConte (**B**) caught in 1980 and 2005 in cottonwood (N = 3) and oak (N =4) stands, and old fields (N = 2).

	Year of	Cottonwood	Oak	Old Field
Beetle Species	Sampling	(N = 3)	(N = 4)	(N = 2)
Calathus gregarius	1980	0.571 <u>+</u> 0.525	0.274 <u>+</u> 0.092	1.595 <u>+</u> 1.595
	1981	0.429 ± 0.39	NA [†]	4.237 ± 2.375
	2005	0.51 <u>+</u> 0.474	4.290 <u>+</u> 2.479	1.932 ± 0.5
Cyclotrachelus sodalis sodalis	1980	0	0.048 ± 0.048	1.545 ± 1.545
	1981	0	NA [†]	2.212 ± 2.214
	2005	5.226 ± 0.835	12.704 <u>+</u> 3.523	14.42 ± 3.56
Platynus decentis	1980	0.841 <u>+</u> 0.681	0.012 <u>+</u> 0.012	0
	1981	11.03 <u>+</u> 8.858	NA [†]	0
	2005	9.476 <u>+</u> 4.771	0.252 <u>+</u> 0.149	0
Poecilus lucublandus lucublandus	1980	0.889 <u>+</u> 0.229	0.381 <u>+</u> 0.381	0.667 ± 0.619
	1981	0.778 ± 0.387	NA [†]	1.369 ± 0.886
	2005	8.856 <u>+</u> 6.361	0.361 <u>+</u> 0.338	0.332 ± 0.332
Pterostichus mutus	1980	0.254 <u>+</u> .254	0.357 ± 0.196	0
	1981	0.161 <u>+</u> 0.161	NA [†]	0
	2005	4.45 ± 4.186	10.724 ± 9.253	0.111 ± 0.111
Pterostichus novus	1980	15.905 <u>+</u> 7.903	0.691 <u>+</u> 0.599	1.143 <u>+</u> 1.143
	1981	14.976 ± 9.617	NA [†]	2.134 ± 2.134
	2005	2.324 <u>+</u> 2.29	1.233 <u>+</u> 1.139	0.038 ± 0.038

Table 1. Mean (± SE) trap catches of abundant carabid beetles in three habitats and sampling years.

Table 2. Mean (± SE) estimated species richness of epigaeic beetles using rarefaction analyses for 1980, 1981, and 2005.

Year of Sampling	Subsample Size	Cottonwood	Oak	Old Field
1980	180	19.1 <u>+</u> 3.66	16.7 ± 0.32	14.6 ± 1.51
2005		29.2 <u>+</u> 5.59	16.6 ± 3.88	21.7 <u>+</u> 4.6
1981	340	21.1 <u>+</u> 3.36	NA [†]	19.9 ± 0.09
2005		35 <u>+</u> 5.97	NA [†]	27.6 <u>+</u> 3.82

[†]NA- Not applicable as one of the habitat was not sampled in those years.

tonwood stands did not level out in our study, indicating that these habitats are quite diverse, and they can accommodate more species with a greater sub-sample size (Fig. 3).

Dendrogram created using cluster analysis from standardized beetle catch data per trap for 1980 and 2005 revealed that the carabid beetle assemblages had diverged over time (Fig. 4A). Carabid beetle assemblages within all habitat-types in 1980 were quite dissimilar to that of 2005 (Fig. 4A). The old fields and oak stands were more similar to each other than to cottonwood stands in 2005. In contrast, dendrogram for years 1981 and 2005 revealed that the cottonwood stands had remained largely unchanged, however species composition of old fields in 1981 and 2005 were quite dissimilar to each other (Fig. 4B).

[†]NA- Not applicable as one of the habitats was not sampled in those years.

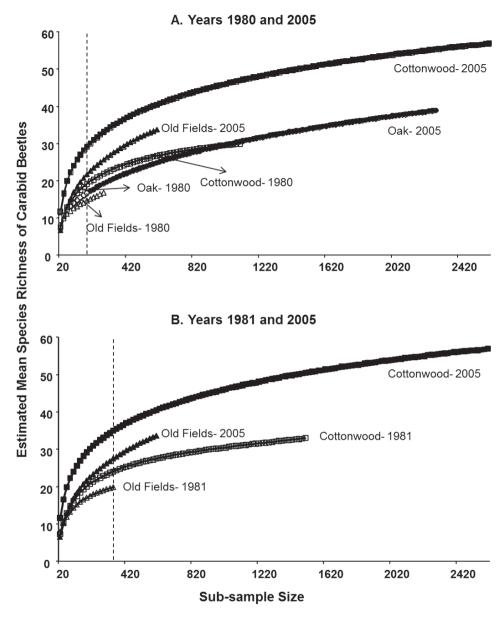
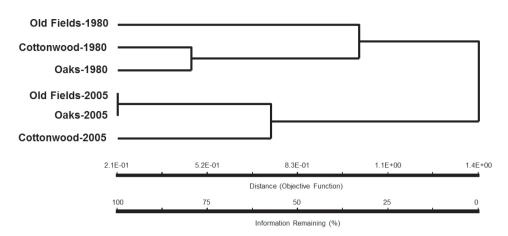


Figure 3. Estimated mean species richness of epigaeic beetles using rarefaction analyses in sampling years 1980 and 2005 (**A**) and 1981 and 2005 (**B**) in cottonwood and oak stands, and old fields.

Discussion

Overall, this study of remnant habitats in an urbanized matrix represents one of the few systematic and quantitative studies on arthropods where same habitats have been sampled over a long period of time, thus enabling a better understanding of natural succes-





B. Years 1981 and 2005

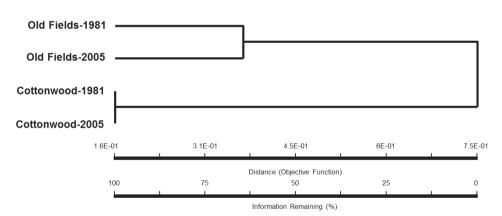


Figure 4. Dendrogram for the similarity/dissimilarity in standardized per trap catches of epigaeic beetle assemblages in sampling years 1980 and 2005 (**A**) and 1981 and 2005 (**B**) in cottonwood and oak stands, and old fields.

sion. Further, our study illustrates the importance of using relatively undeveloped and surplused army areas for conducting long-term surveys and monitoring of arthropod populations and communities within urban areas. The five major successional trends evident in this study are as follows: 1) succession after a quarter century resulted in greater numbers (especially between 1980 and 2005), and species diversity of epigaeic beetles indicating greater habitat association by beetles; 2) some open-habitat species such as *C. s. sodalis* became more common in 2005 than in 1980, whereas numbers of other native beetle species did not change; 3) these remnant habitats had an invasion of

exotic carabid beetle species indicating a surrounding matrix effect of urbanization; 4) the species composition of epigaeic beetles was largely different after a quarter century suggesting a turnover of species; and 5) cottonwood forests in 2005, and old fields in 1980 and 1981, respectively had the greatest and lowest species diversity. We provide following mechanistic hypotheses for the above successional trends of epigaeic beetle assemblages in these habitats.

We caught significantly more beetles in 2005 than in 1980 in all the habitat types (cottonwood and oak stands, and old fields). In fact, in 2005, beetle trap catches increased 2-3 times as much than in 1980 in some sites indicating the increased importance of these habitats for carabid beetles. Although the results were not significant for catches between 2005 and 1981, we found similar trends of more beetles caught in 2005. Halme and Niemelä (1993), Ward et al. (2002), and Lemieux and Lindgren (2004) all noted that remnant woodland islands supported more individuals and/or species than the surrounding disturbed matrices characteristic of agricultural and forestry activities. The temporal patterns in our study may therefore, reflect an increase in urban development of the surrounding matrix, accentuating the role of our remnants as refugia for epigaeic beetle assemblages. One hypothesis to explain this trend is that epigaeic beetles may be immigrating to these remnant habitats from the surrounding urban matrix, especially those with fully developed wings. Conversely, it is also likely that the populations of beetles, especially those with reduced or fused hind-wings and thus, limited dispersal ability may be achieving greater reproductive success in the remnant habitats over time (Lindroth 1961-69; Den Boer 1970). There is some evidence for the latter hypothesis, as C. s. sodalis, that was the most commonly caught beetle and has reduced hind-wings, was the only species that showed a significant change in trap-catches over 23 years. More C. s. sodalis were caught each successive sampling year, with about 10 times more beetles caught in 2005 than in the 1980. Cyclotrachelus s. sodalis is typically found in open grassy areas (Epstein and Kulman 1990), and has also been collected near railroad tracks, pastures, and abandoned farmlands (Freitag 1969). Our results therefore, indicate that these habitats may have become more open, perhaps due to the ongoing small-scale gap dynamics and edge effects with positive effects on somewhat dispersal-limited and open-habitat native species.

Similar to trap catches, the species diversity of epigaeic beetles was 1.4-1.7 times greater in 2005 than in 1980 and 1981. Further, in 2005, we caught 39 beetle species including eight from the genus *Chlaenius* that had not been previously recorded in these remnant habitats. Some of these *Chlaenius* species are fully-winged and capable of flight, and this trend suggests invasion from elsewhere. Most of these beetle species were represented by only one or two individuals, and could be transients in these habitats. However, *Bembidion frontale* (LeConte) (total number of individuals = 98) and *C. impunctifrons* Say (173) that are hygrophilous species, and *P. melanarius* (226) that is an open-habitat and synanthropic species, were caught in sufficient numbers to indicate that they may have established reproductive populations in these habitats. Further, there is an apparent perplexing loss of 12 species in 2005, which were trapped in the 1980s. An obvious example is that of *Harpalus opacipennis* (Haldeman), which

was previously relatively abundant in sandy soils in old fields, but was no longer found in 2005. Since, this species is mostly associated with open, dry areas with sandy soils (Lindroth 1961-69); its disappearance may indicate subtle changes in microhabitat conditions within old fields over time.

The numbers of exotic carabid beetles arriving and establishing in North America have increased dramatically within the past 30 years (Spence and Spence, 1988; Gandhi, unpublished data). Further, these species have also increased their distribution range within the non-native habitat (Gandhi et al. 2005, 2008). For example, three exotic carabid species including C. g. granulatus, C. fossor, and P. melanarius were newly reported from these habitats in 2005, and C. g. granulatus is a new state record for Minnesota. All of these species are known to be synanthropic, and are associated with relatively open and disturbed habitats (Lindroth 1961-69; Spence and Spence 1988; Burke and Goulet 1998; Gandhi et al. 2005, 2008). It is therefore likely that these exotic species colonized these habitats from the surrounding urban areas suggesting an indirect effect of urbanization e.g., habitat changes and edges in these remnant habitats. Abundant numbers (226 individuals) of *P. melanarius*, an aggressive colonizer of disturbed habitats (Gandhi et al. 2008), were caught indicating that this beetle has established populations in these habitats. Further, P. melanarius was widely distributed in these habitats, as it was trapped in seven out of 10 sites. It is unknown whether the presence of these exotic carabid species, especially P. melanarius, may be problematic for the survival of native species such as its congener, *P. novus* in these habitats (Currie et al. 1996; Niemelä et al. 1997). Mechanistic studies are needed to determine if disappearance of certain species or weak trend of decreasing catches of *P. novus* in 2005 could be related to such an invasion.

Habitat association patterns of abundant epigaeic beetles at the stand-level were species-specific, as it has been documented in other studies from the boreal and subboreal forests to grasslands (Niemelä et al. 1992; Larsen et al. 2003; Pearce et al. 2003; Work et al. 2004; Gandhi et al. 2008), and that these patterns had largely remained unchanged over time. Although not significant, trends indicate that P. novus and P. l. lucublandus were caught in higher numbers in cottonwood stands, C. s. sodalis in oak stands, and C. gregarius in old fields. Such habitat association results are not surprising, as P. novus is a forest species with records of being caught in moist hardwood stands, Poecilus l. lucublandus is a generalist species with records in grassy habitats, and C. gregarius is typically present in open country and dry forests (Lindroth 1961-69). We also sampled willow stands in 1980 and 2005, however due to lack of replication (one stand only), we did not include willow in formal analyses. Similar to other stands, willow also showed a trend of increasing numbers of epigaeic beetles (4 times) in 2005 with twice the number of species (Appendix I). Most notably, C. s. sodalis was caught for the first time in 2005 in these stands, probably reflecting habitat modifications.

There was a turnover of epigaeic beetle species (as depending upon habitat-types) from 1980 and 1981 to 2005, leading to quite different species composition over time. Twelve species of beetles that were present in the 1980 and 1981 were absent in 2005, and 39 species were recorded for the first time in 2005 (Appendix I). Similar

results were found for other long-term studies such as the carabid fauna on Plummers Island (Maryland) where six species were not collected 11 years after first collection, and further, 11 species new to the site were recorded (Stork 1984). Purrington (1996) also documented a high faunal turnover of carabids on Nantucket Island (Massachusetts) from 1920s to 1995, as more than half the species in 2005 were not previously collected on the island. The beetle turnover within these habitats could be attributed either directly to low-level of disturbances present in these areas in 2005, and/or to natural succession occurring in the understory vegetation (which we did not document). Overlying these two factors could also have been changes in local weather patterns during 25 years under global climatic changes (Walther et al. 2002). According to the Wetlands Delineation Precipitation Data (WDPD) from year 1891 to 2005 at Shoreview (the nearest community to TCAAP), the intervening 25 years in our study had greater precipitation than ~25 years prior to the 1980s study (Minnesota Climatology Working Group 2009). Further, 2005 was in the 30th percentile for the highest precipitation levels during the last 114 years of climate data collection (Minnesota Climatology Working Group 2009). In 2005, there was higher minimum summer temperature, greater snow-cover, and lower summer maximum temperature in our sites (G. Spoden, personal communication). These weather changes may have directly influenced ground beetles by altering their activity through longer growing periods and high precipitation levels in the summer as it has been found for other taxa (e.g., Crick et al. 1997). Conversely, weather changes may have indirectly affected epigaeic beetles through alterations in physical and chemical attributes of the soil-litter layer, and the abundance of prey and predator species in the soil-litter layer.

Some of our results in our study, especially when comparing 1981 and 2005, could be attributed to differences in pitfall trap designs, as slightly different designs were used in 1981 (with no aprons and with two kinds of aprons) and 2005 (with no aprons). Epstein and Kulman (1984) found that traps with no apron caught greater number of beetles than those with aprons. This reason could have led to the increased catches of beetles in 2005 than in 1981, however although there was such a trend, these results were not significant. Similarly, different types of traps may have caught different carabid beetle species in 1981 and 2005. However, we found that the species composition at least for cottonwood stands in 1981 and 2005 had remained largely unchanged over time.

Conclusions

Succession of epigaeic beetles in these remnant habitats in an urban matrix indicates that there were greater trap catches, species diversity, and more distinct communities over 23-24 years. Further research is needed to assess whether these remnant islands in urban areas may differ from those present in forested landscapes (Gandhi et al. 2001, 2004), and whether remnant size, degree of isolation, and micro-habitat structure and composition are important factors in long-term maintenance of beetle assemblages. These remnant habitats are unfortunately, increasingly being invaded by exotic beetle

species. The status of these habitats is further threatened under the TCAAP's current proposed management plan (City of Arden Hills 2008), where a large portion of these areas are slated to be developed for residential purposes. We propose establishing these habitats as long-term monitoring areas, and providing them protection to ensure conservation and maintenance of these populations and communities of epigaeic beetles within the larger Twin Cities Metro area (McKinney 2002).

Acknowledgements

This paper is dedicated to the significant contributions of Ross and Joyce Bell (University of Vermont) to the field of carabidology and for inspiring future generations. We also honor Dr. John Haarstad (deceased), a naturalist at the Cedar Creek Naturalist Area, University of Minnesota, who was always on the watch for the changing guard of beetle species at his beloved Cedar Creek. We thank Robert Dana, Julie DeJong, and Brian Dirks (Minnesota Department of Natural Resources), and Dave Hammernick (U.S. National Guard Service) for assisting with field logistics. Ralph Holzenthal, Phil Clausen, and Roger Blahnik (Department of Entomology, University of Minnesota) helped with the retrieval of voucher specimens or records from the University of Minnesota Entomology Museum, St. Paul. Herb Kulman (Department of Entomology, University of Minnesota, retired) provided the intellectual impetus for this study. Greg Spoden and Peter Boulay (Minnesota Climatology Office, Minnesota Department of Natural Resources) provided helpful discussion on the climate data cited herein. Lee Ogden (University of Georgia) formatted the manuscript. Funding for the project was provided by the Minnesota Department of Natural Resources, St. Paul; the California Department of Food and Agriculture, Sacramento; and Daniel B. Warnell School of Forestry and Natural Resources, The University of Georgia, Athens.

References

- Anderson JL, Bell JC, Cooper TH, Grigal DF (2001) Soils and Landscapes of Minnesota. University of Minnesota Extension Service, St. Paul, Minnesota.
- Ball GE, Bousquet Y (2000) Carabidae Latreille, 1810. In: Arnett RH Jr, Thomas, MC (Eds) American Beetles: Archostemata, Myxophaga, Adephaga, Polyphaga: Staphyliniformia Volume I. CRC Press, Boca Raton, 32–132.
- Bazzaz FA (1979) The physiological ecology of plant succession. Annual Review of Ecology and Systematics 10: 351–371. doi: 10.1146/annurev.es.10.110179.002031
- Bousquet Y, Larochelle A (1993) Catalogue of the Geadephaga (Coleoptera: Trachypachidae, Rhysodidae, Carabidae including Cicindelini) of America north of Mexico. Memoirs of the Entomological Society of Canada No. 167, Ottawa.

- Burke D, Goulet H (1998) Landscape and area effects on beetle assemblages in Ontario. Ecography 21: 471–479. doi: 10.1111/j.1600-0587.1998.tb00438.x
- Chapin FS, Walker LR, Fastie CL, Sharman LC (1994) Mechanisms of primary succession following deglaciation at Glacier Bay, Alaska. Ecological Monographs 64: 149–175. doi: 10.2307/2937039
- City of Arden Hills (2008) Twin Cities Army Ammunition Plant (TCAAP) Reutilization Information. http://www.ci.arden-hills.mn.us/TCAAP/main.html [accessed 5.XI.2010]
- Crick HQP, Dudley C, Glue DE, Thomson DL (1997) UK birds are laying eggs earlier. Nature 388: 526. doi: 10.1038/41453
- Currie CR, Spence JR, Niemelä J (1996) Competition, cannibalism and intraguild predation among ground beetles (Coleoptera: Carabidae): a laboratory study. The Coleopterists Bulletin 50: 135–148.
- Den Boer PJ (1970) On the significant of dispersal power for populations of carabid-beetles (Coleoptera: Carabidae). Oecologia 4: 1–28. doi: 10.1007/BF00390612
- Denslow JS (1980) Patterns of plant species diversity during succession under different disturbance regimes. Oecologia 46: 18–21. doi: 10.1007/BF00346960
- Duelli P, Studer M, Marchand I, Jakob S (1990) Population movements of arthropods between natural and cultivated areas. Biological Conservation 54: 193–207. doi: 10.1016/0006-3207(90)90051-P
- Embrace Open Space (2008) Twin Cities Army Ammunition Plant. http://embraceopenspace.nonprofitoffice.com/index.asp?Type=B_BASIC&SEC={92E50F66-6C65-4C24-AC71-46224A08D2BE}&DE={DC5C349F-1961-4B91-8CDF-3C4B30955CAA}[accessed 26.II.2011]
- Epstein ME (1982) Habitat and seasonal comparisons of ground beetles (Carabidae). M.S. Thesis, University of Minnesota, St. Paul, Minnesota.
- Epstein ME, Kulman HM (1984) Effects of aprons on pitfall trap catches of carabid beetles in forests and fields. The Great Lakes Entomologist 17: 215–221.
- Epstein ME, Kulman HM (1990) Habitat distribution and seasonal occurrence of carabid beetles in east-central Minnesota. The American Midland Naturalist 123: 209–225. doi: 10.2307/2426550
- Freitag R (1969) A revision of the species of the genus *Evarthrus* LeConte (Coleoptera: Carabidae). Quaestiones Entomologicae 5: 89–212.
- Gandhi KJK, Gilmore DW, Ball GE, Holzenthal RW, Katovich SA, Koehle JJ, Mattson WJ, Seybold SJ (2005) A review of ground beetle species (Coleoptera: Carabidae) of Minnesota, United States: new records and range extensions. Proceedings of the Entomological Society of Washington 107: 917–940.
- Gandhi KJK, Gilmore DW, Katovich SA, Mattson WJ, Zasada JC, Seybold SJ (2008) Catastrophic windstorm and fuel-reduction treatments alter ground beetle (Coleoptera: Carabidae) assemblages in a North American sub-boreal forest. Forest Ecology and Management 256: 1104–1123. doi: 10.1016/j.foreco.2008.06.011
- Gandhi KJK, Spence JR, Langor DW, Morgantini LE (2001) Fire residuals as habitat reserves for epigaeic beetles (Coleoptera: Carabidae and Staphylinidae). Biological Conservation 102: 131–141. doi: 10.1016/S0006-3207(01)00099-4

- Gandhi KJK, Spence JR, Langor DW, Morgantini LE, Cryer KJ (2004) Harvest retention patches are insufficient as stand analogues of fire residuals for litter-dwelling beetles in northern coniferous forests. Canadian Journal of Forest Research 34: 1319–1331. doi: 10.1139/x04-018
- Halme E, Niemelä J (1993) Carabid beetles in fragments of coniferous forest. Annales of Zoological Fennici 30: 17–30.
- Holliday NJ (1991) Species responses of carabid beetles (Coleoptera: Carabidae) during post-fire regeneration of boreal forest. The Canadian Entomologist 123: 1369–1389. doi: 10.4039/Ent1231369-6
- Johnston DW, Odum EP (1956) Breeding bird populations in relation to plant succession on the piedmont of Georgia. Ecology 37: 50–62. doi: 10.2307/1929668
- Keenlyne KD (1976) Population dynamics of the Twin Cities Arsenal deer herd. Ph.D. Thesis. University of Minnesota, St.Paul, Minnesota.
- Larsen KJ, Work TT, Purrington FF (2003) Habitat use patterns by ground beetles (Coleoptera: Carabidae) of northeastern Iowa. Pedobiologia 47: 288–299. doi: 10.1078/0031-4056-00192
- Lemieux JP, Lindgren BS (2004) Ground beetle responses to patch retention harvesting in high elevation forests of British Columbia. Ecography 27: 557–566. doi: 10.1111/j.0906-7590.2004.03888.x
- Lindroth CH (1961-69) The ground beetles (Carabidae, excl. Cicindelinae) of Canada and Alaska. Opuscula Entomologica Supplementum.
- Magurran AE (2004) Measuring biological diversity. Blackwell Publishing, Oxford.
- McCune B, Grace JB (2002) Analysis of Ecological Communities. MjM Software Design, Gleneden Beach, Oregon.
- McCune B, Mefford MJ (1999) PC-ORD: Multivariate analysis of ecological data. Version 4.0. USA: MjM Software, Gleneden Beach, Oregon.
- McDonnell MJ, Pickett STA, Groffman P, Bohlen P, Pouyat RV, Zipperer WC, Parmelee RW, Carreiro MM, Medley K (1997) Ecosystem processes along an urban-to-rural gradient. Urban Ecosystems 1: 21–36. doi: 10.1023/A:1014359024275
- McKinney ML (2002) Urbanization, Biodiversity, and Conservation. BioScience 52: 883–890. doi: 10.1641/0006-3568(2002)052[0883:UBAC]2.0.CO;2
- Minnesota Army National Guard (2001) Arden Hills Army Training Site, Ramsey County, Minnesota: Final integrated natural resources management plan and environmental assessment, Minnesota.
- Minnesota Climatology Working Group (2009) Historical Climate Data Retrieval. http://climate.umn.edu/doc/historical.htm. [accessed 26.II.2011]
- Minnesota Department of Natural Resources (1999) Ecological Provinces, Sections, and Subsections of Minnesota. 1999 Revised Version. Minnesota Department of Natural Resources, Minnesota.
- Minnesota Department of Natural Resources (2005) St. Croix moraines and outwash plains. URL: http://www.dnr.state.mn.us/ecs/broadleaf/ecs_s.html [accessed 5.XI.2010]

- Niemelä J, Spence JR, Cárcamo H (1997) Establishment and interactions of carabid populations: an experiment with native and introduced species. Ecography 20: 643–652. doi: 10.1111/j.1600-0587.1997.tb00433.x
- Niemelä J, Spence JR, Spence DH (1992) Habitat associations and seasonal activity of ground-beetles (Coleoptera: Carabidae) in central Alberta. The Canadian Entomologist 124: 521–540. doi: 10.4039/Ent124521-3
- Noss RF (1987) Corridors in Real Landscapes: A Reply to Simberloff and Cox. Conservation Biology 1: 159–164. doi: 10.1111/j.1523-1739.1987.tb00024.x
- Nowak DJ, Crane DE (2002) Carbon sequestration by urban trees in the USA. Environmental Pollution 116: 381–389. doi: 10.1016/S0269-7491(01)00214-7
- Pascarella JB (1998) Hurricane disturbance, plant-animal interactions, and the reproductive success of a tropical shrub. Biotropica 30: 416–424. doi: 10.1111/j.1744-7429.1998. tb00075.x
- Pearce JL, Venier LA, McKee J, Pedlar J, McKenney D (2003) Influence of habitat and microhabitat on carabid (Coleoptera: Carabidae) assemblages in four stand types. The Canadian Entomologist 135: 337–357. doi: 10.4039/n02-031
- Purrington FF (1996) Ground beetles of Nantucket Island, Massachusetts: 1995 (Coleoptera: Carabidae). Journal of New York Entomological Society 104: 95–103.
- Russell EWB, Davis RB (2001) Five centuries of changing forest vegetation in the northeastern United States. Plant Ecology 155: 1–13. doi: 10.1023/A:1013252117853
- SAS (2003) SAS Institute Inc. Version 9.1, Cary, North Carolina.
- Spence JR, Langor DW, Hammond HEJ, Pohl GR (1997) Beetle abundance and diversity in a boreal mixed-wood forest. In: Watt AD, Stork NE, Hunter MD (Eds) Forests and insects. Chapman and Hall, London, 285–299. doi: 10.4039/entm120144151-1
- Spence JR, Langor DW, Niemelä J, Cárcamo HA, Currie CR (1996) Northern forestry and grounds: the case for concern about old-growth species. Annales Zoologici Fennici 33: 173–184.
- Spence JR, Spence DH (1988) Of ground-beetles and man: introduced species and the synanthropic fauna of western Canada. Memoirs of the Entomological Society of Canada 144: 151–168.
- Stork NE (1984) Additions to the list of Carabidae (Coleoptera) in the fauna of Plummers Island, Maryland. The Coleopterists Bulletin 38: 137–141.
- Torres JA (1992) Lepidoptera outbreaks in response to successional changes after the passage of Hurricane Hugo in Puerto Rico. Journal of Tropical Ecology 8: 285–298. doi: 10.1017/S0266467400006544
- Twin Cities Army Ammunition Plant (TCAAP) (2005) Information about the planned reuse of the Twin Cities Army Ammunition Plant site in Arden Hills. TCAAP Bulletin Spring.
- U.S. Department of Army (2001) Installation action plan for Twin Cities Army Ammunition Plant. URL: http://www.globalsecurity.org/military/library/report/enviro/TCAAP_IAP. pdf [accessed 5.XI.2010]
- Walther G, Post E, Convey P, Menzel A, Parmesan C, Beebee TJC, Fromentin J, Hoegh-Guldberg O, Bairlein F (2002) Ecological responses to recent climate change. Nature 416: 389–395. doi: 10.1038/416389a

- Ward DF, New TR, Yen AL (2002) The beetle fauna of remnant eucalypt woodlands from the Northern Plains, Victoria, Australia. Journal of Insect Conservation 6: 39–45. doi: 10.1023/A:1015719218425
- Work TT, Shorthouse DP, Spence JR, Volney WJA, Langor DW (2004) Stand composition and structure of the boreal mixedwood and epigaeic arthropods of the Ecosystem Management Emulating Natural Disturbance (EMEND) landbase in northwestern Alberta. Canadian Journal of Forest Research 34: 417–430. doi: 10.1139/x03-238
- Zar JH (1996) Biostatistical Analysis, Third Edition. Prentice-Hall Inc., Princeton, New Jersey.

Appendix I. Species-list of epigaeic beetles caught in 1980, 1981, and 2005 in four habitat-types.

		Year	Year 1980		•	Year 1981			Year 2005	55	Totals	Totals	Totals	Total
	Cotton-	Oak	<u> </u>	Willow	Cotton-	PIO PIO	Cotton-	Oak	PIO	Willow	1980	1981	2005	Catches
Carabid Beetle Species	роом		Field		poom	Field	роом		Field					
Acupalpus pumilus Lindroth	0	0	0	0	0	0	3	0	0	1	0	0	4	4
Agonum gratiosum (Mannerheim)¶	7	0	0	52	11	1	49	0	0	62	59	12	128	199
Agonum melanarium Dejean¶	9	0	0	5	41	0	290	2	0	28	11	41	329	381
Agonum mutatum (Gemminger and Harold)§	3	0	0	1	3	0	0	0	0	0	4	3	0	7
Agonum palustre Goulet§	0	0	0	11	0	0	0	0	0	0	11	0	0	111
Agonum placidum (Say)	0	1	0	0	0	0	0	1	0	0	1	0	1	2
Agonum retractum LeConte	0	0	0	0	1	0	4	1	0	9	0	1	11	12
Agonum sordens Kirby§	0	0	0	1	0	0	0	0	0	0	1	0	0	1
Amara angustata (Say)	0	0	1	0	0	0	0	0	7	0	1	0	7	8
Amara apricaria (Paykull)§	1	0	0	0	0	0	0	0	0	0	1	0	0	1
Amana cupreolata Putzeys¶	13	5	0	23	30	0	51	9	7	89	41	30	132	203
Amara impuncticollis (Say)	0	0	0	0	0	0	0	1	0	0	0	0	1	1
Amara laevipennis Kirby§	2	0	0	19	5	1	0	0	0	0	21	9	0	27
Amara latior (Kirby)	0	1	0	0	0	0	0	3	0	0	1	0	3	4
Amara obesa (Say) §	0	0	10	0	0	0	0	0	0	0	10	0	0	10
Anisodactylus harrisii LeConte	0	0	0	1	0	0	6	0	3	1	1	0	13	14
Anisodactylus kirbyi Lindroth	0	0	0	0	0	0	6	1	0	9	0	0	16	16
Anisodactylus merula (Germar)¶	0	0	1	0	0	1	1	0	1	0	1	1	2	4
Anisodactylus nigerrimus (Dejean)	0	0	0	0	1	0	3	0	10	0	0	1	13	14
Anisodactylus rusticus (Say)¶	0	0	1	0	0	1	0	0	14	0	1	1	14	16
Anisodactylus verticalis (LeConte)	0	0	0	0	0	0	0	1	0	0	0	0	1	1
Badister notatus Haldeman	0	0	0	0	0	2	4	2	1	0	0	2	7	6
Badister obtusus LeContes	1	2	0	0	1	0	3	0	0	0	3	1	3	7
Badister parviceps Ball	0	0	0	0	0	0	1	0	0	0	0	0	1	1
Badister transversus Casey†, §	0	0	0	0	1	0	0	0	0	0	0	1	0	1
Bembidion frontale (LeConte)	0	0	0	0	0	0	86	0	0	0	0	0	86	86
Bembidion graciliforme Hayword	0	0	0	0	9	0	42	0	0	0	0	9	42	48

		Year	Year 1980		V	Year 1981	1		Year 2005	92	Totals	Totals	Totals	Total
Carabid Beetle Species	Cotton- wood	Oak	Old Field	Willow	Cotton- wood	Old Field	Cotton- wood	Oak	Old Field	Willow	1980	1981	2005	Catches
Bembidion nigrivestis Bousquet	0	0	0	0	0	0	17	0	0	0	0	0	17	17
Bembidion practicola Lindroth	0	0	0	0	2	0	1	0	0	0	0	2	1	3
Bembidion pseudocatum Lindroth	0	0	0	0	3	0	8	0	0	0	0	3	8	11
Bembidion quadrimaculatum oppositum Say	0	0	0	0	0	0	20	1	0	0	0	0	21	21
Brachinus kavanaughi Erwin†,	0	0	0	0	0	0	1	0	0	0	0	0	1	1
Bradycellus badipennis (Haldeman)†,	0	0	0	0	0	0	1	0	0	0	0	0	1	1
Bradycellus lecontei Csiki	0	0	0	0	0	0	-	0	0	0	0	0	1	1
Bradycellus lugubris (LeConte) ¶	0	0	0	3	1	0	4	0	0	0	3	1	4	8
Calathus gregarius (Say) ¶	35	18	92	0	16	105	21	274	52	2	129	121	349	599
Calleida punctata LeConte	0	0	0	0	0	0	0	0	0	1	0	0	1	1
Calosoma calidum (Fabricius)§	0	0	0	0	1	6	0	0	0	0	0	10	0	10
Calosoma frigidum Kirby¶	3	1	0	0	6	0	1	1	0	0	4	6	2	15
Carabus granulatus granulatus Linneaus †, ‡,	0	0	0	0	0	0	1	0	0	0	0	0	1	1
Carabus maeander Fischer von Waldheim	0	0	0	0	0	0	0	0	0	9	0	0	9	9
Carabus serratus Say	1	12	0	0	0	0	10	131	2	0	13	0	143	156
Chlaenius emarginatus Say	0	0	0	0	0	0	0	1	0	0	0	0	1	1
Chlaenius impunctifrons Say	0	0	0	0	0	0	165	4	0	4	0	0	173	173
Chlaenius lithophilus Say	0	0	0	0	0	0	1	0	0	0	0	0	1	1
Chlaenius nemoralis Say	0	0	0	0	0	0	0	1	0	0	0	0	1	1
Oblaenius niger Randall	0	0	0	0	0	0	1	0	0	0	0	0	1	1
Chlaenius pennsylvanicus pennsylvanicus Say	0	0	0	0	0	0	0	2	0	1	0	0	3	3
Chaenius purpuricollis purpuricollis Randall	0	0	0	0	0	0	0	0	1	0	0	0	1	1
Chlaenius sericeus sericeus (Forster)	0	0	0	0	0	0	3	0	3	0	0	0	9	9
Chlaenius tomentosus tomentosus (Say)§	0	0	0	0	0	2	0	0	0	0	0	2	0	2
Cicindela sexguttata Fabricius	0	0	0	0	0	0	12	5	11	3	0	0	31	31
Cicindela punctulata punctulata Olivier	0	0	0	0	0	0	0	0	1	0	0	0	1	1
Clivina fossor (Linnaeus)‡,	0	0	0	0	0	0	6	0		14	0	0	24	24
Cyclotrachelus sodalis sodalis (LeConte)¶	4	0	65	0	0	55	213	701	388	168	69	55	1470	1594

		Year 1980	0861		X X	Year 1981	1		Year 2005	35	Totals	Totals	Totals	Total
Carabid Beetle Species	Cotton- wood	Oak	Old Field	Willow	Cotton- wood	Old Field	Cotton- wood	Oak	Old Field	Willow	1980	1981	2005	Catches
Cymindis americanus Dejean¶	44	11	1	0	25	7	45	101	14	0	99	32	160	248
Cymindis cribricollis Dejean§	4	0	0	0	0	0	0	0	0	0	4	0	0	4
Cymindis pilosus Say¶	0	0	1	0	0	9	0	0	7	0	1	9	7	14
Cymindis platicollis (Say)†,	0	0	0	0	0	0	0	1	0	0	0	0	1	1
Cyminidis neglectus Haldeman	0	0	0	0	0	3	0	3	6	0	0	3	12	15
Dicaelus sculptilus upioides Ball¶	142	55	15	0	57	∞	37	68	11	2	212	65	139	416
Diplocheila impressicollis (Dejean)	0	0	0	0	0	0	1	0	0	0	0	0	1	1
Diplocheila obtusa (LeConte)	0	0	0	0	0	3	0	0	2	0	0	3	2	5
Diplocheila striatopunctata (LeConte)	0	0	0	0	0	0	2	0	0	1	0	0	3	3
Diplocheila undulata Carr	0	0	0	0	0	0	2	0	0	0	0	0	2	2
Harpalus caliginosus (Fabricius)	0	0	0	0	0	0	0	1	0	0	0	0	1	1
Harpalus compar LeConte¶	3	1	9	0	1	0	0	4	0	0	10	1	4	15
Harpalus faunus Say	0	0	1	0	0	0	0	0	1	0	1	0	1	2
Harpalus herbivagus Say	0	0	0	0	0	0	0	0	1	0	0	0	1	1
Harpalus opacipennis (Haldeman)§	0	0	23	0	0	35	0	0	0	0	23	35	0	58
Harpalus providens Casey¶	4	1	0	0	0	0	2	18	0	0	5	0	20	25
Harpalus somnulentus Dejean¶	2	2	0	1	5	3	19	14	2	2	5	8	37	50
Helluomorphoides praeustus bicolor (T.W. Harris)§	0	0	2	0	0	0	0	0	0	0	2	0	0	2
Lachnocrepis parallela (Say)	0	0	0	0	0	0	0	0	0	1	0	0	1	1
Loricera pilicornis pilicornis (Fabricius)	0	0	0	0	0	0	0	0	_	0	0	0	1	1
Oodes fluvialis LeConte	0	0	0	0	0	0	0	0	0	1	0	0	1	1
Oxypselaphus pusillus (LeConte)¶	6	0	0	2	17	0	102	16	0	42	11	17	160	188
Pasimachus elongatus LeConte¶	0	0	16	0	0	22	0	0	31	0	16	22	31	69
Patrobus longicornis (Say)	0	0	0	0	5	0	2	0	0	0	0	5	2	7
Platynus decentis (Say)¶	31	0	0	4	411	0	381	14	0	0	35	411	395	841
Poecilus lucublandus lucublandus (Say)¶	34	16	28	9	29	34	363	20	6	27	84	63	419	999
Pterostichus caudicallis (Say)¶	15	0	0	2	44	0	54	3	0	1	17	44	58	119
Pterostichus commutabilis (Motschulsky)	0	0	0	0	0	0	2	0	0	10	0	0	12	12

		Year 1980	0861		Y.	Year 1981	1		Year 2005	92	Totals	Totals	Totals	Total
	Cotton-	Oak	PIO	Willow	Cotton-	PIO	Cotton-	Oak	PIO	Willow	1980	1981	2005	Catches
Carabid Beetle Species	poom		Field		poom	Field	poom		Field					
Pterostichus corvinus (Dejean)¶	17	0	0	0	4	0	3	0	1	4	17	4	8	29
Prerostichus femoralis (Kirby)¶	2	0	0	0	15	0	12	1	2	0	2	15	15	32
Pterostichus luctuosus (Dejean)¶	7	0	0	1	20	0	59	0	0	7	8	20	99	94
Pterostichus melanarius (Illiger)‡,	0	0	0	0	0	0	78	130	16	2	0	0	226	226
Pterostichus mutus (Say)¶	18	14	0	0	9	0	183	593	3	0	32	9	622	817
Pterostichus novus Straneo	562	3	48	12	558	53	96	69	1	51	625	611	217	1453
Pterostichus patruelis (Dejean)	0	0	0	0	0	0	0	0	0	9	0	0	9	9
Pterostichus pensylvanicus LeContes	27	33	0	0	137	0	64	9	0	0	09	137	70	267
Pterostichus permundus (Say)	0	0	0	0	0	0	0	0	1	0	0	0	1	1
Selenophorus opalinus (LeConte)	0	0	1	0	0	0	1	0	2	0	1	0	3	4
Stenolophus conjunctus (Say)	1	0	0	0	0	0	8	2	2	0	1	0	12	13
Synuchus impunctatus (Say)¶	31	92	7	0	32	3	37	74	0	14	130	35	125	290
Trechus apicalis Motschulsky¶	1	0	0	0	8	0	7	0	0	0	1	8	7	16
Trichotichnus autumnalis (Say)†,	0	0	0	0	0	0	0	1	0	0	0	0	1	1
Xestonotus lugubris (Dejean)	0	0	0	0	0	0	0	0	0	3	0	0	3	3
Total Number of Beetles	1030	268	303	144	1506	354	2617	2299	618	571	1745	1860	6105	9710
Total Number of Species	30	17	18	16	33	20	22	39	34	31	46	43	98	86

† New species records for Minnesota

[‡] Introduced Species § Caught only in 1980-1981

S Caught only in 1980-198 | Caught only in 2005

[¶] Found in all three years of study