RESEARCH ARTICLE



Earthworms newly from Mongolia (Oligochaeta, Lumbricidae, Eisenia)

Robert J. Blakemore^{1,†}

National Institute of Biological Resources (NIBR), Incheon, 404-708, Korea

Corresponding author: Robert J. Blakemore (rob.blakemore@gmail.com)

Academic editor: Chris Glasby | Received 13 December 2012 | Accepted 15 March 2013 | Published 5 April 2013

Citation: Blakemore RJ (2013) Earthworms newly from Mongolia (Oligochaeta, Lumbricidae, *Eisenia*). ZooKeys 285: 1–21. doi: 10.3897/zookeys.285.4502

Abstract

Two new megadrile earthworms from the steppes, the first species wholly from Outer Mongolia, are ascribed to the partially parthenogenetic *Eisenia nordenskioldi* (Eisen, 1879) species-complex. Taxonomic justification of sympatric *Eisenia nordenskioldi mongol* and *E. nordenskioldi onon* **ssp. n.** are supported by mtDNA COI barcodes. The unreliability of molecular differentiation based on voucher names compared to definitive types is again demonstrated, as pertains to the ultimate *Eisenia andrei* Bouché, 1972 synonym of the *E. fetida* (Savigny, 1826) sibling species-complex composed of more than a dozen prior names. Similar species described from Northeast China [formerly Manchuria] and North Korea are briefly considered, albeit they are intermittently held in synonymy of cosmopolitan *Aporrectodea rosea* (Savigny, 1826) along with many other taxa including some exotic lumbricids initially found in India. Japanese and North American lumbricids are also mentioned. Distributions are discussed and an annotated checklist of all nine Siberian/sub-arctic *E. nordenskioldi* ssp. is appended.

Keywords

Far eastern Asian biodiversity, soil fauna, endemic vs. exotic invertebrates, Megadrilacea, climate extremes

Introduction

Holarctic family Lumbricidae continues to be refined, now providing approx. 670 valid taxa (plus ca. 55 uncertain species) from a total of 1,130 names in ca. 63 genera – or about 10% of all known megadrile earthworms – and contributing just 33 (or -22%) of the 150 or so globally ubiquitous cosmopolitan species (Blakemore 2008a, 2010, 2012b). Natural distribution is from Vancouver Island in Canada, throughout Europe and Central Asia to Korea and Japan. Stephenson (1925) noted that no native species were known from Tibet or Mongolia, whereas Gates (1967 p. 172) concluded: "In Manchuria, Kobayashi (1940) found that an annual rainfall of less than 400 mm (ca 16 inches) was unfavourable to earthworms. He likewise was mainly interested in native taxa. 'In the region where the amount of annual rainfall is less than 400 mm, no endemic species can exist.' (p. 308). Some at least, if not all, of the supposed endemics, when revised, will fall into synonymies of more or less widely spread anthropochores. Probably no single megadrile will prove to be autochthonous (evolved in, and not found elsewhere) in either Manchuria and Mongolia".

Prior to the current work, the only previous Mongolian record the author is aware of was for the giant *Eisenia magnifica* (Svetlov 1957: 183), formerly in genus *Allolobophora*, from the north-western Altai mountains bordering several countries thus its distribution is not restricted to Mongolia. A national report on sustainable development cites vermicompost production since 2005 by Ulzin Gol LLC a local company in Selenge Province, presumably using mundane compost-worm, *Eisenia fetida* (Savigny, 1826) that for the last 30 yrs, and currently, includes as its ultimate of 15 subsequent synonyms *Eisenia andrei andrei* Bouché, 1972 as determined by Easton (1983), Blakemore (2003, 2004 p. 97, 2006, 2008a, b, 2010, 2012a, b, 2013a, b), Csuzdi and Zicsi (2005 p. 143), Blakemore et al. (2010), Blakemore and Grygier (2011), and Csuzdi (2012).

Materials and methods

Specimens, fixed in 75–80 % ethanol, lodged in National Institute of Biological Resources are available for transfer to a suitable Mongol national institute if regulations require. Description is in the author's usual style (e.g. Blakemore 2010). Cytochrome c oxidase subunit 1 (COI barcode) sequences (Hebert et al. 2003) obtained using methods similar to those provided in Blakemore et al. (2010) are appended with analyses via megaBLAST (www.blast.ncbi.nlm.nih.gov/BLAST.cgi) and MEGA 5.1 (www.megasoftware.net) (Tamura et al. 2011). A checklist of boreal Palaearctic / Siberian *Eisenia nordenskioldi* species-complex, revised from those of Perel' (1979, 1997), Easton (1983) and Blakemore (2004, 2008a, b), is presented in Appendix 2. Abbreviations are rhs- right hand-side, lhs – left hs; TP – tubercula pubertates; DP – dorsal pore; mid-D = mid-dorsal line.

Systematic results

Order Megadrilacea Benham, 1890 Family Lumbricidae Rafinesque-Schmaltz, 1815 Genus *Eisenia* Malm, 1877 [type-species *Enterion fetidum* Savigny, 1826]

Eisenia fetida (Savigny, 1826) species-complex. *s.* Blakemore (2010) http://species-id.net/wiki/Eisenia_fetida Fig. 1

Note. *Eisenia fetida* is the earliest representative of the genus, originally *Enterion fetidum* Savigny, 1826: 182 (type locality Paris; types in Muséum national d'histoire naturelle, Paris according to Stöp-Bowitz, 1969: 172); its 15 progressive synonyms, lastly including *Eisenia andrei andrei* Bouché, 1972: 381 (with types in Sully, France, OECO79-1388-4321), are fully presented in Blakemore (2008a, 2010, 2012, 2013a, b).

Material examined. Puce, semi-mature specimen S1 from Hamdeok Sewoobyong beach, Jeju Island, collected 15th Feb., 2012 by RJB NIBRIV0000249915 (dissected and figured, Fig. 1, providing DNA sample WM18 - nil results, resampled as WO12 and as w11 to recheck); S2 mature, posterior amputee specimen with same collection data. S3-4 two uniformly pale Jeju specimens, collected 16th Feb., 2012 by RJB (one posterior amputee dissected and figured, Fig. 1, providing DNA WO7 that was mixed in the genetics laboratory, resampled as w62 with data pending). S5 is a single deep-red, very weakly striped mature from Gangreung, Yongok stream, eastern S. Korea collected 4th April, 2012 by RJB (IV0000249930 providing DNA sample WO18 - see Appendix 1). Three matures, pale with pink clitella, S6-8 from Incheon, Seogu, Gyeongseo-dong, 20th April, 2000 (IV0000215368 mislabeled as "Perionyx excavatus"; note other P. excavatus Perrier, 1872 proper confirmed in NIBR collection). Eight mature specimens, darkly striped with pale intersegments, otherwise compliant (IV0000261280 labeled "20110609//5/A" their jar also contains four Amynthas sp.). Other NIBR specimens labeled "E. foetida" e.g., IV0000213769/214062, were not inspected here.

Description of current specimens. Body not especially flattened. Lengths 50-80 mm, segments 110–140. First dorsal pore small in 3/4, open from 4/5 onwards. Setae closely paired, *ab* slightly tumid in some or all of 9-12, 22, 23 and 25,26-32; distinctly paler around *cd* in just 9 or in some of 9-11,12. Dorsum to below *c* lines a reddish or pinky puce (sometimes much darker or much paler); ventrum pale with clitellum darker buff, saddle-shaped in 24,25,26,27-31,32,33. TP $\frac{1}{228}$,28- $\frac{1}{231}$,31. Spermathecae nearly mid-dorsum in 9/10/11. Female pores small on 14 lateral to *b*. Male pores in slightly tumid pads on 15 lateral of *b* setae. Nephropores visible sporadically intersegmentally above *b* lines (alternatively in *d*?).

Internally, spermathecae spherical in 9 & 10. Testis small in 10 & 11, seminal vesicles in 9–12. Last hearts in 11. Calciferous glands annular in 11 & 12. Ovaries in

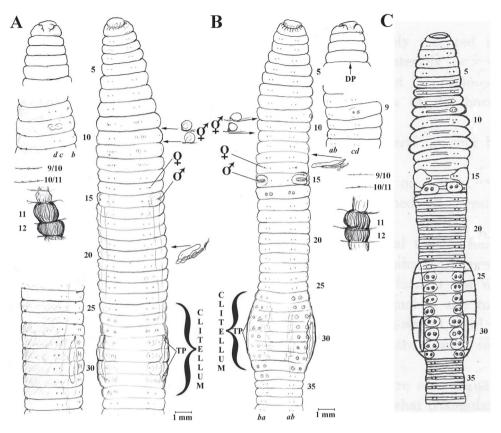


Figure 1. A *Eisenia fetida* specimen S1 from Jeju Isl., Korea; anterio-ventral and lateral views, dorsal prostomium; spermathecae and calciferous glands *in situ*, nephridium from 20lhs **B** *E. fetida* S3 ditto with nephridium in 13lhs **C** Athecal *Allolobophora hataii* Kobayashi, 1940: fig. 5 (*incertae sedis*) for comparison.

13. Nephridia sausage-shaped. Crop in 16 and gizzard large in 17-18, with intestine proper after 19; a low, wide typhlosole present from about 26.

Remarks: The Jeju specimens lack the supposedly characteristic broad striped appearance while specimen S5 is brick red (mtDNA barcodes show 99% agreement). It seems remarkable that S3-4 would agree as they lack pigment. Other specimens with much darker, almost black, segments and contrasting paler intersegment also comply superficially. The whole species-complex requires evaluation with consideration of ICZN compliance as noted in the Discussion.

Eisenia nordenskioldi (Eisen, 1879) species-complex. s. Blakemore (2010)

(see Appendix 2)

Eisenia nordenskioldi mongol ssp. n.

http://species-id.net/wiki/Eisenia_nordenskioldi_mongol Fig. 2, Tab. 1

Material examined. Holotype (H), NIBR IV0000261274 (dissected and figured, Fig. 2, providing DNA - wo63); label details "2012-7-22 Balji Riverside Coll. T-S Park" (possibly near Onon-Balji Conservation Area) at Dadal (ca. 49°1'2.16"N, 110°37'18.49"E), Khentii Province NE of Ulaanbaatar, Mongolia. Paratype P1, IV0000261275 (dissected, providing DNA - wo64) plus six other specimens (P2-7, four mature, two sub-matures, IV0000261276) all labeled "2012-7-21 Dadal".

Etymology. Nominative singular noun in apposition, after natives of Mongolia.

Description. Body substantial and only slightly trapezoid, posterior barely flattens. Pigment pinkish-grey dorsally in alcohol with ventrum and 9-11 paler laterally; clitellum buff. Lengths 80-110 mm (holotype H 60+50 = 110, paratype P1 80). Segments H 75+67 = 142, P1 131. Prostomium open epilobic (first thought tanylobic in H). Dorsal pores from 3/4 (minute), open from 4/5. Setae closely paired. Tumescences around setae *ab* on 7 & 11rhs plus 26lhs,27-32 (H); on 7 plus 27-33 (Ps); tumid and pale around lateral setae *cd* on 8-11 (H, P1). Clitellum saddle-shaped 26-33 (slightly encroaching onto 25 dorsally in some Ps). Tubercula pubertates faint, 29-31 lateral of setal *b* lines. Nephropores sporadically visible above *b* or *d* setal lines, e.g. above *d* in 9, 13, 14, 23-26, 34, 37, 38, 40, 41; or above *b* setal lines in some other segments in H. Spermathecal pores paired in 9/10/11 close to mid-D. Female pores in 14 lateral of *b*. Male pores small in 15 lateral of *b* just wider than female pores.

Internally, septa 8/9-10/11 slightly thickened. Spermathecae spherical on thin tapering stalks in 9 & 10. Testis and funnels non-iridescent (atrophied?) in 10 & 11. Seminal vesicles paired in 9-12 (smaller in 10). Ovaries compact in 13. Ovisacs vestig-

	E. n. mongol ssp. n.	E. n. polypapillata	E. n. nordenskioldi (*)
Length (mm)	80-110	55–80	25-45 (44-120*)
Segments	131–142	102–137	106–125 (101–176*)
Colour	Pink-grey	Pale	Dark puce to pale
Setae <i>aa:ab</i> ratio	Ca. 8–9:1	?	(7-8:1*)
Spermathecae	9/10/11 in mid-D	9/10/11 above <i>d</i>	9/10/11 mid-D
Papillae in <i>ab</i>	7(11), 25, 26–32	16–18, 21–23(24),	16, 22–34 (or 16, 22–34,
		26 & 32-34	35 or just some*)
Paler tumid <i>cd</i>	8-11	Not noted	(10–12,13*)
Clitellum	1⁄225,26–33	26,27–32	26,27–33
TP	29-31	1/228,29-1/231,31	29–31
Neph. bladders	Sausage-shaped	?	?
Typhlosole	Small T-shaped	?	?

Table 1. Characters of *Eisenia nordenskioldi* sub-species after Kobayashi (1940), Perel' (1969), Zicsi (1972) and pers. obs (cf. other sub-species in Appendix 2).

*Features from Kobayashi's (1940, 1941) descriptions compared to Zicsi's.

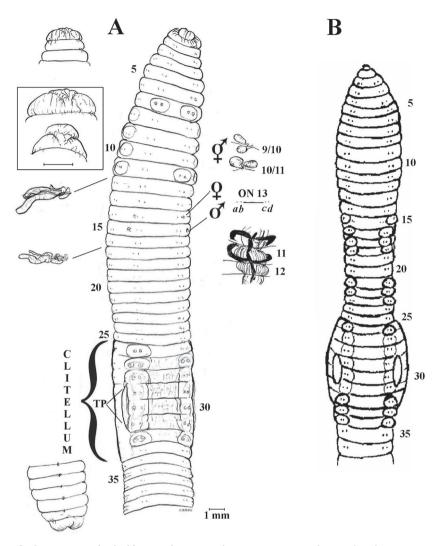


Figure 2. A *Eisenia nordenskioldi mongol* ssp. n. Holotype anterio-ventral view, dorsal prostomium [plus enlargements with that of P1 boxed], posterior, plus actual setal ratios on 13; spermathecae and calciferous glands *in situ*, nephridia in 12 & 17 **B** *E. n. polypapillata* after Perel' (1969: text-fig) for fair use comparison.

ial anteriorly in 14. Hearts in 7-11. Nephridial bladders simple, sausage-shaped (in all segments inspected). Calciferous glands large and moniliform in 11 & 12. Crop in 15-16; muscular gizzard in 17-18 with septum 17/18 to midriff. Intestine proper from 19; slight typhlosole noticeably developing to inverted T-shaped from about 27,28. Gut contents mixed coarse organic material and some soil with mica flakes (i.e., a topsoil species). Apart from some loose gregarines, no parasites were observed in the coelom.

Remarks. Lack of spermatozoal iridescence indicates parthenogenesis. *Eisenia* nordenskioldi mongol sub-sp. n. compares to the nominal subspecies and to *E. n. poly-*

papillata Perel', 1969 differing from both due, at least, to its arrangement of setal tumescences. Kobayashi (1940 p. 282, 1941 p. 148) redescribed *E. nordenskioldi* from Manchuria [=Northeast China] and northern Korea, while Zicsi (1972 p. 131) summarized *E. nordenskioldi* from Pyongyang, North Korea. These taxa are compared in Table 1. Additionally, the DNA barcodes in Appendix 1 help define new and old taxa.

Eisenia nordenskioldi onon ssp. n. http://species-id.net/wiki/Eisenia_nordenskioldi_onon Fig. 3

Material examined. Holotype (H) NIBR IV0000261277 (mature, dissected, providing DNA sample - wo65) plus six sub-adults provisionally listed as paratypes (IV000061278) and a 'tail', all poorly-preserved in same batch from "2012-7-20 Dadal". Unidentifiable were ca. 20 specimens (IV0000261279) some having clitella ca. 24-33 and TP ca. 28-30, also poorly-preserved from crowding in a single tube, labelled "2012-7-21 Dadal". All specimens collected by NIBR's Mr T.-S. Park.

Etymology. Nominative noun in apposition after sample region where Dadal and the upper Onon River are supposed birthplace and likely final resting place of Temüjin (otherwise known as Genghis Khan).

Description. Body medium sized, H 100 mm. Segments 170. Reddish pink anterior-dorsum to segment 15 otherwise unpigmented. Epilobous. Pale laterally around *cd* in 8-11 and slightly tumid *ab* on 11-12 and possibly somewhat on clitellum. First dorsal pore 4/5. Spermathecal pores in 9/10/11 mid-dorsally. Female and male pores slight, lateral of *b* setae on 14 and 15, respectively. Nephridia sporadically visible lateral of *b* lines near intersegments (at least on clitellum) otherwise near *d* lines? Clitellum, pale from 24 dorsally or laterally 25-33, i.e., 24,25-33. TP longitudinally lenticular lateral of *b* 28-31. External features rather unclear due to poor preservation.

Internally similar to nominal subspecies. Seminal vesicles in 9-12. Testis iridescent, free in 10 & 11. Calciferous glands in 11 & 12, vascularized and extending slightly into adjacent segments. Nephridial bladders sausage-shaped. Gizzard 17-18 and thin inverted T-shaped typhlosole present. Soil with coarse organic debris in gut. No parasites were noted.

Remarks. The current taxon differs from previously described subspecies (Tab. 1 and Appendix 2) on its clitellum, TP and tumescences; moreover it appears fertile. Fresher and better preserved material should confirm this analysis. In the meantime, although physically closest to *E. n. mongol*, it is clearly separated objectively on mtDNA data (Appendix 1). This compares to its sibling species-complex: European *Eisenia fetida* (Savigny, 1826) *vs. E. andrei* Bouché, 1972 that is claimed to differ molecularly on enzyme gel electrophoresis, e.g. by Jaenike (1982) based on material from New York, but never yet on respective types of either taxon (see Appendix 1 and Discussion).

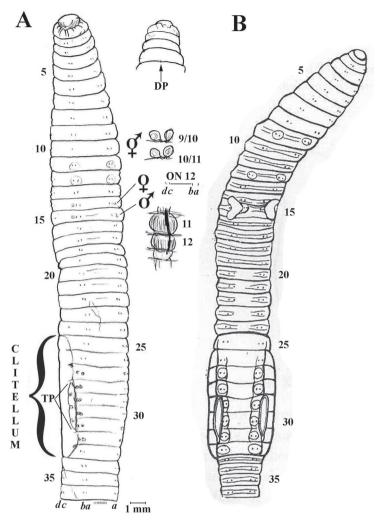


Figure 3. A *Eisenia nordenskioldi onon* ssp. n. Holotype sketched as for Figs 1–2 B *Allolobophora harbinensis* Kobayashi, 1940: fig. 6 (*incertae sedis*) for comparison.

Discussion

Interest in natural and acquired species ranges intensifies with global climate concerns. Specific responses to extreme physico-chemical factors are also of interest. Lee (1985 p. 44) reports Ghilarov's claim that *Eisenia nordenskioldi* revives after long periods of being frozen, with freeze tolerance down to -30°C recorded for *E. nordenskioldi* (subspecies?) by Holmstrup and Petersen (1997) and Berman and Leirikh (1985). Berman et al. (2002) further report on adaptation to arid conditions. Its sibling species, *Eisenia fetida*, common at altitude in the Himalayas (Stephenson 1925), may be found in Spitzbergen or Siberia wandering on or under snow (some reports possibly misidentifications of *E. nordenskioldi*?); and it is also found in deserts (e.g. of Arizona by

Gates 1967) and Csuzdi and Pavlicek (2005a, b) recently report it from Mar Saba and Samaria, Israel and Jordan. *Eisenia fetida* was further located at hot springs on subarctic Iceland and a fumarole at subtropical Raoul Island, N.Z.; its experimental temperature range is given as -2° to +40°C (Lee 1985 tab. 2).

Regarding natural distributions of lumbricid earthworms and species identities, after synonymy of *Helodrilus (Bimastus) indicus* Michaelsen, 1907, Gates (1958 p. 6, 1972 p. 108) delineated the natural southern boundary of Lumbricidae in Asia north of the Hindu Kush and Karakorum ranges and from Baluchistan west to the Pacific. He thought endemicity of any lumbricid south of Tian Shan and Altai Mts (where giant *Eisenia magnifica* occurs) into Mongolia or Northeast China would be quite unexpected. Gates (1972 p. 108) said that his synonymy (in *Aporrectodea rosea*) was not accepted by all authors, indeed Easton (1983 p. 478) resurrected Michaelsen's taxon as *Dendrobaena indica*, and whereas transfer was questioned by others (cf. genus *Healyella*), Dr Cs. Csuzdi (2003 pers. comm.) informed that "*I have seen the two type specimens. It seems a distinct species with unknown origin*". Regardless of its generic status, *De. indica* or *He. indicus* can no longer be thought to have been endemic to India, and neither is athecal Kashmiri *Al. prashadi* (Stephenson, 1922) as noted below.

Although Perel' (1969 p. 62) thought it likely that *Allolobophora harbinensis* Kobayashi, 1940 belonged in synonymy of *Eisenia nordenskioldi*, the characters Kobayashi (1940) provided showed similarity to his other three new species that were comparable to *Helodrilus (Allolobophora) prashadi* Stephenson, 1922: 440, another non-native from India and, after Gates (1958), usually placed in synonymy of *Ap. rosea*. Kobayashi's data are given in Table 2, albeit all five taxa are currently held in the extensive (four page!) synonym list of *Aporrectodea rosea* (Savigny, 1826) (e.g., by Gates 1974, Easton 1983, Blakemore 2008a, 2010, 2012; cf. Tab. 2). Quoting the generic definition by Michaelsen (1900 p. 471), Kobayashi (1940) presumably attributed his taxa to *Eisenia* as then defined only when the spermathecae were present and in or near the mediandorsal line, otherwise he put them into *Allolobophora* (including parthenogens?).

Possibly *Al. harbinensis* is a sexual morph (and therefore an invalid synonym) of *Al. hataii*. Alternatively, it may represent the amphimixic form of a separate taxon or, equally possible, they are subspecies of either of *E. fetida* (most likely) or *E. nor-denskioldi* but with spermathecal pores more lateral in *cd* lines. Nothing of substance separates Kobayashi's *Al. jeholensis* from his page prior *Al. dairenensis* so it, at least, should be subsumed. Both have the flared clitella in 29-31 characteristic of *Ap. rosea* and neither are superficially distinguishable from *Aporrectodea rosea* itself defined with clitellum in 25,26-31,32 and TP 29-½31,31 or thereabouts, plus several combinations of setal tumescences. Internally *Ap. rosea* has spermathecae absent or in 9/10/11 dor-sally; calciferous glands in 10; U-shaped nephridial bladders and it has a compound typhlosole – see Blakemore (2010, 2012). Thus possibly some or all of Kobayashi's taxa, as well as athecal *Al. prashadi*, may either be Northeast China candidates for *Ap. rosea* or for parts of the *E. fetida* and *E. nordenskioldi* spp.-complexes. Interestingly, Kobayashi (1940 pp. 282-287) describes *Eisenia nordenskioldi* sub-species as well as both *E. rosea* and *E. fetida* from Northeast China! But, since he omits crucial morphological

	<i>Al. hataii</i> Kob., 1940: 288	<i>Al. harbinensis</i> Kob., 1940: 290	<i>Al. dairenensis</i> Kob., 1940: 291 (*)
Length (mm)	78–97	76–96	80–111 (41–53*)
Segments	134–142	134–144	137–139 (132–140*)
Prostomium	Pro-epilobous	Pro-epilobous	Pro-epilobous
Colour	Grey	Grey	Pinkish (Pale*)
Setae <i>aa:ab</i> ratio	96:7 (post-clit.)	93:7.5	83:8 (40:3.8*)
1 st dorsal pore	4/5/6	4/5	4/5
Spermathecae	Absent	9/10/11 in <i>cd</i>	Absent
Papillae in <i>ab</i>	(9)15, 16, 25–32	9, 12, 27–32	9, 15, 16, 23–33
Paler tumid <i>cd</i>	10-12	9, 10, 12	10-12 (9-12*)
Clitellum	24-32,33	25,26–32,33	23–33 (23–32,33*)
ТР	29-31	29–31	29-31
Male pores	Prominent	Horseshoe-shape	Prominent
Neph. Bladders	?	?	?
Ca Glands	;	?	?
Typhlosole	?	?	?

Table 2. Similar *Allolobophora* species (or rather parthenogenetic morphs?) as described by Kobayashi (1940) with characters he used for separatation bolded.

*For Al. jeholensis Kob., 1940: 293 that differs inconsequentially from Al. dairenensis.

information ("?s" in Tab. 2), more work is therefore required for resolution of all Kobayashi's taxa – extending to DNA analysis of primary types, if locatable and their DNA viable. More probably (topotypic) neotypes will be required – as per Blakemore et al. (2010) – to permit objective comparison with complete and correct identifications on GenBank notwithstanding. Such tasks far exceed the brief of the present study.

For *Eisenia nordenskioldi* spp-complex, Perel' (1969) separated her *E. n. polypapillata* from the nominal type and a similarly unpigmented, *E. n. pallida* (Malevic, 1956) on the basis of its numerous papillae between the male pores and clitellum, and on the wider distance separating the spermathecal pores from the mid-dorsal line (Tab. 1). Dr Perel (pers. comm. Dec. 2012) now suspects both subspecies are variations of the same taxon, however this too would require reference to the earlier *pallida* and *acystis* types (if locatable).

As with *E. fetida*, mere colour differentiation is probably inadequate. Kobayashi (1940), whose taxa were subsequently combined irrespective of their pigmentation, said typical *E. nordenskioldi* somewhat resembled *E. fetida* but were not quite so banded intersegmentally. In contrast, Zicsi (1972) noted his *E. nordenskioldi* specimens reddish in life, when preserved were colourless. Thus wide intraspecific colour variations seem permissible in parts of *E. nordenskioldi* too.

Some possibly similar species from the Siberian region are *Dendrodriloides grandis* perelae (Kvavadze, 1973) [syn. *Eisenia perelae polysegmentica* Kvavadze, 1979 (non Kvavadze, 1973)], *E. sibirica* Perel & Graphodatsky, 1985, *E. tracta* Perel, 1985, *E. ventripapillata* Perel, 1985 and *Eisenia angusta* Perel, 1994. In the opinion of its author, *E.*

ventripapillata is certainly a separate species to *E. nordenskioldi*; however, it is perhaps closer to *E. acystis* (T. Perel pers. comm. via Anna Leirikh, 27th Feb. 2013). The diagnostic comparison of *E. ventripapillata* given was as an unpigmented worm with clitellum extending to 32/33 and TP occupying three segments at least from ½28 or 28, whereas in *E. nordenskioldi* the TP is always from segment 29 (and clitellum to 33/34).

Another Siberian species claimed to be similar but separate from *E. nordenskioldi* is *Eisenia atlavinyteae* Perel & Graphodatsky 1984: 611 (sometime spelt "*atlavynteae*", "*atlaviniteae*" or "*atlavyntae*" and authored "Perel, Graf., 1985"). Vsevolodova-Perel and Bulatova (2008a, b) commented on polyploidy: "*Amphimictic autopolyploid races of two species of the Asian genus* Eisenia, E. nordenskioldi *and* E. atlaviniteae [sic, lapsus], *are widespread in Siberia, from its southern boundary to the arctic region, while polyploid Lumbricidae in the East-European plain, except for the Volga region, are represented mainly by parthenogenetic forms of other genera.*"

Polyploidy is often associated with parthenogenetic species complexes. Sexual forms of the *Eisenia nordenskioldi* species-complex are reported to have even ploidy levels (orthoploids with $2\times$ being equal to 36 rather than 24 according to Bulatova et al., 1987) ranging from 2n-8n, while the only previously recorded parthenogen is a deep-burrowing and athecal septaploid (7n), *E. nordenskioldi acystis* (Michaelsen, 1903) (with $10\times = 110$ -l15) found in the Talasskii Alatau mountains (Perel and Grafodatsky 1983) that Viktorov (1997) called a "*race*" (and, if so, an invalid taxon). Other taxa like *E. nordenskioldi pallida* may be di- or tetraploid, and ecological differences of polyploid vs. diploid morphs shows wide distribution and variation: the more wide, the higher the ploidy level (Perel' 1987, Grafodatsky et al. 1982, Perel and Bulatova 2008a, b).

Regarding distribution of the species-complex, Kobayashi (1940, 1941) found *E. nordenskioldi nordenskioldi* to be prevalent in the DongBei Region of China and North Korea; differentiating his more darkly pigmented *E. nordenskioldi manshurica* subspecies (Appendix 2 cf. Tab. 1) that he also thought similar to Caucasian *E. n. lagodechiensis* (Michaelsen, 1910) but lacking its glandular male pores, as do all the other sub-species. Dr Perel's *E. n. polypapillata* is from the Dzungarian Alatau mountain range at Almaty Province of south-eastern Kazakhstan. The current species are from much further east in Mongolian river tributaries flowing from the Khentii Mountains to the steppes.

Perel' (1987) states: "..Eisenia nordenskioldi *in southern Kazakhstan, Siberia and the Far East is represented by the poorly pigmented form* pallida. *The typical form is significantly more widespread, in Siberia reaching the regions of the far north and also occurring in the eastern and south-eastern parts of the European USSR*" and Perel' (1997 p. 22) gives the location of dubious *Eisenia nordenskioldi pallida* morph or subspecies in "..Китая и на севере Корея." (= China and in northern Korea). These citations by Perel (1979 pp. 75, 267, 1997 pp. 69, 70) may be mistaken if priority yields to *Eisenia acystis* (Michaelsen, 1903), thus leaving *Eisenia nordenskioldi pallida* Malevics, 1956 as *species inquirendum*. Historical reports of the nominal taxon from the Azores and Hawaii are probable misidentifications with *E. fetida* (as noted by Michaelsen, 1900 p.

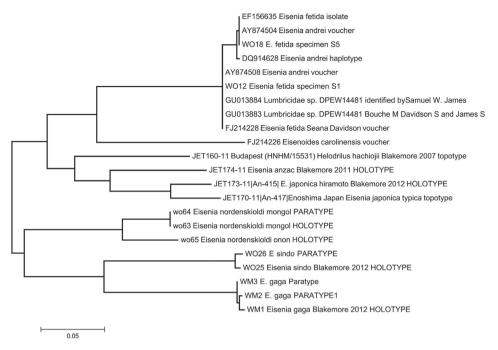


Figure 4. MEGA 5.1 default NJ-ML phylotree of COI barcodes (with sequences aligned using the Clustal X option defaults and S1 (WO12), S5 (WO18) and *E. gaga* complements reversed) showing unreliability of GenBank (blast.ncbi.nlm.nih.gov/genbank) and/or Bold Systems (boldsystems.org) voucher names compared to eloquent power of barcoding definitive ICZN 1° types. Cf. data in Appendix 1.

476); while Garman (1888 p. 73) said that *E. nordenskioldi* was: "*Obtained by Eisen in Siberia; credited to North America by Vejdovsky*", i.e., its USA credit was mistaken too.

Confusion between these sibling species may have been common. Both Michaelsen (1903, 1910) and Gates (1972 p. 103) recognized variability of (parthenogenetic and/or polyploidal) morphs and close relationships of Siberian *Eisenia nordenskioldi* (Eisen, 1879) with European *E. fetida* (Savigny, 1826), Gates saying they were "*indistinguishable specifically from each other by any of the characters of the classical system*" and differing substantially only in the number of atyphlosolate posterior segments. The whole *Eisenia fetida* species-complex yet requires evaluation with consideration of ICZN compliance. For example, as noted above, Jaenike (1982) avoided types and overlooked the synonyms with priority over *E. andrei*, the first being *E. semifasciatus* (Burmeister, 1835) which has not yet been tested and neither have any of Kobayashi's species as noted herein. Moreover, at least Stop-Bowitz (1969, tab. V) maintains Scandinavian *E. fasciata* Backlund, 1948 which is often included in *E. fetida* synonymy by most authors along with ca. 14 other names, but more often than not (especially in chemical/molecular studies by non-taxonomists) these available synonyms are completely overlooked (see also the discussion in Blakemore et al. 2010).

This notion, that components of the E. fetida and E. nordenskioldi spp. complexes are indistinct, is gradually being falsified by refined genetic information complementing the morphology of taxa under rules of ICZN (1999) that disallows nomenclatural availability to varietal forms, morphs or races. However, further considerations are, firstly, that genetics only reveals a part of the information on a taxon while a morphological character is often controlled and manifest from interplay of several genes throughout the organism's ontogeny and phylogeny (with ontogeny defined as the history of structural change in any biotic entity whether a cell, an organism, or a population of organisms, i.e., a species). Secondly, regardless of data being based on DNA or morphology, or on both of these, it is only the condition pertaining to the ICZN (1999) defined type-specimen that defines the scientifically-named species. Hence a chronic confusion of all E. fetidalandrei results - see Blakemore (2006, 2010, 2012b, 2013a, b) and Blakemore et al. (2010), the latter while also providing a model from the first COI barcode of an earthworm's neotype, comments on the shortcomings of all previous molecular studies. Just as Blakemore (2011) observed regarding a New Zealand paper: "as with several previous molecular phylogenetic works, the only errors in their otherwise informative study are the names".

The genus is a contrivance itself defined by its type-species' type; ditto a family.

Despite morphological limitations (Tabs 1–2), objective DNA data (Appendix 1) and regulated ICZN taxonomy (Appendix 2) complement comfortably herein (Fig. 4).

Acknowledgements

Specimens and DNA sequencing were kindly provided by Mr Tae-Seo Park of NIBR.

Dr Anna Leirikh (Institute of Biological Problems of the North, Far East Branch, Russian Academy of Sciences, Magadan) and Dr Tamara S. Perel in Russia generously presented and translated key reprints while commenting constructively on earlier species. Prof. Wonchoel Lee of Hanyang University helped facilitate support under auspices of ongoing faunal studies of Korea and adjacent regions. ZooKeys staff and referees are thanked for advice and encouragement to complete this work.

References

- Berman DI, Leirikh AN (1985) The ability of the earthworm *Eisenia nordenskioldi* (Eisen) (Lumbricidae, Oligochaeta) to endure subfreezing temperatures. Proceedings of the Academy of Sciences USSR 285: 1258–1261.
- Berman DI, Leirikh AN, Alfimov AV (2002) On the resistance of the earthworm, *Eisenia nor*denskioldi (Oligochaeta, Lumbricidae), to extremely low soil humidity in the north-eastern part of Asia Entomological Review 82: 62–72.

- Blakemore RJ (2003) Japanese Earthworms (Annelida: Oligochaeta): a Review and Checklist of Species. Organisms, Diversity and Evolution 3(3): 241–244. Electronic Supplement 2003–11 http://www.senckenberg.de/odes/03-11.htm
- Blakemore RJ (2004) A provisional list of valid names of Lumbricoidea (Oligochaeta) after Easton, 1983. In: Moreno AG, Borges S (Eds) Advances in earthworm taxonomy (Annelida: Oligochaeta). Universidad Complutense, Madrid, 75–120.
- Blakemore RJ (2006) Cosmopolitan Earthworms an Eco-Taxonomic Guide to the Peregrine Species of the World. 2nd Edn. VermEcology, Yokohama, Japan, CD-ROM Monograph, 650 pp.
- Blakemore RJ (2008a) An updated list of valid, invalid and synonymous names of Criodriloidea and Lumbricoidea (Annelida: Oligochaeta: Criodrilidae, Sparganophilidae, Ailoscolecidae, Hormogastridae, Lumbricidae, Lutodrilidae). Chapter 10 in: A Series of Searchable Texts on Earthworm Biodiversity, Ecology and Systematics from Various Regions of the World. Online: http://www.annelida.net/earthworm/Lumbricidae.pdf
- Blakemore RJ (2008b) Checklist of USSR/Russian Federation taxa updated from Perel (1979, 1997). Chapter 19 in: A Series of Searchable Texts on Earthworm Biodiversity, Ecology and Systematics from Various Regions of the World. http://www.annelida.net/earthworm/ Russian%20taxa%20updated%20from%20Perel.pdf
- Blakemore RJ (2010) Cosmopolitan Earthworms an Eco-Taxonomic Guide to the Peregrine Species of the World. 4th Edn. VermEcology, Yokohama, Japan, CD-ROM Monograph, pp. 750.
- Blakemore RJ (2011) Further records of non-cryptic New Zealand earthworms. ZooKeys 160: 23–46. doi: 10.3897/zookeys.160.2354
- Blakemore RJ (2012a) On Schmarda's lost worm and some newly found New Zealand species. Journal of Species Research 1(2): 105–132. http://www.nibr.go.kr/english/event/ journal_spe_3.jsp
- Blakemore RJ (2012b) Cosmopolitan Earthworms an Eco-Taxonomic Guide to the Peregrine Species of the World. 5th Edn. VermEcology, Yokohama, Japan, CD-ROM Monograph, 950 pp.
- Blakemore RJ (2013a) Jeju-do earthworms (Oligochaeta : Megadrilacea) Quelpart Island revisited. Journal of Species Research 2(1): 15–54.
- Blakemore RJ (2013b) Ulleung-do Earthworms Dagelet Island revisited. Journal of Species Research 2(1): 55–69.
- Blakemore RJ, Grygier MJ (2011) Unravelling some Kinki worms (Annelida: Oligochaeta: Megadrili: Lumbricidae) Part III. Journal of Soil Organisms 83(2): 231–244. http://www.senckenberg.de/ files/content/forschung/publikationen/soilorganisms/volume_83_2/06_artikel_blakemore.pdf
- Blakemore RJ, Park T-S (2012) Two new South Korean species compared to *Eisenia koreana* (Zicsi, 1972) and to *Eisenoides* Gates, 1969 from USA (Annelida : Oligochaeta : Lumbricidae). Animal Systematics, Evolution and Diversity 28(4): 297–303. doi: 10.5635/ASED.2012.28.4.297
- Blakemore RJ, Kupriyanova E, Grygier MJ (2010) Neotypification of *Drawida hattamimizu* Hatai, 1930 (Oligochaeta:Megadrili:Moniligastridae) as a model linking mtDNA (COI) sequences to an earthworm type, with a response to the 'Can of Worms' theory of cryptic species. ZooKeys 41: 1–29. doi: 10.3897/zookeys.41.374
- Csuzdi Cs (2012) Earthworm species, a searchable database. Opuscula Zoologica 43(1): 97–99. www.earthworm.uw.hu

- Csuzdi Cs, Pavlicek T (2005a) Earthworms (Oligochaeta) from Jordan. Zoology in the Middle East 34: 71–78. doi: 10.1080/09397140.2005.10638085
- Csuzdi Cs, Pavlicek T (2005b) Earthworms from Israel II. Remarks on the genus *Perelia* Easton, 1983 with descriptions of a new genus and two new species. Acta Zoologica Academiae Scientiarum Hugaricae 51(2): 75–96.
- Csuzdi Cs, Zicsi A (2004) Earthworms of Hungary (Annelida: Oligochaeta, Lumbricidae). Pedozoologica Hungarica 1: 1–271.
- Easton EG (1983) A guide to the valid names of Lumbricidae (Oligochaeta). In: Satchell JE (Ed.) Earthworm Ecology - From Darwin to Vermiculture. Chapman & Hall, London, 475–487. doi: 10.1007/978-94-009-5965-1_41
- Garman H (1881) On the anatomy and histology of a new earthworm (*Diplocardia communis*, gen. et, sp. n.). Bulletin of the Illinois state laboratory of natural history. Vol. III, art. IV: 47–78. http://www.archive.org/stream/bulletin318871895illi#page/72/mode/2up
- Gates GE (1958) Contibutions to a revision of the earthworm family Lumbricidae. II Indian species. Breviora 91: 1–16.
- Gates GE (1967) On the earthworm fauna of the Great American Desert and adjacent areas. Great Basin Naturalist 27: 142–176.
- Gates GE (1972) Burmese Earthworms, an introduction to the systematics and biology of Megadrile oligochaetes with special reference to South-East Asia. Transactions of the American Philosophical Society 62(7): 1–326. http://www.jstor.org/stable/1006214, doi: 10.2307/1006214
- Gates GE (1974) Contributions to North American earthworms (Annelida). No. 12: Contribution to a revision of the earthworm family Lumbricidae XI. *Eisenia rosea* (Savigny, 1826). Bulletin of the Tall Timbers Research Station 16: 9–30.
- Gates GE (1982) Farewell to North American megadriles. Megadrilogica 4: 12–80.
- Grafodatsky AS, Perel TS, Radzhabli SL (1982) Chromosome sets of two forms of *Eisenia nor*denskioldi (Eisen) (Oligochaeta: Lumbricidae). Doklady Akademii Nauka 282: 1514–1516.
- Hebert PDN, Cywinska A, Ball SL, deWaard JR (2003) Biological identifications through DNA bar-codes. Proceedings of the Royal Socielty, B. 270: 313–321.
- Holmstrup M, Petersen BF (1997) Freeze-tolerance in the subarctic earthworm *Eisenia norden-skioeldi* (Eisen). CryoLetters 18: 153–156.
- ICZN (1999) International Code of Zoological Nomenclature (4th edition). International Trust for Zoological Nomenclature, c/o Natural History Museum, London, 306 pp. http://www.iczn.org/iczn/index.jsp
- Jaenike J (1982) 'Eisenia foetida' is two biological species. Megadrilogica 4: 6-8.
- Kobayashi S (1940) Terrestrial Oligochaeta from Manchoukuo. The Science reports of the Tohoku Imperial University, IV Series 15: 261–256.
- Kobayashi S (1941) Earthworm of Korea. II. The Science reports of the Tohoku Imperial University (B) 16: 147–156.
- Kvavadze E (1993) A new genus of earthworms *Omodeoia* gen. nov. (Oligochaeta : Lumbricidae). Bulletin of Academy of Sciences, Georgia 148: 129–134.
- Lee KE (1985) Earthworms Their Ecology and Relationships with Soils and Land Use. Academic Press, Sydney, 411 pp.

- Michaelsen W (1900) Das Tierreich Vol. 10: Vermes, Oligochaeta. Friedländer & Sohn, Berlin, 575 pp. www.archive.org/details/oligochaeta10mich
- Michaelsen W (1903) Neue Oligochaeten und neue Fundorte alt-bekannter. Mit einer Tafel. Mitteilungen aus dem Naturhistorischen Museum in Hamburg 19: 1–54. http://archive. org/stream/mitteilungenausd19natu#page/n7/mode/2up
- Michaelsen W (1910) Zur Kenntnis der Lumbriciden und ihrer Verbreitung. Annuaire du Musée Zoologique de l'Académie Impériale des Sciences, St.-Petersburg 15: 1–74.
- Perel' TS (1969) Die Regenwurmer (Lumbricidae) des Gebirgigen Mittelasian. Pedobiologia 9: 55–68.
- Perel' TS (1979) Range and Regularities in the Distribution of Earthworms of the USSR Fauna (with keys to Lumbricidae and other Megadrili) Moscow: Nauka (Academy of Sciences of the USSR, Laboratory of Forest Science), 272 pp. [In Russian: English summary]
- Perel' TS (1985) Peculiarities of the earthworm fauna (Oligochaeta, Lumbricidae) in the Altai refugia nemoral (broad-leaved) vegetation. Doklady Biological Sciences. Proceedings of the Academy of Sciences of the USSR 283(3): 752–756. [In Russian, kindly translated by Dr Anna Leirikh. Originally reference: Перель Т.С. Особенности фауны дождевых червей (Oligochaeta, Lumbricidae) в Алтайских рефугнумах неморальной растительности // Доклады Академии Наук СССР. 1985. Т. 283, № 3. С. 752–756].
- Perel' TS (1997) The earthworms of the fauna of Russia. Cadaster and key. Nauka, Moscow, 102 pp. [In Russian with English summary, published with author's name T.S. Vsevolodova-Perel].
- Perel TS, Grafodatsky AS (1983) Polymorphism of *Eisenia nordenskioldi* (Eisen) (Oligochaeta; Lumbricidae). Doklady Akademii Nauka 269: 1019–1021.
- Perel TS, Graphodatsky AS (1984) New species of the genus *Eisenia* (Lumbricidae, Oligochaeta) and their chromosome sets. Zoologicheskij Zhurnal 63: 610–612.
- Reynolds JW, Cook DG (1976) Nomenclatura Oligochaetologica: a catalogue of names, descriptions and type specimens of the Oligochaeta. University of New Brunswick, Fredericton (or Ottawa, Runge Press), 217 pp.
- Stephenson J (1925) Oligochaeta from various regions, including those collected by the Mount Everest Expedition 1924. Proceedings of the Zoological Society of London 95(3): 879– 907. doi: 10.1111/j.1469-7998.1925.tb07109.x
- Tamura K, Peterson D, Peterson N, Stecher G, Nei M, Kumar S (2011)MEGA5: Molecular Evolutionary Genetics Analysis using maximum likelihood, evolutionary distance, and maximum parsimony methods. Molecular Biology and Evolution 28(10): 2731–2739. doi: 10.1093/molbev/msr121
- Viktorov AG (1997) Diversity of polyploidy races in the family Lumbricidae. Soil Biology and Biochemistry 29: 217–221. doi: 10.1016/S0038-0717(96)00086-7
- Vsevolodova-Perel TS (1988) Earthworm species distribution in the northern Palearctic (USSR). In: Krivolutzkij DA (Ed.) Soil biology of northern Europe. Nauka Publishing House, Moscow, 84–99. [In Russian]
- Vsevolodova-Perel TS, Bulatova NSh (2008a) Polyploid races of earthworms (Lumbricidae, Oligochaeta) in the East European plain and Siberia. Izvestiya Akademii Nauk, Seriya Biologicheskaya 4: 448–452.

- Vsevolodova-Perel TS, Bulatova NSh (2008b) Polyploid races of earthworms (Lumbricidae, Oligochaeta) in the East European plain and Siberia. Biology Bulletin 35(4): 385–388. doi: 10.1134/S1062359008040092
- Zicsi A (1972) *Eiseniella koreana*, eine neue Regenwurm-Art (Oligochaeta: Lumbricidae) aus Korea. Annales historico-naturales Musei nationalis hungarici 64: 129–132. publication. nhmus.hu/pdf/annHNHM/Annals_HNHM_1972_Vol_64_129.pdf

Appendix I

DNA COI and BLAST analysis

Confidently proven barcode results will eventually be uploaded to GenBank (www. blast.ncbi.nlm.nih.gov/genbank) and/or Bold Systems (www.boldsystems.org).

[>WO7 Eisenia fetida specimen S3 from Jeju Island, Korea. Sample mixed/contaminated – megaBLAST result 99–100% A. trapezoides, or an unidentified French "Lumbricidae sp. DPEW31891" No. GU013952; this result identical with samples WO13 & WO14 I identified as Bimastos parvus from Jeju and A. trapezoides species-complex specimens from NZ, respectively; these obviously require redoing as noted in Blakemore (2013a)].

>WO12 Eisenia fetida specimen S1 from Jeju Island, Korea collected by RJB.

megaBLAST – 100% for "DNA barcodes for soil animal taxonomy: transcending the final frontier" by Bouche & James as unidentified "Lumbricidae sp."!, or 100% E. fetida, or 100% E. andrei by Perez-Losada, et al. 2005; GenBank Nos., GU013883.1, FJ214228.1, AY874508.1, none being based on valid types; or 99% for "Eisenia andrei haplotype" DQ914628.1 this again not an ICZN valid type designation.

Recheck analysis as w11 yielded exactly same - nBLAST Id = 617/617 (100%). QED. >WO18 *E. fetida* specimen S5, 4th April, 2012 mainland Korea collected by RJB.

megablastBLAST –100% *Eisenia andrei* by Perez-Losada et al. 2005, or 100% *E. fetida* from USA, or 99% "*DNA barcodes for soil animal taxonomy: transcending the final frontier*" by Bouche & James an unidentified French "*Lumbricidae sp.*" with Gen-Bank Nos. AY874504.1, EF156635.1, GU013884.1 – none valid ICZN types.
nBLAST WO12 vs. WO18 Id = 644/652 (99%), i.e., tolerably the same taxon.
>wo63 *Eisenia nordenskioldi mongol* H.

megaBLAST max id for random lumbricids =<83%, *i.e.*, new relative to GenBank. nBLAST wo63 vs. WO12 *E. fetida* Id = 497/617 (81%), i.e., clearly different spp. >wo64 *Eisenia nordenskioldi mongol* P. nBLAST "H" *vs.* "P" Id = 618/618 (100%), i.e., ostensibly the same taxon. QED. >wo65 *Eisenia nordenskioldi onon* H.

megaBLAST max. alignment for random lumbricids =<84%, i.e., again nothing similar yet on GenBank but future comparisons with this definitive type now possible. nBLAST wo65 vs. wo63 Id = 562/609 (92%), i.e., ostensibly different (sub-)species.

All above sequences and megaBLAST results are compared in a MEGA 5.1 default phylotree (Fig. 4) against Japanese *E. japonica* (Michaelsen, 1892) plus some of its sibling species, and against FJ214226 *Eisenoides carolinensis* (Michaelsen, 1910) from USA as the author discusses in Blakemore and Park (2012). Specifically, all *Eisenia andrei* Bouché, 1972 records may be dismissed or falsified in favour of any of the 14–15 prior synonyms of *E. fetida* (Savigny, 1826) that are thoroughly detailed in Blakemore (2004, 2008, 2010, 2013) and are cogently discussed in Blakemore et al. (2010). As Blakemore (2011) observed in relation to a New Zealand study: "as with several previous molecular phylogenetic works, the only errors in their otherwise informative study are the names."

Appendix 2

Annotated checklist of Eisenia nordenskioldi species-complex (chronological)

- E. nordenskioldi nordenskioldi (Eisen, 1879: 6). [Emend. corr. from nordenskiöldi e.g. by Blakemore (2008a p. 39); Perel (1979 p. 218) originally included Allolobophora acystis in synonymy; but she later stated (Perel 1997 pp. 69–71) that the previous "E. acystis Michaelsen, 1903" synonym was erroneous. Miscited as "nordenskioeldi" by Blakemore (2004 p. 98) after Easton (1983 p. 480) from original spelling of "nordenskiöldi" and as per Michaelsen (1900 p. 476), since it is named after the famous explorer – Baron Nils Adolf Eric Nordenskiöld (1832–1901) – the 'ö' is Finnish and not a German umlaut so was corrected under ICZN (1999 Art: 32.5.2.1) with just the diacritic removed. Alternate original spelling "nordenskiöldii" Eisen (1879: 46). Name sometimes misspelt "nordenskioeldii", "nordenskiöldii", "nordenscioldi", "nordenskiöldii", or "nordenskjöldi" e.g. by Reynolds and Cook (1976 p. 145); misquoted as "Eisen, 1873" in Perel' (1997 p. 69)]. Furthermore, Reynolds and Cook (1976 p. 85) cite a taxon: "Eisenia nordenskjöldi var. caneasia Mich., 1907: 82" (sic), probably a mistake for Eisenia nordenskioldi caucasica that they omit].
- E. nordenskioldi caucasica Michaelsen, 1903: 38 species inquirendum [non Dendrobaena caucasica Kulagin, 1889 (= D. veneta)]. [Often misdated "1902" as with acystis. From Transcaucases, to 2,500 m altitude (Michaelsen, 1903 p. 39) found also in association with E. fetida; its clitellum is 24,25-33 and TP 27,28-31 or 28-1/232. Although Michaelsen has types in St. Petersberg they are listed in Hamburg (6959) by Reynolds and Cook (1976 p. 85) for their "Ei. nordenskjöldi caneasia Mich., 1907: 82" (sic, lapsus pro caucasica) in a 1907 Georgian publication that seems not to exist. Easton (1983 p. 480) at least placed caucasica in synonymy of E. fetida, although this placement requires re-evaluation with the benefit of recent taxonomic advances (e.g., DNA and IBM)].
- 3. E. nordenskioldi acystis (Michaelsen, 1903: 43) species inquirendum. [Originally Helodrilus acystis; ?non "Haplotaxis acystis Michaelsen, 1903: 43" (lapsus?) this taxon, often repeated on species databases, has the same publication data and is likely a mistake]. [A parthenogenetic sub-species of some part of the species-complex lacking spermathecae (and spermatophores?); it was unpigmented, described with clitellum in 26-33 and TP in 29-1/231; seminal vesicles in 9-12; cf. E. n. pallida. From Turkestan with types in St. Petersburg Museum. Dr T. Perel (pers. comm. via A. Leirikh 27th Feb. 2012) now considers it a separate taxon from E.

nordenskioldi. Note: Its publication date is confirmed as 1903 since the journal states "Augegeben am 27. Mai 1903" rather than "1902" as scheduled].

- 4. *E. nordenskioldi lagodechiensis* (Michaelsen, 1910: 18) *species incertae sedis*. [Originally in *Helodrilus*; returned to separate species level by Kvavadze (1993) because its developed male pores are apparently distinctive (cf. Kobayashi's, 1940 taxa). From Georgia, the types probably in St Petersburg].
- 5. *E. nordenskioldi manshurica* Kobayashi, 1940: 284 *species inquirendum*. [Sometimes included as a synonym of nominal sub-species, its characters probably justify its separation: Dark pigment. Length 111-144 mm, segments 154-175), clitellum in 26,27-34 and TP 29-32. Type-locality is likely Anshan, where two clitellate specimens were found (August, 1938) along with two aclitellate specimens; other semi-clitellates from Chinhsien and Mutanchiang but all syntypes are now lost following Pacific and Korean wars].
- 6. E. nordenskioldi pallida (Malevic, 1956: 439) species inquirendum (non Allolobophora pallida Bretscher, 1900: 41). [Cited in Perel' (1969 p. 62, 1979 pp. 75, 267) and Vsevolodova-Perel (1997 pp. 69-71) as E. nordenskiöldi pallida Malevic, 1956 latterly with restoration of synonym E. acystis (Michaelsen, 1903) this possibly a mistake as the priority would yield to E. acystis with acystis itself possibly remaining a synonym of the nominal subspecies. Both taxa overlooked by Reynolds and Cook (1976) and by Easton (1983). The original reference (listed as "Ucs. Zapisk. M. Gor. Ped. Inst. 61: 439-448" on www.earthworm.uw.hu) was inaccessible at time of current submission].
- E. nordenskioldi polypapillata Perel, 1969: 61 species inquirendum. [Its papillae and position of spermathecae, as originally described, are perhaps definitive (Tab. 1). Collected in May, 1967 from "Dsungar-Ala-Tau, Bezirk Sarkand, Försterei Topolevskoje" (a forestry station in Sarkand district of the Dzungarian Alatau mountain range at Almaty Province of south-eastern Kazakhstan); found in Apple and Fir forest at 1,200–1,500 m altitude. Holotype and Paratype from ten poorly-preserved specimens in Zoological Museum of Moscow University, No. W-10. Dr Perel now suspects it is synonymous (pers. comm. via Anna Leirikh Dec. 2012) "She also now suppose that E. n. polypapillata in fact is E. n. pallida, and some authors considers E. n. pallida as separate species"; however the relationship of both to prior E. n. acystis remains unclear as noted above].
- 8. E. nordenskioldi mongol Blakemore, 2013 ssp. n. with its DNA data provided.
- 9. E. nordenskioldi onon Blakemore, 2013 ssp. n. with its DNA data provided.