



# Taxonomic review of New World Tachyina (Coleoptera, Carabidae): descriptions of new genera, subgenera, and species, with an updated key to the subtribe in the Americas

Olivia F. Boyd<sup>1</sup>, Terry L. Erwin<sup>2</sup>

**I** Department of Integrative Biology, Oregon State University, Corvallis, OR 97331 USA **2** Department of Entomology, National Museum of Natural History, Smithsonian Institution, P.O. Box 37012, Washington, D.C. 20013–7012 USA

Corresponding author: Olivia F. Boyd (boydo@oregonstate.edu)

Academic editor: L. Penev | Received 30 July 2016 | Accepted 9 October 2016 | Published 20 October 2016

http://zoobank.org/3DE781B6-D48B-432B-9784-6703EA6B280B

**Citation:** Boyd OF, Erwin TL (2016) Taxonomic review of New World Tachyina (Coleoptera, Carabidae): descriptions of new genera, subgenera, and species, with an updated key to the subtribe in the Americas. ZooKeys 626: 87–123. doi: 10.3897/zookeys.626.10033

### Abstract

The classification of the carabid subtribe Tachyina (Trechitae: Bembidiini) is reviewed in light of newly discovered diversity from Central and South America. Described herein are three new genera (*Tachyxysta* gen. n., *Stigmatachys* gen. n., *Nothoderis* gen. n.), two new subgenera of *Meotachys* (*Scolistichus* subgen. n., *Hylotachys* subgen. n.) and two new subgenera of *Elaphropus* (*Ammotachys* subgen. n., *Idiotachys* subgen. n.). Two names previously synonymized under *Polyderis* (*Polyderidius* Jeannel, 1962) and *Elaphropus* (*Nototachys* Alluaud, 1930) are elevated to generic and subgeneric status, respectively. Eight new species are recognized: *Tachyxysta howdenorum* (type locality: México: Chiapas: El Aguacero, 680m); *Elaphropus marchantarius* (type locality: Brazil, Amazonas, Rio Solimões, Ilha de Marchantaria), *E. acutifrons* (type locality: Brazil: Pará, Santarém) and *E. occidentalis* (type locality: Perú: Loreto, Pithecia, 74°45'W 05°28'S); *Stigmatachys uvea* (type locality: Perú: Loreto: Campamento San Jacinto, 2°18.75'S, 75°51.77'W, 175–215m); and *Meotachys riparius* (type locality: Colombia: Amazonas: Leticia, 700 ft), *M. ballorum* (type locality: Brazil: Amazonas, Rio Negro Cucui), and *M. rubrum* (type locality: Perú: Madre de Dios: Rio Manu, Pakitza, 11°56°47'S 071°17°00'W, 356m). An updated key to the genera and subgenera of Tachyina occurring in the New World is provided, with accompanying illustrations.

#### Resumen

La clasificación de la subtribu Tachyina (Carabidae: Trechitae: Bembidiini) se revisa luego de diversidad que ha sido nuevamente descrita del Centro y Sur América. Aquí se describen tres géneros nuevos (*Tachyxysta* género nuevo, *Stigmatachys* género nuevo, *Nothoderis* género nuevo), dos subgéneros nuevos del *Meotachys* (*Scolistichus* subgénero nuevo, *Hylotachys* subgénero nuevo), y dos subgéneros nuevos del *Elaphropus* (*Ammotachys* subgénero nuevo, *Idiotachys* subgénero nuevo). Dos nombres taxonómicos previamente sinonimizados con *Polyderis* (*Polyderidius* Jeannel, 1962) y *Elaphropus* (*Nototachys* Alluaud, 1930) aquí son elevados a los niveles de género y subgénero, respectivamente. Se reconocen ochos espécies nuevos: *Tachyxysta howdenorum* (localidad tipo: México: Chiapas: El Aguacero, 680m); *Elaphropus marchantarius* (localidad tipo: Brazil, Amazonas, Rio Solimões, Ilha de Marchantaria), *E. acutifrons* (localidad tipo: Brazil: Pará, Santarém) and *E. occidentalis* (localidad tipo: Perú: Loreto, Pithecia, 74°45′W 05°28′S); *Stigmatachys uvea* (localidad tipo: Perú: Loreto: Campamento San Jacinto, 2°18.75′S, 75°51.77′W, 175–215m); and *Meotachys riparius* (localidad tipo: Colombia: Amazonas: Leticia, 700 ft), *M. ballorum* (localidad tipo: Brazil: Amazonas, Rio Negro Cucui), and *M. rubrum* (localidad tipo: Perú: Madre de Dios: Rio Manu, Pakitza, 11°56°47′S 071°17°00′W, 356m). Una clave actualizada con illustraciones de los géneros y subgéneros del Tachyina que ocurren en el Nuevo Mundo está incluída.

#### Resumo

A classificação da subtribo Tachyina (Carabidae: Trechitae: Bembidiini) está revisto à luz da diversidade recém-descrita da América Central e do Sul. Aqui são descritos três novos gêneros (*Tachyxysta* novo gênero, *Stigmatachys* novo gênero, *Nothoderis* novo gênero), dois novos subgêneros de *Meotachys* (*Scolistichus* novo subgênero, *Hylotachys* novo subgênero), e dois novos subgêneros de *Elaphropus* (*Ammotachys* novo subgênero, *Idiotachys* novo subgênero). Dois nomes taxonômicos anteriormente sinonimizadas com *Polyderis* (*Polyderidius* Jeannel, 1962) e *Elaphropus* (*Nototachys* Alluaud, 1930) são elevada aos níveis de gênero e subgênero, respectivamente. Oito espécies são reconhecidas: *Tachyxysta howdenorum* (localidade tipo: México: Chiapas: El Aguacero, 680m); *Elaphropus marchantarius* (localidade tipo: Brazil, Amazonas, Rio Solimões, Ilha de Marchantaria), *E. acutifrons* (localidade tipo: Brazil: Pará, Santarém) and *E. occidentalis* (localidade tipo: Perú: Loreto, Pithecia, 74°45'W 05°28'S); *Stigmatachys uvea* (localidade tipo: Perú: Loreto: Campamento San Jacinto, 2°18.75'S, 75°51.77'W, 175–215m); and *Meotachys riparius* (localidade tipo: Colombia: Amazonas: Leticia, 700 ft), *M. ballorum* (localidade tipo: Brazil: Amazonas, Rio Negro Cucui), and *M. rubrum* (localidade tipo: Perú: Madre de Dios: Rio Manu, Pakitza, 11°56°47'S 071°17°00'W, 356m). Também está incluída uma chave atualizada com ilustrações dos gêneros e subgêneros de Tachyina que ocorrem no Novo Mundo.

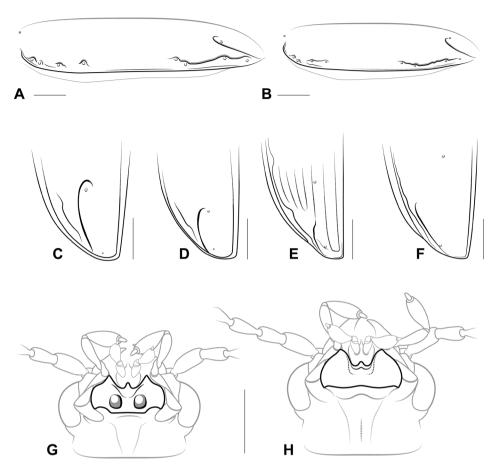
### **Keywords**

Elaphropus, Meotachys, Nototachys, Polyderidius, Polyderis, Nothoderis, Stigmatachys, Tachyxysta, Amazon basin

### Introduction

The cosmopolitan carabid subtribe Tachyina includes about 800 described species. In the Americas, tachyine diversity is greatest in the tropics, with species documented from a wide variety of habitats (riparian, hypogean, arboreal, corticolous, myrmecophilous, etc.). Detailed accounts of New World tachyine natural history are provided in previous publications by Erwin (1974b, 1991) and Adis et al. (1986).

Among Bembidiini, tachyines are well-defined morphologically. All but a few tachyines have at least a trace of an elytral apical recurrent groove, which can vary in



**Figure 1.** Basic characters for generic and subgeneric level identification of Tachyina. **A–B** Left elytron, lateral view, illustrating positions of elytral ombilicate setae and form of the 8<sup>th</sup> elytral interneur (other interneurs omitted) **A** *Paratachys fulvicollis*; **B** *Tachys vittiger* **C–F** Elytral apex **C** *Paratachys fulvicollis*; **D** *Tachys vittiger*. Scale bar 0.25 mm **E** *Elaphropus* (*Ammotachys*) *marchantarius* **F** *Tachyxysta howdenorum* **G–H** Head, ventral view, illustrated to show mentum **G** *Meotachys* (*Scolistichus*) *riparius* **H** *Elaphropus* (*Barytachys*) *nebulosus*. Scale bars = 0.25 mm.

form (Fig. 1C–F). The apicolaterally notched protibiae (visible in Fig. 2D–G, I) of all Tachyina s. str. easily distinguish them from their closest relatives, the Xystosomina, which possess simpler, truncate protibiae (Erwin 1994). The mentum of a tachyine beetle may either bear paired foveae (Fig. 1G) or lack these structures (Fig. 1H), and though major taxonomic groups of tachyines can be classified broadly according to this character (see Figure 5 in Ortuño and Arillo 2015), it is unlikely to be phylogenetically informative. The scope of this review is limited to the Tachyina of the New World, including brief diagnoses of all New World genera, as well as descriptions of new genera and new taxa that serve to clarify the boundaries and definitions of existing genera. Many additional species await description. The genus *Meotachys* Erwin, 1974 includes

a small number of undescribed species (including the largest tachyine known from the New World) in addition to those representing the two new subgenera described below. This genus is of special interest due to its diversity, its potential key phylogenetic position, and the discovery of several unique external characters. Known species of *Meotachys* vary remarkably in size and form, though all share a distinctively shaped apical portion of the 8<sup>th</sup> elytral interneur. *Meotachys* is unusually heterogeneous for a group of its size; alternatively, the species richness and diversity of this group may be much larger than that which is currently represented in collections. Distributed from México to central Brazil, *Meotachys* species are associated with silty river margins, understory bamboo thickets (Erwin 1991), and the seasonal white water (várzea) and black water (igapó) inundation forests that occur throughout the Amazon basin.

Among the "non-bifoveate' Tachyina (Ortuño and Arillo 2015), the speciose and morphologically diverse genus *Elaphropus* is defined by a lack of features diagnostic for other genera (e.g., *Micratopus*, *Lymnastis*, *Anomotachys*, *Tachyta*, etc.) rather than by a convincing set of synapomorphies. Despite the suspect monophyly of *Elaphropus*, previous authors have indicated with varying degrees of certainty that its relatively well-defined subgeneric level groups belong to a "phyletic line" (Sciaky and Vigna-Taglianti 2003). Assignment of several new species described below to *Elaphropus* is done so according to historical precedent and is somewhat tentative, as these taxa may represent separate genera pending further study. The development of a molecular phylogeny of the subtribe is in progress; with a focus on deep taxon sampling in *Elaphropus* (*Tachyura*) and allies, molecular data should help illuminate natural groups among this group's numerous and disparate species.

### **Methods**

### Material examined

Codes for the institutions where type material will be deposited appear in the text as follows:

<b>AMNH</b>	American Museum of Natural History, New York City, N.Y., USA; Lee
	Herman, Curator

CAS California Academy of Sciences, San Francisco, CA, USA; David H. Kavanaugh, Curator

**CMNH** Carnegie Museum of Natural History, Pittsburgh, PA, USA; Robert Davidson, Collection Manager

MZUSP Museum of Zoology, University of Sao Paulo, Brazil; Cleide Costa, Curator

NMNH National Museum of Natural History, Washington, D.C., USA; Terry L.

Erwin, Curator

OSAC Oregon State Arthropod Collection, Oregon State University, Corvallis, OR, USA; David Maddison, Director and Curator

**UNMSM** Museo Historia Natural, San Marcos University, Lima Perú; Gerardo Lamas,

**ZSM** Bavarian State Collection of Zoology (Zoologische Staatssammlung München), Munich, Germany; Martin Baehr, Curator

### Morphological methods: specimen preparation and imaging

DNA voucher specimens representing some of the taxa described were available from a separate project. Males were dissected following DNA extraction. Genitalia were cleared in KOH and mounted in Euparal following the procedure described by Maddison (2014). Photo references for illustrations of genitalia were obtained using a JVC KY-F75U camera-equipped Leica DM5500 B compound microscope in bright field illumination.

External structures were examined using a Leica M165 C dissecting microscope. Measurements were taken digitally using a camera-equipped Leica Z6 and the software Cartograph (Microvision). Measurements represent a range from the smallest to largest specimen examined. Abbreviations and definitions of measurements provided are listed below. Photomicrographs obtained with this system were compiled into stacked images using the photomontage software Zerene Stacker (Zerene Systems). Digital illustrations were prepared from reference photos using Adobe Creative Cloud software tools (Adobe Systems 2015).

### Descriptive terms

Morphological terms generally follow the conventions established by Erwin (1974a). Elytral ombilicate (Eo) setae are named by position according to Erwin's (1974a) chaetotaxy system. Elytral discal (Ed) setae are simply counted and referred to in ascending order from base to apex, beginning with the scutellary seta (Ed1). Arrangement of humeral setal insertions is discussed in the key as either symmetric (with notation d(1,2) = d(3,4) indicating a distance between the first and second setae which is more or less equal to the distance between setae three and four), or asymmetric (with notation d(3,4) > d(1,2) and d(3,4) > d(2,3) indicating unequal spacing among humeral setae). Several commonly used terms are abbreviated in the key and text as follows:

- i1 elytral interneur 1 (closest to suture)
- i8 elytral interneur 8 (closest to lateral margin)
- Ed elytral discal seta
- Eo elytral ombilicate seta
- ABL apparent body length (labrum to elytral apex of specimen in horizontal view)
- **SBL** standardized body length (labrum to posterior supraorbital seta + pronotum from base to apex at center line + base of scutellum to elytral apex)

TWtotal width across widest point of both elytra

ARG elytral apical recurrent groove

Label data are listed verbatim, with label breaks denoted as follows: "label data" / "begin new line on label" // "begin second label".

### Updated Classification and Checklist of genera and subgenera of New World Tachyina

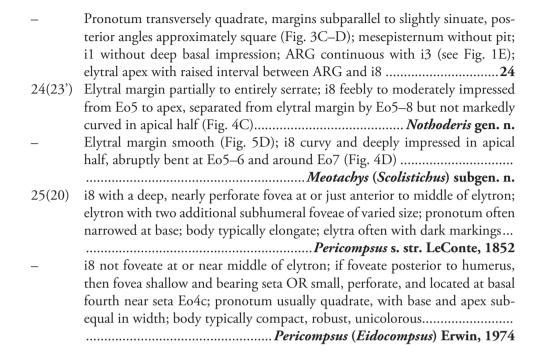
Genus (Subgenus)	# described species occurring in the Americas
Moirainpa Erwin, 1984	1
Micratopus Casey, 1914	5
Lymnastis Motschulsky, 1862	2
Costitachys Erwin, 1974	2
Tachyta Kirby, 1837	
(Tachyta)	6
Tachyxysta gen. n.	1
Elaphropus Motschulsky, 1839	
(Tachyura Motschulsky, 1862)	2
(Barytachys Chaudoir, 1868)	38
(Ammotachys subgen. n.)	1
(Idiotachys subgen. n.)	1
(Nototachys subgen. n.)	1
Porotachys Netolitsky, 1914	1
Polyderis Motschulsky, 1862	
(Polyderis)	1
Liotachys Bates, 1871	1
Tachysbembix Erwin, 2004	2
Tachys Dejean, 1821	15
Paratachys Casey, 1918	50
Polyderidius Jeannel, 1962	8
Stigmatachys gen. n.	1
Nothoderis gen. n.	3
Meotachys Erwin, 1974	
(Meotachys)	8
(Scolistichus subgen. n.)	1
(Hylotachys subgen. n.)	2
Pericompsus LeConte, 1851	
(Pericompsus)	49
(Eidocompsus Erwin, 1974)	13

### Key to genera and subgenera of New World Tachyina

1	Mentum normal for Carabidae, afoveate (Fig. 1H)2
_	Mentum with pair of paramedial, rather deep circular foveae (Fig. 1G)13
2(1)	Elytral intervals carinate; pronotum with longitudinal carinae
, ,	
_	Elytron and pronotum not carinate
3(2')	Labrum bilobed, covering mandibles; elytron truncate, pubescent; ARG
3(2)	barely impressed or absent
	Labrum truncate; elytron various; ARG various
- ((2)	·
4(3)	Head with single pair of supraorbital setae; male and female both with two
	pairs apical abdominal ventral setae, lateral pair sickle-shaped
_	Head with two pairs of supraorbital setae; apical abdominal ventrite of male
	with 2 longer setae, female with 4 (Old World—adventive)
5(3')	Form depressed; ARG absent; body dorsally pubescent; eyes reduced, with a
	few large facets
_	Form convex to subdepressed; ARG visible, feebly to markedly impressed;
	body dorsally glabrous or (rarely) sparsely setose
6(5')	ARG elongate, subparallel to elytral margin (Figs 5I, 1F)
_	ARG very short (Figs 4G, 4H, 5G, 5H), or elongate and arcuate toward mid-
	line and/or continuous with i3 (Figs 5F, 1E)9
7(6)	Tarsal claws denticulate; prosternum plurisetose; body dorsoventrally com-
/(0)	pressed, dorsal surface coarsely microsculptured <i>Tachyta</i> Kirby, 1837
_	Tarsal claws simple; prosternum glabrous; body convex to subdepressed; dor-
0 (72)	sal surface various.
8(7')	Dorsal surface with coarse, isodiametric microsculpture; ARG straight; form
	subdepressed; color light brown; pronotum without basal excavation (Pan-
	tropical—adventive) Elaphropus yunax (Darlington, 1939)
_	Dorsal surface without microsculpture, except for labrum; ARG sinuate,
	slightly hooked anteriorly; form robust, convex (Fig. 2I); color piceous to
	black; basal section of pronotum with deep excavation opposite scutellum
	and deep, basolateral indentations (Fig. 3I)
9(6')	Humeral series of elytral ombilicate punctures evenly spaced or symmetrical-
	ly distributed, with $d(1,2) = d(3,4)$ (Fig. 4F, 4G); elytra without macula(e);
	mesepisternum without fovea(e)
_	Humeral series of Eo punctures asymmetrically distributed, with Eo4 re-
	moved from closely grouped Eo1–3 such that $d(3,4) > d(1,2)$ and $d(3,4) >$
	d(2,3) (Fig. 4H, 4I); elytra with or without macula(e); mesepisternum with
	or without fovea(e)
10(9)	Elytron with 8 micropunctulate interneurs; i4–7 not reaching apex and i4–5
10())	converging apically (Figs 1E, 5F); pronotum subquadrate, margins not mark-
	converging apicany (rigs 1£, )r); pronotum subquadrate, margins not mark-

	edly sinuate (Fig. 3F); ARG arcuate, continuous with i3; i8 nearly complete, with basal part parallel to elytral margin, meeting or just short of reaching humeral series of setae (Fig. 4F); apical half of i8 deeply impressed, curvy, abruptly bent around Eo5+6 and Eo7 (Figs 1E, 4F, 5F)
-	Elytron with 1–2 punctate interneurs (Fig. 2G), i2 effaced near apex and i3 only very faintly impressed; Pronotum wider than long, with sinuate margins (Fig. 3G); ARG very short, extended past Ed4; i8 reduced, interrupted, just visible near (but not passing through) Eo5 and 6 and between Eo7 and 8
	(Figs 4G, 5G) Elaphropus (Idiotachys) subgen. n.
11(9')	Pronotum longer than wide, constricted at base (Fig. 3H); elytron with 5 discal setae, 1–3 closely grouped in basal third, 4th at apical third; apical half of antennae lighter than basal half, almost white (Fig. 2H); mesepisternum with 2 deep, circular foveae (Fig. 7A) <i>Elaphropus (Nototachys)</i> Alluaud, 1930
_	Pronotum subquadrate to transverse and cordiform; elytron with 4 discal setae, antennae concolorous
12(11')	i8 interrupted at middle; mesepisternum with one or more shallow fovea(e) or punctures
_	i8 entirely impressed, subparallel to elytral margin
(-1)	Elaphropus (Tachyura) Motschulsky, 1862
13(1')	Head with 3 pairs supraorbital setae (Fig. 3B); ARG (if present) often hooked
	anteriorly (Fig. 4B); small to minute, soft-bodied; elytra translucent, flavous,
	usually apically truncate and rounded (southeastern USA to Argentina) (Figs 2B, 3B, 4B, 5B)
_	Head with 2 pairs supraorbital setae
14(13')	Pronotum markedly constricted basally; i8 absent externally; form "ant-like"; apical half of antennae usually lighter than basal half, often whitish
_	Pronotum cordiform to quadrate; i8 variable in shape and completeness;
	overall form not as above
15(14')	ARG elongate, very close to and parallel with elytral margin (see Fig. 1F)
_	ARG varied in form (very faint to markedly impressed, short to elongate, sim-
	ple or hooked), but not parallel to elytral margin (directed anteriorly toward elytral disc or closer to suture than margin) (see Figs 1C–1E, 5A–5E)
16(15')	ARG anteriorly hooked around, into, or effaced laterad of 4th discal seta. 17
_	ARG simple, not hooked, short to elongate
17(16)	ARG hooked into or effaced laterad of 4th discal seta (Fig. 1D), IF effaced,
	specimen from sea coast and with granulate microsculpture; i8 subsulcate,
	not incurved at Eo5–6 (Fig. 1B)
_	Hook of ARG either surrounding or produced laterad of 4th discal seta; i8 medially incurved, diverted from elytral margin at Eo5–6

18(17')	ARG hooked around 4th discal seta (Fig. 1C); width across eyes at widest
	point less than greatest width of pronotum; i8 subsulcate posterior to mid-
	point of elytron (Fig. 1A); elytra with transverse, linear microsculpture
_	Hook of ARG produced laterad of 4th discal seta; width across eyes at widest
	point about equal to greatest width of pronotum; i8 shallow; surface dull,
	with coarse, granulate microsculpture; specimen from sea coast
19(16')	Pronotum convex, with barely rounded hind angles; i8 reduced, faintly vis-
	ible apically, not redirected around elytral ombilicate setae
_	Pronotum shallowly convex to subdepressed, with square to acute posterior
	angles; i8 partially to completely impressed, apically diverted around Eo5–6,
	Eo7 OR interneurs deeply punctate and reduced in number
	"Pericompsus/Meotachys complex" 20
20(19')	Pronotum with continuous, punctate transverse impression, usually arcuate
20(1)	(forming crescent-shaped basal section), sometimes bilobed; i8 with conspic-
	uous posthumeral foveae or fovea, usually at basal fourth or midpoint OR
	elytron with 8 entirely punctate interneurs; elytra with or without color pat-
	tern or macula(e)
_	Pronotum with punctate or subsulcate transverse impressions converging at
	medial furrow, forming triangular basal section (see Fig. 3A–E); i8 visible or
	not, without posthumeral foveae; elytron with up to 8 micropunctulate or
	striatiopunctate interneurs OR with 6 or fewer punctate interneurs; elytra
21 (202)	unicolorous
21(20')	Elytral humeri obliquely rounded (possibly brachypterous), margins serrate;
	elytron with at most 6 deeply punctate interneurs (Fig. 5A), i8 not visible
	(Fig. 4A); ARG very small, just visible at elytral apex (Figs 4A, 5A); eyes
	reduced; body dorsally opaque, red-brown (Peruvian Amazon) (Figs 2A, 3A,
	5A)
_	Elytral humeri squarely rounded, margins smooth or serrate (Fig. 5C–E); i8
	at least visible apically, medially incurved at Eo5-6 (Fig. 4C-E) and ARG ru-
	dimentary (see Fig. 1E) to distinct and markedly engraved; eyes large; degree
	of dorsal infuscation variable22
22(21')	Elytral interneurs distinctly punctate, fewer than 8 entirely visible
_	Elytral interneurs micropunctulate to striatiopunctate, up to 8 entirely visible23
23(22')	Pronotum transversely cordate, margins sinuate, posterior angles prominent
	and slightly acute (Fig. 3E); mesepisternum with single small, deep, reniform
	pit (Fig. 7B); i1 deeply impressed basally at level of scutellum; ARG short,
	faintly impressed, not connected to i3 (Fig. 5E); interval between ARG and
	i8 not raised
	$J \setminus J = J^{\prime} = J^{\prime$



### Diagnoses and descriptions of genera and subgenera of New World Tachyina

### Genus Moirainpa Erwin, 1984

Type species. Moirainpa amazona Erwin, 1984.

**Diagnosis.** Mentum without foveae; eyes reduced and pubescent, with a few large facets; labrum not covering mandibles; foretibia notched apicolaterally; elytron entire, with serrate humeral margin; ARG absent; body subdepressed, pubescent. ABL = 1.0 mm.

**Distribution.** Known from várzea white water inundation forests of the upper to middle Amazon River drainage (Erwin 1984).

### Genus Micratopus Casey, 1914

Type species. Blemus aenescens (LeConte, 1848).

**Diagnosis.** Mentum without foveae; labrum bilobed, covering mandibles; head with single pair of supraorbital setae; elytra truncate; terminal abdominal ventrite of both male and female with four long setae, the lateral pair sickle-shaped. ABL = 1.2-3.0 mm.

**Distribution.** Often abundant at lights, this speciose and underdescribed genus is known from southern North America to northern South America and the Caribbean (Erwin 1991, Erwin et al. 2002).

### Genus Lymnastis Motschulsky 1862

**Type species.** *Lymnaeum indicum* (Motschuslky, 1851).

**Diagnosis.** Mentum without foveae; labrum bilobed, covering mandibles; head with two pairs of supraorbital setae; elytra slightly truncate; terminal abdominal ventrite of male with two long, straight setae, female with four long, straight setae; body densely to sparsely setose.

**Distribution.** This Old World genus is adventive in Hawaii and the Caribbean (Erwin et al. 2002).

### Genus Costitachys Erwin, 1974

**Type species.** Costitachys inusitatus Erwin, 1974.

**Diagnosis.** Mentum without foveae; foretibia with apicolateral notch; body sub-depressed, flavotestaceous, shiny; head with single pair of supraorbital setae; basal protarsomere of male dilated, medially dentiform; head (3), pronotum (5), and elytron (8) with prominent longitudinal carinae; ABL = 1.7–2.6 mm.

**Distribution.** Known from sandy riparian habitats throughout the Amazon basin, from the eastern Andes of Ecuador and Perú to the Atlantic coast of South America (Erwin 1974; Erwin and Kavanaugh 1999, 2007).

### Genus Tachyta Kirby, 1837

Type species. Tachyta picipes Kirby, 1837.

**Diagnosis.** Elongate, subdepressed; mentum lacking foveae; dorsal surface (excluding Old World taxa) with coarse, isodiametric microsculpture; prosternum plurisetose; tarsal claws denticulate; basal two protarsomeres of male dilated, medially dentiform; ARG elongate, slightly hooked anteriorly, close and subparallel to lateral margin of elytron. ABL = 1.8–3.3 mm.

**Distribution.** Widely distributed from the boreal Nearctic to Central America and the Caribbean, associated with fallen logs (Erwin 1975).

### Genus Tachyxysta Boyd & Erwin, gen. n.

http://zoobank.org/316DFAA8-D484-4AD1-A2B5-1380C9CED42D

Type species. Tachyxysta howdenorum Boyd & Erwin, sp. n.

**Diagnosis.** Pronotum with distinctly inflated basal section separated from pronotal disc by subsulcate transverse impression; basal section interrupted at midpoint by prominent, deep excavation opposite scutellum; overall form robust, convex.

**Description.** Size. ABL = 2.4-2.5 mm; SBL = 2.5-2.7 mm; TW = 1.15-1.25 mm.

Form. Compact, robust, convex.

Color. Dorsally piceous, unicolorous (Fig. 2I); antennae and legs lighter, rufotestaceous except for darker basal half of coxae; dorsally glabrous and without microsculpture except for labrum.

Head. Two pairs of supraorbital setae within channeled longitudinal frontal furrows; frons not raised between furrows, often with subtle transverse wrinkles (Fig. 3I); mentum without foveae.

Prothorax. Base of pronotum (Fig. 3I) with deep lateral depression near posterior angle; posterior angle of pronotum raised, prominent; basal section of pronotum convex, interrupted by deep medial excavation opposite scutellum; male without dilated basal protarsomere(s); protibia notched apicolaterally (Fig. 2I); tarsal claws simple, not denticulate.

Pterothorax. Elytral margin reflexed; i1 entire, subsulcate or faintly impressed; i2–i7 not visible; i8 striatiopunctate from humerus to Eo5, apically subsulcate (Fig. 4I); recurrent groove elongate, slightly sinuate, subparallel to elytral margin, and recurved anteriorly (Fig. 5I); surface without spots; elytral ombilicate setae 2, 6, and 8 more than twice as long as next longest seta.

Genitalia. male aedeagus robust, elongate, with unequally sized, apically 3- or 4-setose parameres (Fig. 6E).

**Distribution.** The Mexican specimens were collected near or in El Ocote Preserve; the Honduran specimen was collected in an area near Comayagua National Park. Based on collection data from a limited number of specimens, *T. howdenorum* may be restricted to higher altitudes.

**Derivation of name.** Feminine. Derived from *Tachys*, the nominate genus of the subtribe Tachyina, and the Greek *xustos* (="smooth/polished"), in reference to this species' unmicrosculptured, glabrous dorsal surface and alluding to its general resemblance to some members of the subtribe Xystosomina, particularly those of the genus *Erwiniana*.

### Tachyxysta howdenorum sp. n.

http://zoobank.org/62D8132A-524B-4C03-A219-3BC8B2FEBB3A Figs 2I, 3I, 4I, 5I, 6E

**Type material.** Holotype: male (UASM) with following label data: "MEXICO. Chiapas, / El Aguacero, 16 km / W Ocozocoautla / 680m 5.[?]13.VI.1990 / H. & A. Howden FIT". Paratypes: 6 (2 male, 4 female) in CNC, FSCA, UASM, from type locality [1♀, UASM], "MEX.,Jnct.Rts. / 190&195,Chis. / VI-6-1969 / J.M.Campbell" [2♂, one with second label, "At Black / Light", CNC], "HONDURAS / Comayagua Dept. / Rancho Chiquito / Km 64 / 29 May 1964 // Blanton, Broce, / & Woodruff Coll. / Light:UV, trap" [1♀, FSCA], "Jct.Hwys 190-195, / Chis.Mex.VI.6, / 1969 H.F.Howden" [2♀, UASM].

Type locality. México: Chiapas: El Aguacero.




Figure 2. New Tachyina. A Stigmatachys uvea (holotype, ♀), Perú, Loreto, Campamento San Jacinto B Polyderidius sp., México, San Luis Potosí; C Nothoderis rufotestacea, USA, Arizona, Cochise Co. D Meotachys (Hylotachys) ballorum (paratype, ♀), Brazil, Amazonas, Tapurucuara E Elaphropus (Ammotachys) marchantarius (paratype, ♂), Venezuela, San Carlos de Rio Negro F Meotachys (Scolistichus) riparius (paratype, ♀), Brazil, Amazonas, Rio Solimões, Ilha de Marchantaria; G Elaphropus (Idiotachys) acutifrons (holotype, ♀), Brazil, Santarem H Elaphropus (Nototachys) occidentalis (paratype, ♂), Perú, Madre de Dios, Pakitza I Tachyxysta howdenorum (holotype, ♂), México, Chiapas, El Aguacero. Scale bars = 0.5 mm.

**Description.** Size, form, color, head, prothorax, pterothorax, abdomen, genitalia, and distribution as in description of the genus.

**Derivation of specific epithet.** The patronym *howdenorum* honors Henry and Anne Howden, collectors of the holotype. The Howdens collected several examples included in the type series of *T. howdenorum* two decades apart in different locations.

**Remarks.** Despite its superficial resemblance to the genus *Xystosomus*, *T. howdenorum* possesses a combination of characters that support its placement among the Tachyina but discourage its membership in any previously described tachyine genus; *T. howdenorum* has an apicolaterally notched protibia and an apical recurrent groove reminiscent of *Tachyta*, but lacks the denticulate tarsal claws diagnostic for that genus (Erwin, 1975).

### Genus Elaphropus Motschulsky, 1839

**Type species.** *Elaphropus caraboides* Motschulsky, 1862.

**Diagnosis.** Mentum lacking foveae; claws simple; prosternum glabrous; elytron with 2 to 8 visible interneurs, complete or not, and variable in form; i8 impressed entirely or effaced at midpoint or visible only near apex; ARG short, straight or medially arcuate or if elongate and parallel to elytral margin, not recurved anteriorly.

### Subgenus Tachyura Motschulsky, 1862

Type species. Elaphrus quadrisignatus Duftschmidt, 1812.

**Diagnosis.** i8 impressed from base to apex, subparallel to elytral margin, inserted anteriorly between Eo2 and Eo3; humeral series of elytral ombilicate setal insertions asymmetrically distributed, with Eo4 removed from closely grouped Eo1–3 such that d(3,4) > d(1,2) and d(3,4) > d(2,3); ARG short, straight to medially arcuate or elongate, straight, and parallel to elytral margin (*E. yunax*).

**Distribution.** Old World, Australia; adventive in the Americas.

### Subgenus Barytachys Chaudoir, 1868

Type species. Bembidium incurvum Say, 1834.

**Diagnosis.** i8 visible near base and apex, middle section effaced; humeral series of elytral ombilicate setal insertions asymmetrically distributed, with Eo4 removed from closely grouped Eo1–3 such that d(3,4) > d(1,2) and d(3,4) > d(2,3); ARG short, straight or medially arcuate.

**Distribution.** North and Central America, the Caribbean islands.



Figure 3. Pronotum, dorsal aspect. A Stigmatachys uvea (holotype, ♀), Perú, Loreto, Campamento San Jacinto B Polyderidius sp., México, San Luis Potosí C Nothoderis rufotestacea, USA, Arizona, Cochise Co. D Meotachys (Hylotachys) ballorum (paratype, ♀), Brazil, Amazonas, Tapurucuara E Elaphropus (Ammotachys) marchantarius (paratype, ♂), Venezuela, San Carlos de Rio Negro F Meotachys (Scolistichus) riparius (paratype, ♀), Brazil, Amazonas, Rio Solimões, Ilha de Marchantaria; G Elaphropus (Idiotachys) acutifrons (holotype, ♀), Brazil, Santarem H Elaphropus (Nototachys) occidentalis (paratype, ♂), Perú, Madre de Dios, Pakitza I Tachyxysta howdenorum (holotype, ♂), México, Chiapas, El Aguacero. Scale bars = 0.25 mm.

### Subgenus Ammotachys subgen. n.

http://zoobank.org/2A384793-FA57-4E0B-823B-A16D69167739

**Type species.** *Elaphropus marchantarius* sp. n.

**Diagnosis.** Mentum lacking foveae; elytron (Fig. 5F) with 8 micropunctulate interneurs; elytral humeral margin serrate; basal half of i8 (Fig. 4F) parallel to elytral margin, meeting or nearly reaching humeral series of setal insertions; humeral setae symmetrically distributed; apical half of i8 curvy, abruptly bent around Eo5+6 and Eo7; apical recurrent groove (Fig. 1E) rudimentary, continuous with i3.

**Description.** Size. ABL = 2.25-2.8 mm; SBL = 2.35-2.9 mm; TW = 0.95-1.15 mm Form. Elongate, parallel-sided, subdepressed.

Color. Uniformly yellow-brown to flavous.

Microsculpture. Head and anteromedial part of pronotum with coarse, scaly, isodiametric microsculpture; remainder of pronotum and elytron with linear, transverse microsculpture.

Head. Mentum without foveae.

Prothorax. Basal section of pronotum (Fig. 3F) triangular, rugose, with basal transverse impressions not well-defined; pronotum with dark, medial furrow that does not reach anterior margin; pronotal furrow with shallow basal excavation; convergent transverse impressions barely visible along anterior margin of pronotum; basal protarsomere of male with prominent medial dentiform expansion.

Pterothorax. Elytral margin serrate; humeral margin (Fig. 4F) with four symmetrically spaced setal insertions; elytron with 8 micropunctulate interneurs; i4–7 not reaching apex and i4–5 converging apically (Fig. 1E); basal half of i8 parallel to elytral margin, meeting or nearly reaching humeral series of setae; apical half of i8 deeply impressed, abruptly curved around Eo5+6 and Eo7 and somewhat deviated medially from elytral margin; ARG (Fig. 1E) rudimentary, continuous with i3.

Genitalia. Not examined.

**Distribution.** Widely distributed in the Amazon basin. Known from several localities along the Rio Negro (S. Venezuela), Rio Solimões (S. Colombia and Pará, Brazil), and their confluence, and the Rio Xingu (NE Mato Grosso, Brazil).

**Derivation of name:** Masculine. Greek noun, *ammos* (= "sand"), in reference to the habitat and coloration of the known species of this genus, and *Tachys*, the nominate genus of the subtribe Tachyina.

**Remarks.** Though these beetles are tentatively placed within *Elaphropus* due to the afoveate mentum, their remarkable (though perhaps homoplasious) resemblance to the foveae-bearing species *Meotachys* (*Scolistichus*) *riparius*, calls into question the long-assumed taxonomic value and phylogenetic distribution of this character. These two species have similarly broad, pan-Amazonian, apparently overlapping distributions. Molecular data should help to clarify whether their shared morphologies are due to convergence of separate lineages or the loss or gain of foveae within a lineage.

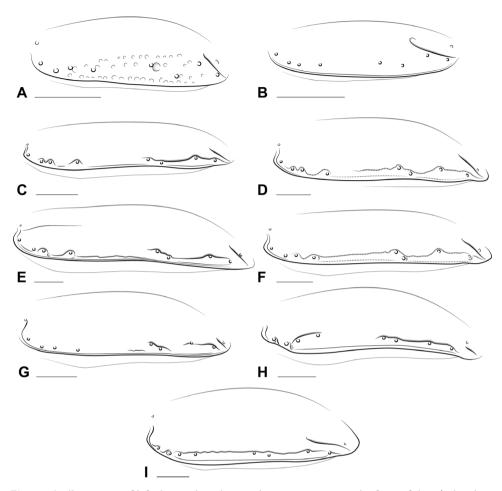


Figure 4. Illustrations of left elytron, lateral view, showing variation in the form of the 8<sup>th</sup> elytral interneur (other interneurs not shown) among newly described taxa. A Stigmatachys uvea (holotype, ♀) B Polyderidius sp. C Nothoderis sp. D Meotachys (Scolistichus) riparius; E Meotachys (Hylotachys) ballorum; F Elaphropus (Ammotachys) marchantarius G Elaphropus (Idiotachys) acutifrons H Elaphropus (Nototachys) occidentalis I Tachyxysta howdenorum. Scale bars = 0.25 mm.

### *Elaphropus (Ammotachys) marchantarius* sp. n. http://zoobank.org/DEB2BADC-BEEC-430D-B80D-735BB7407ADC Figs 1E, 2F, 3F, 4F, 5F

Type material. Holotype: male (NMNH) with following label data: "BRAZIL/AM-(Rio Solimões) / Ilha de Marchantaria / 59°58'W 3°15'S;Várzea / J. Adis leg. 22 I 1982". Paratypes: 8 (6 male, 2 female) in NMNH, ZSM from "BRAZIL/AM-(Rio Solimões) / Ilha de Marchantaria / 59°58'W 3°15'S;Várzea / J. Adis leg. 1.10.81" [1♂, NMNH], "BRAZIL/AM-(Rio Solimões) / Ilha de Marchantaria / 59°58'W 3°15'S;Várzea / J. Adis leg 20-2.[?] [handwritten] 1989A" // Lago Camaleão: light trap

/ 3.60 m above ground on / *Macrolobium acaciifolium* / leg. C Martius/A Rebello" [1&, NMNH], handwritten label: "Jacareacanga / Para Brasie / XII-1968 / M. Alvarenga" [1&, NMNH], "VENEZUELA, T.F.Amaz. / San Carlos de Rio / Negro, 23 Jan. 1985 / P. & P. Spangler, / R.Faitoute, W.Steiner" [1&, NMNH], "LETICIA, Amazonas / Colombia 700 ft. / Feb.23-Mar.2/74 / H. & A. Howden" [2&, UASM], "BRAZIL/AM-(Rio Solimões) / Ilha de Marchantaria / 59°58'W 3°15'S; Várzea / J. Adis leg. 22.XII 1981[?]" [1\$\varphi\$, NMNH], "Jacaré P.N.Xingu / M.Grosso- Bras. / XI.1961 / leg.M.Alvarenga" [1\$\varphi\$, ZSM].

**Type locality.** Brazil: Amazonas: Rio Solimões, Ilha de Marchantaria, 59°58'W 3°15'S. **Description.** Size, form, color, microsculpture, head, prothorax, mesothorax, and distribution as in description of the subgenus.

**Derivation of specific epithet.** The specific epithet *marchantarius* is a toponym referring to Ilha de Marchantaria, the collection locality of the majority of type material, located near Manaus, Brazil.

### Subgenus Idiotachys subgen. n.

http://zoobank.org/F61DBD6D-C37B-4643-AA9E-15632116072C

### **Type species.** *Elaphropus acutifrons* sp. n.

**Diagnosis.** Mentum without foveae; head with prominent keel-like frontoclypeal carina; elytral interneurs punctate, incomplete in length, and reduced in number; i8 visible only in apical half, interrupted and reduced.

**Description.** Size. ABL = 2.15–2.2 mm; SBL = 2.25–2.325; TW = 0.95–1.0 mm. Form. (Fig. 2G) Oval, compact, somewhat dorsoventrally compressed.

Color. Dark reddish brown, glabrous with some small punctules.

Microsculpture. Apparently absent, but difficult to see due to specimen condition.

Head. Mentum without deep foveae but with very faint, shallow impressions at base; frons (Fig. 3G) without longitudinal furrows but with keel-like medial carina between deep lateral depressions at clypeus; margin above antennal insertion prominent, with deep sinuate groove extending to midpoint of eye; labrum coarsely microsculptured; gula densely pitted.

Prothorax. Pronotum (Fig. 3G) transversely cordiform with sinuate, somewhat reflexed margins; pronotum nearly twice as wide as long at widest point; basal section sculpted with deep longitudinal wrinkles; posterior angles prominent, square, upturned; transverse impression dividing basal section from pronotal disc punctate, interrupted medially by deep, narrow excavation; medial furrow emerging from basal excavation, not reaching anterior margin; anterior transverse impressions lightly impressed, medially convergent; prosternum sulcate, with pair of prominent longitudinal ovoid bumps; procoxae separated by broad, apically rounded prosternal process; protibial apicolateral notch (Fig. 2G) oblique, rounded, not abrupt as is typical across Elaphropus, not bearing spine.

Pterothorax. Mesepisternum neither foveate nor perforate; elytral interneurs 1–2 punctate, with second effaced near apex; i3 only very faintly impressed (Figs 2G, 5G); ARG very




Figure 5. Elytral apex, left dorsal oblique view. A Stigmatachys uvea (holotype, ♀), Perú, Loreto, Campamento San Jacinto B Polyderidius sp., México: San Luis Potosí C Nothoderis rufotestacea, USA: AZ: Cochise Co. D Meotachys (Hylotachys) ballorum (paratype, ♀), Brazil, Amazonas, Tapurucuara E Elaphropus (Ammotachys) marchantarius (paratype, ♂), Venezuela, San Carlos de Rio Negro F Meotachys (Scolistichus) riparius (paratype, ♀), Brazil, Amazonas, Rio Solimões, Ilha de Marchantaria G Elaphropus (Idiotachys) acutifrons (paratype, ♀), Brazil, Santarem H Elaphropus (Nototachys) occidentalis (paratype, ♂), Perú, Madre de Dios, Pakitza I Tachyxysta howdenorum (holotype, ♂), México, Chiapas, El Aguacero. Scale bars = 0.25 mm.

short, extending past Ed4; i8 (Fig. 4G) interrupted, partially impressed, just visible near (but not passing through) Eo5 and 6, and between Eo7 and 8; elytron with 9 ombilicate and 4 discal setae; humeral setal insertions widely spaced along basal third of elytral margin.

Genitalia. Not examined.

Distribution. Known only from the type locality of Santarém, Pará, Brazil.

**Derivation of name:** Masculine. From the Greek adjective *idios* (="self/peculiar"), in reference to its unique combination of characters, and *Tachys*, the nominate genus of the subtribe Tachyina.

**Remarks.** Based on its afoveate mentum and apicolaterally notched protibiae, the only known species of *Idiotachys* is considered to be part of the greater *Elaphropus* complex. The overall proportions, reduced and punctate elytral strial interneurs, reduced 8th interneur, and arrangement of humeral elytral ombilicate setae diagnostic for the species described below preclude its placement in any existing *Elaphropus* subgenus. These, along with unique external characters, support *Idiotachys* as a lineage distinct from either *Tachyura* or *Barytachys*, the two subgenera it most closely resembles.

### Elaphropus (Idiotachys) acutifrons sp. n.

http://zoobank.org/9DDB4A8E-DE04-4868-805A-3F02903391E6 Figs 2G, 3G, 4G, 5G

**Type material.** Holotype: female (AMNH) with following label data: "Santarem". Paratypes: 1 female in NMNH, from type locality.

Type locality. Brazil: Pará, Santarém.

**Description.** Form, size, color, head, prothorax, pterothorax, and distribution as in description of the subgenus.

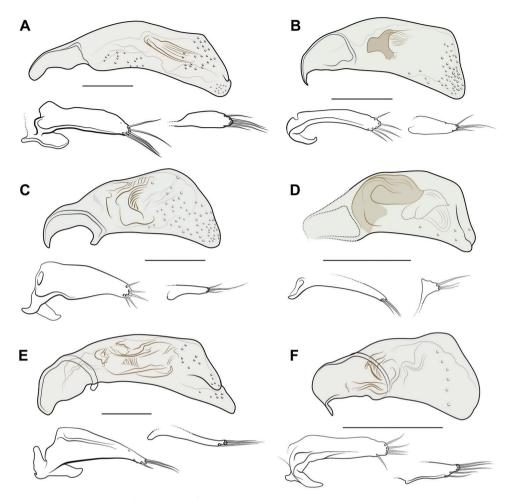
**Derivation of specific epithet.** Derived from the Latin *acutus* (="sharp") and *frons* (="front"), in reference to this species' distinctive raised frons.

### Subgenus Nototachys Alluaud, 1930, stat. n.

Type species. Tachys comptus Andrewes, 1922

**Diagnosis.** Mentum without paired foveae; antennae apically lighter than at base (Fig. 2H); dorsal surface glabrous, without microsculpture; pronotum (Fig. 3H) narrowed at base, with posterior angle approximately square or projecting slightly laterad and produced slightly anterior to base of pronotum; foretibia with apicolateral notch; elytron with two pale maculae; i8 inserted basally into deep pit between Eo2 and Eo3; i8 (if complete) distant from elytral margin at midpoint, or (if interrupted) (Fig. 4H) deeply impressed basally and apically; mesepisternum (Fig. 7A) with one or two deep pits; elytron with 4 or 5 discal setae (if 5, 2 basal setae positioned close together); only i1 and i8 visibly impressed; Eo4 distant from Eo3; ARG short, simple.

Distribution. Southern Africa, South Asia, and South America.



**Figure 6.** Illustrations of aedeagus, left lateral aspect, with parameres (left and right) shown below median lobe. **A** *Meotachys* (*Hylotachys*) *ballorum*, DRM voucher DNA2854 **B** *Nothoderis* sp., DRM voucher DNA2870 **C** *Nothoderis* sp., DRM voucher DNA2935 **D** *Polyderis laeva*, DRM voucher DNA2913 **E** *Tachyxysta howdenorum*, DRM voucher 4881 **F** *Nothoderis rufotestacea*, DRM voucher DNA0718. Scale bars = 0.1 mm.

### Elaphropus (Nototachys) occidentalis sp. n. http://zoobank.org/D1442F62-1AD0-45B4-985C-A7E913943CE9 Figs 2H, 3H, 4H, 5H, 7A

**Type material.** Holotype: male (NMNH) with following label data: "PERU: LORETO / Pithecia 16May90 / 74°45'W 05°28'S / T.L. Erwin Coll. // At light on Launch / in evening after / sunset'. Paratypes: 12 (4 male, 8 female) in AMNH, CAS, CMNH, MZUSP, NMNH, from "PERU: LORETO 1km SW Boca / del Rio Samira Vigilante Post / No. 1 130m 31 Aug 1991 / 04°40.5'S 074°18.9'W // Treading margins of open / grassy

marsh, no water / T.L. Erwin & M.G. Pogue / Lot 73" [13, NMNH], "Rio Cauaburi / AM, Brasil / 9.XII.1962 / J.Bechyné col." [17, MZUSP], "COLOMBIA: Amazonas / Leticia, 15-VI-65 / P. R. Craig / and J. Robb" [16], CAS], "PERU: MADRE DE DIOS / Pakitza, Rio Manu / 6&9Feb90 T.L. Erwin / 70°58'W 12°07'S // Treading and / quaking river edge / fine silt/sand, / sparse vegetation" [ $1 \circlearrowleft$ ,  $1 \circlearrowleft$ , NMNH], "PERU: MADRE DE DIOS / Pakitza, Varzea / 18&21Feb90 TL Erwin / 70°58'W 12°07'S // In leaf litter on / upper flood margin / of Cocha Chica / Tr. Pacal /57" [12, NMNH], "PERU: MADRE DE DIOS / Pakitza, quebrada / 06Feb90 T.L. Erwin / 70°58'W 12°07'S // Under leaves at / edge of stream / behind lab, silt" [12, NMNH], PERU: LORETO, San / Regis, Rio Maranon / 73°57'W 04°32'S / 04May90, dusk // river margin, at / light on Launch / T.L. Erwin Coll." [12, NMNH], PERU: Madre de Dios / Rio Tambopata Res. / 30km (air) sw Pto. / Maldonato, 290m / 12°50'S 069°20'W // B.M. 1983-455 / N.E.Stork / 3.x.-15.xi.1983 / riverbank" [12, NMNH], "BRASIL:Barra do / Tapirape, Mato Grosso, / I:1-15:1966 / B.Malkin leg." [1♀, CMNH], ARGENTINA, Tucuman: / 15 Km.N.Tucuman, / Rio Sali. / Dec.30,1971 833 / Lee Herman" [1♀, AMNH], handwritten: "Rep Arg / Tucuman / Ciudad 111-59" [12, NMNH].

Type locality. Perú: Loreto, Pithecia, 74°45'W, 05°28'S.

**Diagnosis.** Mentum without foveae; elytron smooth, with two pale maculae and 5 discal setae, Ed1–3 closely grouped in basal third (Fig. 2H); pronotum (Fig. 3H) narrowed at base; mesepisternum (Fig. 7A) with two deep pits; apical half of antennae (Fig. 2H) lighter than basal half.

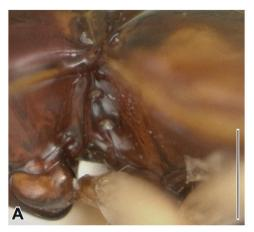
**Description.** Size. ABL = 2.0–2.4 mm; SBL = 2.4–2.7 mm; TW = 1.0–1.2 mm. Form. (Fig. 2H) Convex, shiny, glabrous; pronotum distinctly narrowed at base. Microsculpture. Absent except for isodiametrically microsculptured labrum.

Color. Glabrous, rufotestaceous to piceous; elytron with two pale maculae.

Head. Mentum without foveae; frons without longitudinal depressions; frontoclypeal suture with very short lateral subfoveate grooves extending posteriad; apical half of antennae abruptly lighter that basal half, nearly white in many specimens.

Prothorax. Pronotum (Fig. 3H) narrowed at base, margins sinuate; posterior angle approximately square; lateral margin of pronotum narrowly explanate, with flange about 2× wider at midpoint than at base or apex and bordered by lateral groove; lateral groove extending to posterior angle; shallow, transverse basal impressions reduced to a series of several small, shallow punctules; basal two protarsomeres of male dilated, medially dentiform.

Pterothorax. Mesepisternum (Fig. 7A) with two deep, circular pits; elytral interneur 8 (Fig. 4H) very deeply impressed from Eo2–4, completely effaced between Eo4 and Eo5, deeply impressed from Eo5 to apex; dorsal surface glabrous and without microsculpture; elytral margin smooth; elytra apically narrowed after Eo5+6; each elytron with two pale spots; i1 subsulcate, 2–7 only visible as subcuticular dots; elytron with 5 discal setae, Ed1–4 in basal ½, Ed5 near tip of ARG (Fig. 2H); humeral setal insertions (Fig. 4H) asymmetrically distributed, with 4th removed from 1–3; elytral ombilicate setae 2, 6, and 8 very long, 2–3× the length of the next longest ombilicate seta; ARG (Fig. 5H) short, shallow, extending just past Ed5.





**Figure 7.** Mesepisternal pits of new Tachyina. **A** *Elaphropus* (*Nototachys*) *occidentalis* (paratype,  $\circlearrowleft$ ) Perú, Loreto **B** *Meotachys* (*Hylotachys*) *ballorum* (paratype,  $\circlearrowleft$ ), Brazil, Amazonas, Rio Demiti. Scale bars = 0.25 mm.

Genitalia. Not examined.

**Distribution.** Known from Perú, Brazil, and Argentina. Widespread and apparently abundant in—though not restricted to—riparian habitats.

**Derivation of specific epithet.** Derived from the Latin *occidens* (="west"), in reference to the New World precinctiveness of this species. This subgenus was previously only described from the Old World.

### Genus Porotachys Netolitzky, 1914

Type species. Trechus bisulcatus Nicolai, 1822

**Diagnosis.** Large in size (> 4 mm); mentum bearing paired foveae; pronotum quadrate, with square to acute hind angles; base of elytra wider than pronotum; elytra round, convex, with width across elytra conspicuously greatest at midpoint; ARG elongate, straight, very close to and subparallel with lateral margin of elytron.

**Distribution.** Palearctic—adventive in North America.

### Genus Polyderis Motschulsky, 1862

Type species. Tachys brevicornis Chaudoir, 1846

**Diagnosis.** Very small (< 2 mm), mentum bearing paired foveae; pronotum convex, posterior angles squarely rounded or slightly obtuse; antennae short, submoniliform; i8 reduced, barely impressed, visible apically; ARG very short.

**Distribution.** Old World and Australia, with a single species (*P. laeva*) in the Americas.

### Genus Liotachys Bates, 1871

**Type species.** *Liotachys antennatus* Bates, 1871.

**Diagnosis.** Overall form "ant-like"; antennae lighter apically than at base; pronotum pedunculate, slender at base and lacking produced hind angles; mentum bearing paired foveae; elytron smooth, with only i1 visible (subsulcate); i8 not visible; ARG short and arcuate.

**Distribution.** Amazon basin.

### Genus Tachysbembix Erwin, 2004

**Type species.** *Tachysbembix sirena* Erwin, 2004.

**Diagnosis.** Mentum bearing paired foveae; anterior tibia with apicolateral notch; dorsal surface dull, with coarse, granulate microsculpture; head and eyes large; head and pronotum subequal in greatest width; pronotum round, subcordiform; pronotal hind angles tiny, laterally produced; i8 slightly bent around Eo5–6; ARG elongate, anterior hook laterally remote from 4<sup>th</sup> discal seta. ABL = 3.3–3.9 mm.

**Distribution.** Known from shoreline habitats along the Pacific coast of Costa Rica (Erwin 2004) and undescribed species from México to Colombia (Erwin in prep).

### Genus Tachys Dejean, 1821

Type species. Tachys scutellaris Stephens, 1828.

**Diagnosis.** Mentum bearing paired foveae; protibia with apicolateral notch; dorsal surface typically with isodiametric microsculpture; pronotum subquadrate; i8 not markedly diverted around Eo5–6 (Fig. 1B); ARG elongate, hooked anteriorly into or effaced laterad of Ed4 (Fig. 1D).

Distribution. Typically halophilic (Erwin et al. 2002), cosmopolitan.

### Genus Paratachys Casey, 1918

Type species. Tachys austinicus Casey, 1918.

**Diagnosis.** Mentum bearing paired foveae; protibia with apicolateral notch; dorsal surface typically with transverse linear microsculpture and slight iridescence; pronotum subquadrate; i8 conspicuously bent around Eo5–6 (Fig. 1A); ARG elongate, anteriorly hooked around Ed4 (Fig. 1C) (Erwin et al. 2002).

Distribution. Diverse habitats, cosmopolitan.

### Genus Polyderidius Jeannel, 1962

Figs 2B, 3B, 4B, 5B

Type species. Polyderidius rapoporti Jeannel, 1962 by original designation.

**Diagnosis.** Mentum with paired, circular foveae; head with three pairs of supraorbital setae (Fig. 3B), antennae submoniliform; elytral apices rounded/truncate (Fig. 2B), apical recurrent groove hooked anteriorly (Fig. 4B). Many species have reduced eyes and some are brachypterous.

**Description.** Size. ABL = 1.0-1.2 mm; SBL = 1.1-1.3 mm; TW = 0.45-0.5 mm. Form. Minute, delicate, dorsolaterally compressed.

Color. (Fig. 2B) Uniformly flavous, flavous with darker head, or uniformly testaceous.

Microsculpture. Varied, from coarse/scaly/isodiametric to fine/linear/transverse.

Head. Head with three pairs of supraorbital setae (Fig. 3B); mentum with paired circular or oval-shaped foveae, or with pair of shallow impressions; eyes reduced in most members; antennae submoniliform and densely setose; subapical labial palpomere conspicuously large and bulbous.

Prothorax. (Fig. 3B) Basal section of pronotum triangular; posterior angles of pronotum bluntly square to rounded and slightly obtuse; procoxae narrowly separated by apically pointed prosternal process; male without dilated basal protarsomere(s).

Pterothorax. Elytral interneurs (if visible) punctate to striatiopunctate and very faintly impressed; i1 often entire, striatiopunctate; no trace of i8; apical recurrent groove (Fig. 4B) thin, well-impressed, and hooked anteriorly; elytral apex (Fig. 2B) rounded and truncate; flight wing with fringed margin, or reduced to a minute pad.

Abdomen. Terminal ventrite with two (male) or four (female) elongated setae. Genitalia. See Jeannel 1962.

**Distribution.** Known from across South and Central America, México, the southeast United States (Alabama, Mississippi), Hawaii, and islands of the Caribbean (Puerto Rico, Cuba) with the greatest species diversity in the Amazon basin (Adis et al. 1986).

### Genus Stigmatachys gen. n.

http://zoobank.org/E49F39AB-8125-48DF-9125-7DA310CB72FA

### Type species. Stigmatachys uvea sp. n.

**Diagnosis.** Mentum bifoveate; antennae submoniliform; eyes reduced; labial subulate palpomere absent or reduced; lateral margin of pronotum sinuate; elytral humerus rounded; elytral interneurs punctate and reduced in number, with punctures becoming irregular near apex; abdominal sclerites densely and irregularly punctate.

**Description.** Size. ABL = 1.2 mm; SBL = 1.35 mm; TW = 0.6 mm.

Form. (Fig. 2A) Minute, compact, convex.

Color. Reddish brown, with lighter appendages.

Microsculpture. Mostly absent, with local patches of isodiametric microsculpture at base of head and around eyes.

Head. (Fig. 3A) Antennae submoniliform; mentum with shallow foveae; head with two pairs of supraorbital setae; eyes reduced, each with about 12 large facets; frontoclypeal suture with small lateral subfoveate depressions; frons without longitudinal depressions; margin above antennal insertion prominent, with longitudinal bead; small dark puncture between gular sutures; labial palps very small, with subulate palpomere reduced or absent.

Prothorax. (Fig. 3A) Pronotum markedly cordiform; posterior lateral margin slightly crenulate; basal section triangular and shallowly pitted/sculptured; basal transverse impressions and medial furrow sulcate, meeting at a point to form triangular basal section; prosternal process very narrow.

Pterothorax. Mesepisternum without pits or foveae; humeral angles obliquely rounded; elytra oval, convex, each elytron (Fig. 5A) with 9 ombilicate and 4 discal setae and 6 visible punctate interneurs, with punctures scattered near apex; lateral channel lined with evenly spaced punctures; i8 not visible (Fig. 4A); elytral margin serrate; elytral disc with a few short, fine setae between i4 and margin; ARG (Figs 4A, 5A) short and deeply engraved, slightly curved medially near apex, directed toward i3.

Abdomen. Ventrites densely punctate and moderately setose.

Genitalia. Not examined.

Distribution. Known only from the type locality in Loreto, Perú.

**Derivation of name:** Masculine. Derived from the Greek noun *stigma* (="mark" or "puncture"), in reference to the coarsely punctate elytra of the lone representative of this genus, and *Tachys*, the nominate genus of the subtribe Tachyina.

### Stigmatachys uvea sp. n.

http://zoobank.org/A8FAF4A3-EEA5-4616-BCC8-DE2DD586B564 Figs 2A, 3A, 4A, 5A

**Type material.** Holotype: female (NMNH) with following label data: "PERU: Dept. Loreto / Campamento San Jacinto / 2°18.75'S, 75°51.77'W / 6 July 1993, 175-215 m / Richard Leschen #39 / ex. rainforest berlese". Paratypes: none.

**Type locality.** Perú: Loreto: Campamento San Jacinto, 2°18.75'S, 75°51.77'W, 175–215m.

**Description.** Size, form, color, microsculpture, head, prothorax, pterothorax, abdomen, and distribution as in description of the genus.

**Derivation of specific epithet.** Derived from the Latin noun *uvea* (="grape"), referring to the ovate shape of the elytra of the holotype in dorsal view.

### Genus Nothoderis gen. n.

http://zoobank.org/AAD450AD-FC22-45D8-93D4-B1B6F7C0090D Figs 2C, 3C, 4C, 5C, 6B, C, F

Type species. Tachys rufotestacea Hayward, 1900.

**Diagnosis.** Mentum with paired circular foveae; posterior angles of pronotum square to slightly acute (Fig. 3C); elytral interneurs striatiopunctate to micropunctulate, number visible varied; elytral margin partially to entirely serrate; i8 effaced anteriad of Eo5, separated from elytral margin by Eo5–8 (Fig. 4C); apical recurrent groove slightly arcuate, moderately impressed (Fig. 5C); elytral apex with raised plicate interval between i8 and ARG.

**Description.** Size. ABL = 1.5–2.4 mm; SBL = 1.6–2.5 mm; TW = 0.6–1.0 mm. Form. Small to minute, compact to elongate and subdepressed.

Color. Flavotestaceous to rufotestaceous.

Microsculpture. Varied; head and pronotum usually with isodiametric microsculpture; elytra with linear/transverse microsculpture or (rarely) glabrous.

Head. Mentum bifoveate; head with two pairs of supraorbital setae.

Prothorax. (Fig. 3C) Pronotum with prominent, square to slightly acute posterior angles; basal section of pronotum triangular, with straight or curved transverse impressions meeting at base of median furrow; basal protarsomere of male dilated, medially dentiform.

Pterothorax. (Fig. 5C) Elytron with one or more striatiopunctate to micropunctulate interneurs; Eo1 at sharpest point of humeral angle; i8 (Fig. 4C) effaced anteriad of Eo5, medially curved and moderately impressed near apex, separated from margin by Eo5–8; elytral margin partially to entirely serrate, serrations inconspicuous to prominent and individually setigerous; apical recurrent groove slightly arcuate, moderately impressed, continuous with or directed toward i3; elytral apex with raised interval between i8 and ARG.

Genitalia. (Based on male genitalia dissected and examined from single individuals of four different species) Male (Fig. 6B, C, F): overall form varied, median lobe with comb-like internal sclerites; both right and left parameres wedge-shaped, stout at base; left paramere large and broad with dark, sclerotized basal hook and 5 apical setae; right paramere smaller, with 4 or 5 apical setae. Female genitalia not examined.

Distribution. Known from North, Central, and Amazonian South America.

**Derivation of name:** Feminine. Greek adjective *nothos* (="false/spurious"), in reference to this diverse and New World-restricted group's misleading taxonomic history, and *deris* (="fight" (Bousquet 2012)), from the name *Polyderis*. Members of this genus were previously classified within *Polyderis* based on a lack of useful and distinctive characters owing to their diminutive size; species of *Nothoderis* are restricted to the New World and are morphologically distinct from *Polyderis* (an old world genus with one species, *P. laeva*, widely distributed in North America).

**Remarks.** Species of *Nothoderis* are united by the shape of the pronotum, course of the eighth elytral interneur, features of male genitalia, form of the elytral apical recurrent groove, and preliminary molecular evidence. Male genitalia of *Polyderis laeva* were

also examined and illustrated, and differ notably from all examples of *Nothoderis* in the form of the internal sclerite(s) and parameres (Fig. 6D). *Polyderis laeva* remains the sole new world representative of *Polyderis* s.str. based on external morphology; in addition, preliminary molecular evidence suggests that *P. laeva* belongs to a lineage phylogenetically distinct from that of *N. rufotestacea* and other representatives of *Nothoderis*. Rather, members of this gen. n. are affiliated with the *Meotachysl Pericompsus* complex (Maddison et al. in prep.).

### Genus Meotachys Erwin, 1974

**Type species.** *Tachys ampicollis* Bates, 1882.

**Diagnosis.** Subdepressed to dorsally convex; testaceous to rufous; mentum bearing paired circular foveae; foretibia notched apicolaterally; basal protarsomere of male dilated, medially dentiform; mesepisternum with or without small fovea; elytral strial interneurs varied in form, punctate to striatiopunctate; i8 apically curvy, diverted medially at Eo5–6 and Eo7; ARG short and arcuate or rudimentary and continuous with i3. ABL = 1.2–4.6 mm.

**Distribution.** Meotachys species occupy diverse habitats and are described from México to southern Brazil (Erwin 1974, 1991).

### Subgenus Scolistichus subgen. n.

http://zoobank.org/98C5C6F4-3858-46D4-81A0-24B8FC42256A

### **Type species.** Meotachys riparius sp. n.

**Diagnosis.** Pronotum and elytra with fine, linear, transverse microsculpture; pronotum quadrate; mesepisternum without fovea(e); elytron with smooth margin and 8 micropunctulate interneurs, 4–7 not extended to apex; apical recurrent groove rudimentary, continuous with i3.

**Description.** Size. ABL = 2.3–2.35; SBL = 2.475–2.55; TW = 1.05–1.075 mm. Form. Elongate, subdepressed.

Color. (Fig. 2D) Dark rufous to piceous or bicolored, with head and pronotum lighter. Microsculpture. Microsculpture of anterior part of head coarse, scaly, isodiametric; pronotal and elytral microsculpture transverse, linear; elytral surface with slight iridescence.

Head. Mentum bifoveate; frontoclypeal suture very faint, with shallow lateral impressions.

Prothorax. (Fig. 3D) Pronotum quadrate; basal section triangular, posterior margin with short rugae; basal transverse impressions well-defined, punctate, interrupted by shallow basal excavation; thin medial furrow emerging from basal excavation not reaching anterior margin of pronotum; anterior convergent impressions short, thin, effaced medially; basal protarsomere of male with prominent dentiform medial expansion.

Pterothorax. Elytral margins smooth; elytron (Fig. 5D) with 8 micropunctulate interneurs; i4–7 not reaching apex; i8 (Fig. 4D) curvy and deeply impressed in apical half, abruptly bent around Eo5+6 and Eo7; ARG (see Fig. 1E) rudimentary, continuous with i3; elytral apex with raised interval between i8 and ARG.

Genitalia. Not examined.

**Distribution.** Known from localities across the Amazon basin, from the upper Rio Negro system to the Rio Napo in Ecuador and northeastern Perú, and the lower Solimões River near Manaus.

**Derivation of name:** Masculine. From the Greek *skolios* (="crooked"), and *stíchos* (="line"/"row"), in reference to the diagnostic curved 8<sup>th</sup> interneur.

*Meotachys* (*Scolistichus*) *riparius* sp. n. http://zoobank.org/9C5C03C9-A541-46DB-8C06-DC1CC12F4AAF Figs 2D, 3D, 4D, 5D

Type material. Holotype: male (UASM) with following label data: "LETICIA, Amazonas / Colombia 700 ft. / Feb.23-Mar.2/74 / H. & A. Howden". Paratypes: 5 (1 male, 4 female) in NMNH, UASM, from same locality as holotype [1♀, UASM], "BRASIL Amazonas / Rio Demiti, ca. / 0°37'N 66°48'W / below "Highland / Camp" varzea for. / Sept. 11, 1978 // BRASIL EXP. / 1978 / G.E.& K.E. Ball / Collectors" [1♂, UASM], "BRASIL Amazonas / Rio Demiti, near / Little Homestead / 0°35'N 66°41'W / varzea for. Loc. 1 / Sept. 4, 1978 // BRASIL EXP. / 1978 / G.E.& K.E. Ball / Collectors" [1♀, UASM], BRASIL/AM-(Rio Solimões) / Ilha de Marchantaria / 59°58'W 3°15'S;Várzea / J. Adis leg 13-17.5 [handwritten] 1991 // Lago Camaleão: light trap / 3.60 m above ground on / *Macrolobium acaciifolium* / leg. C Martius/A Rebello" [1♀, NMNH], "ECUADOR Napo Prov. / Laguna Jatuncocha / 20 km s Nuevo Roca- / fuerte on Rio Yasuni / sweep, 8.II.1986 / A.T. Finnamore" [1♀, UASM].

Type locality. Colombia: Amazonas: Leticia, 700 ft.

**Description.** Form, color, head, prothorax, mesothorax, and abdomen as in description of the subgenus.

**Derivation of specific epithet.** Derived from Latin *ripa* (="river bank/edge"), in reference to the riparian habitats throughout the Amazon basin from which this species is known.

### Subgenus Hylotachys subgen. n.

http://zoobank.org/F38109B2-B8B9-436A-A715-E66EFF4EA72B

Type species. Meotachys ballorum sp. n.

**Diagnosis.** Mentum bifoveate, antennae long and slender, pronotal margins sinuate, mesepisternum with single small, deep, reniform pit (Fig. 7B), i1 deeply impressed at base, apical recurrent groove (Fig. 5E) short, faintly impressed.

**Description.** Size. ABL = 2.7–3.3 mm; SBL = 2.8–3.4 mm; TW = 1.2–1.5 mm. Form. (Fig. 2E) Elongate, elytra subdepressed to convex.

Color. Matte and dark brown to piceous or glabrous and dark red-brown. Microsculpture. Varied.

Head. Mentum bifoveate; antennae long, about 2/3 ABL; frons (Fig. 3E) with shallow lateral depressions at clypeus extending posteriad; margin above antennal insertion with shallow groove/channel.

Prothorax. Pronotum (Fig. 3E) transversely quadrate or narrowed near base, with base and apex about equal in width, but greatest width about 1.5× as wide as narrowest width; lateral margin of pronotum markedly sinuate; anterior convergent impressions boldly impressed, not reaching medial furrow; basal transverse impressions deeply punctate, interrupted by small but deep medial excavation; basal section of pronotum opposite scutellum smooth, inflated; thin, medial furrow emerging from basal excavation not meeting anterior margin of pronotum; prosternum smooth, not sulcate.

Pterothorax. Mesepisternum with single, small, reniform pit/fovea, with opening directed slightly posteriad (Fig. 7B); elytron (Fig. 5E) with 3–6 striate interneurs; i1 complete (reaching apex), subsulcate, originating near apex of scutellum, deeply impressed at base; i3–7 incomplete or absent, i3 abruptly bent around Ed2 and Ed3; i5 (either visible as strial interneur or shallow depression) originating at tip of elytral basal margin and clearly separating elytral disc from humeral region; i8 (Fig. 4E) basally effaced and separated from margin by Eo5–8; apical recurrent groove simple, short, faintly impressed.

**Distribution.** Known from the type locality in Ecuador, as well as 4 localities along the Rio Negro, northern Amazonas, Brazil, and southern Perú.

**Derivation of name:** Masculine. From the Greek *hyle* (="wood/forest", "matter/substance"), in reference to the association of species of this genus with Amazonian inundation forest habitats and the unique suite of characters uniting the two species, and *Tachys*, the nominate genus of the subtribe Tachyina.

## *Meotachys* (*Hylotachys*) *ballorum* sp. n. http://zoobank.org/5EFB9951-AD8A-49A1-90AB-8ED61241E65F Figs 2E, 3E, 4E, 5E, 6A, 7B

Type material. Holotype: male (UASM) with following label data: "BRASIL Amazonas / Rio Negro Cucui / varzea forest / Sept. 17, 1978 // BRASIL EXP. / 1978 / G.E.& K.E. Ball / Collectors". Paratypes: 5 (2 male, 3 female) in UASM, ZSM from the type locality [1♂, UASM], "Brasilien / Tapurucuara am / Rio Negro/Amazonas / 7 11.1963 / C. Lindemann" [1♂, 1♀, ZSM], "BRASIL Amazonas / Rio Demiti, ca. / 0°53'N 66°57'W / "La Laguna" / Varzea forest / Sept. 13, 1978 // BRASIL EXP. / 1978 / G.E.& K.E. Ball / Collectors" [1♀, UASM], BRASIL Amazonas / ca. 10 km. n.e. / São Gabriel da / Cachoeira, stream / margin, forest / Sept. 20, 1978 // BRASIL EXP. / 1978 / G.E.& K.E. Ball / Collectors" [1♀, UASM].

Type locality. Brazil: Amazonas, Rio Negro Cucui.

**Description.** Head and abdomen as in description of the genus.

Size. ABL = 3.2-3.3 mm; SBL = 3.3-3.4 mm; TW = 1.4-1.5 mm.

Form. (Fig. 2E) Large, elongate, subdepressed.

Color. Uniformly dark brown and slightly iridescent.

Microsculpture. Pronotum and elytron with very fine, linear, transverse microsculpture; head with coarse, isodiametric microsculpture.

Prothorax. Pronotum (Fig. 3E) transversely quadrate, wider than long.

Pterothorax. Elytra broad and parallel-sided, narrowed beginning at apical third, 5–6 visible strial interneurs, first two complete (Fig. 2E); i5 originating at tip of elytral basal margin and separating basal elytral disc from humeral region; otherwise as in description of the genus.

Genitalia. Male (Fig. 6A): median lobe elongate, with slender brush-shaped internal sclerite; left and right parameres both broad and paddle-shaped apically, each with 5 long apical setae; right paramere smaller. Female: not examined.

Distribution. Known from Brazil, Ecuador, and Colombia.

**Derivation of specific epithet.** Patronym in honor of George and Kay Ball, who collected the major part of the type series on their 1978 expedition to Brazil.

**Remarks.** The habitat of this species was mistakenly regarded as várzea. In fact the specimens were collected in igapó forest (Ball, personal communication, 2016)

### Meotachys (Hylotachys) rubrum sp. n.

http://zoobank.org/C153738B-61A6-4D63-B269-FBAA9498C2E7

**Type material.** Holotype: male (NMNH) with following label data: "PERU: MADRE DE DIOS / Rio Manu, BIOLAT Biol. Sta. / Pakitza, 356m, 16 Oct. 1989 / 11°56°47'S 071°17°00'W / T.L. Erwin Trocha Pacal /21". Paratypes: 1 female, in NMNH, from "PERU: MADRE DE DIOS / Rio Manu, BIOLAT Biol. Sta. / Pakitza, 356m, 25 June 1993 / 11°56°47'S 071°17°00'W / T.L. Erwin & F. Pfuno // Treading red-colored leaf litter / at edge of lake shore in sunny / area Tr. Gallareta Lot 524'.

**Type locality.** Perú: Madre de Dios: Rio Manu, BIOLAT Biol. Sta., Pakitza, 11°56°47'S 071°17°00'W, 356m.

**Description.** Head and abdomen as in description of the genus.

Size. ABL = 2.7-2.85 mm; SBL = 2.8-2.9 mm; TW = 1.2-1.3 mm.

Form. Head and prothorax slender, elytra rounded and convex.

Color. Uniformly rufotestaceous, shiny.

Microsculpture. Head, pronotum and elytron smooth, glabrous.

Prothorax. Pronotum subequal in length and width.

Pterothorax. Elytra somewhat round and convex, each with 2–3 visible strial interneurs, only i1 completely impressed; i5 position without visible stria, but with gently sloping "shelf" which originates at tip of elytral basal margin and separates basal elytral disc from humeral region.

Genitalia. Not examined.

**Distribution.** Known only from the type locality in the Madre de Dios region of southeastern Perú.

**Derivation of specific epithet.** Latin *rubrum* (="red/crimson"), in reference to the deep red-brown color of this species.

Note: The holotype will be deposited in UNMSM and is currently held in trust until the completion of studies at NMNH.

### Genus Pericompsus LeConte, 1851

**Type species.** *Bembidium ephippiatum* Say, 1834.

**Diagnosis.** Mentum with paired foveae; pronotum with continuous, punctate transverse impression; basal transverse impression arcuate or lobed, forming crescent-shaped or bilobed basal section; elytron either with one to two conspicuous subhumeral fovea(e) along i8 in basal fourth or with 8 entirely punctate interneurs; elytra with or without color pattern. ABL = 1.72–3.72 mm. (Erwin 1974a; Erwin et al. 2002).

**Distribution.** Australia and the Americas.

### Subgenus Pericompsus sensu stricto

**Type species.** Bembidium ephippiatum Say, 1834.

**Diagnosis.** Typically elongate, subcylindrical in form; pronotum quadrate to narrowed in basal fourth; elytral i8 with a deep fovea at or just anterior to midpoint of elytron and two smaller, subhumeral foveae of variable size; elytral interneurs punctate to striatiopunctate; elytra usually testaceous with darker markings resembling ink blotches. ABL = 1.88–3.72 mm. (Erwin 1974a; Erwin et al. 2002).

**Distribution.** Species of this subgenus are numerous and described from across the New World between the temperate mid-latitudes of North and South America and some of the Caribbean islands.

### Subgenus Eidocompsus Erwin, 1974

Type species. Trechus brasiliensis Sahlberg, 1844.

**Diagnosis.** Broad and robust, depressed to subcylindrical in form; pronotum quadrate, subequal in width at base and apex; elytra usually unicolorous; elytral interneurs punctate; i8 subsulcate and not bearing fovea(e) at or near middle of elytron; i8 with or without subhumeral fovea: if present, then fovea shallow and bearing seta or small, perforate, and located at basal fourth near seta Eo4; if i8 lacking posthumeral foveae, elytron with 8 entirely punctate interneurs. ABL = 1.84–3.04 mm. (Erwin 1974a; Erwin et al. 2002).

**Distribution.** Species of this subgenus are restricted to the New World, described from México south to Argentina and some of the Caribbean islands.

### **Discussion**

Both species of the *Meotachys* subgenus *Hylotachys* described above are the first "bifoveate' (Ortuño and Arillo 2015) tachyines discovered to possess mesepisternal pits. These structures are highly varied in form and are found in "non-bifoveate" species throughout *Elaphropus* (*Tachyura*) and allied subgenera (incl. *Tachylopha, Barytachys, Nototachys*, and *Sphaerotachys*) (Erwin 1970), as well as a small subgenus of South American *Bembidion* (Maddison 2014) and certain Oodini (Spence 1982). Nearly all species known to possess these structures are hygrophilous. The waxy substance noted by Maddison (2014) in ethanol-preserved specimens was not observed in any of the specimens of *Hylotachys* examined, which were likely not ethanol-killed.

Previously synonymized under *Polyderis* (Erwin 1974b) and later considered a subgenus, *Polyderidius* Jeannel 1962 should be considered a separate genus, united by consistent morphological characters and distinct from *Polyderis* s.str. Species of *Polyderidius* are instead probably allied with *Paratachys* and *Tachys* s.str., based on the form of the elytral apical recurrent groove.

Nototachys Alluaud, 1930 is a small but distinctive group whose name has been considered a subjective synonym of Elaphropus (Erwin 1974) or the Elaphropus subgenus Sphaerotachys (Sciaky and Vigna-Taglianti 2003), as a subgenus of Elaphropus (Bousquet 2012) or Tachyura (Kópecky 2003), or as a separate genus (Lorenz 2005). The newly described South American species, Elaphropus (Nototachys) occidentalis, expands the known distribution of this previously Old World-restricted subgenus. Elaphropus occidentalis shares aspects of its overall form with E. comptus (Andrewes 1922), the type species of Nototachys, and its aberrant discal elytral chaetotaxy with E. (Nototachys) comptus borealis (Andrewes 1925).

Relationships among groups within the subtribe Tachyina, in particular *Elaphropus*, remain a subject of contention and have been reviewed by several authors in recent decades. The conflicting taxonomic concepts proposed in previous reviews, classifications, and checklists (Lindroth 1966, Erwin 1974b, Shilenkov 2002, Kopecký 2003, Sciaky and Vigna-Taglianti 2003, Lorenz 2005, Bousquet 2012) represent alternative hypotheses waiting to be tested in a molecular context.

Due to their small size and a lack of resources for their identification, tachyines are easy to overlook or misidentify. A good deal of undescribed tachyine diversity is likely hidden in uncurated material, stored bycatch, and existing collections (Baehr 2016). In the Amazon Basin, ecosystem level processes are thought to have generated the rapid diversification apparent in this and other groups (Erwin and Adis 1978). Detailed collection data and large sample sizes exist for a number of New World species discovered through long term, bulk collecting efforts employing passive traps, leaf litter sampling, and canopy fogging (Erwin 1983, 1984, 1991). Much less is understood of the way of life, intraspecific diversity, and distribution of species described from small series and with limited representation in collections. Conservation status is difficult to estimate for such rarely collected taxa as *Costitachys* and *Tachyxysta*, especially for those known only from unique collecting events (e.g., *Stigmatachys* and *Elaphropus* (*Idiotachys*)). Moreover, anthropogenic impact to rapid-

ly developing regions such as the Atlantic coast of South America has likely already affected the distribution and abundance of both described and undiscovered tachyine species.

### **Acknowledgements**

In addition to the individuals mentioned under *Material examined* above, the authors thank all the collectors and curators who provided specimens for this work: George Ball (UASM), Yves Bousquet (CNC), Warren Steiner (NMNH), Brian Farrell (MCZ), R.C. Graves, and the late Henry Howden, as well as curators Thierry Deuve (MNHN) and Cleide Costa (MZUSP) for loaning critical specimens from the collections of the late J. Negré and Hans Reichardt, respectively. Charyn Micheli provided much support and assistance with the NMNH Tachyina collections during this project, including processing of large loans and acquisition of literature and specimen data. Thanks to D.H. Kavanaugh and G.E. Ball for their comments on the manuscript. We especially thank David Maddison for his many hours of advice and encouragement throughout the project and for his valuable comments on drafts of the manuscript. This work was funded in part from the Harold E. and Leona M. Rice Endowment Fund at Oregon State University, through David Maddison. Funding for article processing charges was provided by the National Museum of Natural History, Smithsonian Institution, Department of Entomology.

### References

- Adis J, Paarmann W, Erwin TL (1986) On the Natural History and Ecology of Small Terrestrial Ground-Beetles (Col.: Bembidiini: Tachyina: Polyderis) from an Amazonian Black-Water Inundation Forest. In: Carabid Beetles, 413–427.
- Alluaud C (1930) Étude des *Tachys* Africains. Il. *Nototachys* subg. nov. Afra 2: 14–15.
- Andrewes HE (1922) Papers on Oriental Carabidae. The Annals and Magazine of Natural History 9: 161–169. doi: 10.1080/00222932208632757
- Andrewes HE (1925) A Revision of the Oriental Species of the Genus *Tachys*. Annali del Museo Civico di Storia Naturale di Genova 51: 372–502.
- Baehr M (2016) A peculiar gen. n. of the Bembidiine subtribe Tachyina from northern Queensland, Australia (Insecta, Coleoptera, Carabidae, Bembidiini, Tachyina). Transactions of the Royal Society of South Australia 35: 99–110. doi: 10.1080/03721426.2016.1147116
- Bates HW (1871) Notes on Carabidae, and descriptions of new species (No. 2). The Entomologist's Monthly Magazine 7: 244–248.
- Bates HW (1882) Insecta, Coleoptera, Carabidae. In Godman and Salvin, Biologia Centrali-Americana 1(1): 40–152.
- Bousquet Y (2012) Catalogue of Geadephaga (Coleoptera, Adephaga) of America, north of Mexico. ZooKeys 245: 1–1722. doi: 10.3897/zookeys.245.3416
- Casey TL (1918) A review of the North American Bembidiinae. Memoirs on the Coleoptera VIII, 1–223.

- Chaudoir M de (1846) Enumération des Carabiques et Hydrocanthares, recueillis pendant un voyage au Caucase et dans les provinces transcaucasiennes par Baron M. de Chaudoir et le Baron A. de Gotsch. J. Wallner, Kiew, 1–268.
- Chaudoir M de (1868) Observations synonymiques sur les Carabiques de l'Amérique septentrionale et descriptions d'espèces nouvelles de ce pays. Revue et Magasin de Zoologie Pure et Appliquée II 20: 212.
- Dejean PFMA (1821) Catalogue de la collection de coléoptères de M. le Baron Dejean. Crevot, Paris, 1–136. doi: 10.5962/bhl.title.11259
- Duftschmid CE (1812) Fauna Austriae, oder Beschreibung der österreichischen Insekten für angehende Freunde der Entomologie. Zweyter Theil. Akademie Buchhandlung, Linz und Leipzig.
- Erwin TL (1970) Unique structures in members of *Tachys* sensu lat. (Coleoptera: Carabidae). The Pan-Pacific Entomologist 46: 231–232.
- Erwin TL (1974a) Studies of the subtribe Tachyina (Coleoptera: Carabidae: Bembidiini), Part II: A Revision of the New World-Australian Genus *Pericompsus* LeConte. Smithsonian Contributions to Zoology, 1–96. doi: 10.5479/si.00810282.162
- Erwin TL (1974b) Studies of the Subtribe Tachyina (Coleoptera: Carabidae: Bembidiini) Supplement A: Lectotype designations for new world species, two new genera, and notes on generic concepts. Proceedings of the Entomological Society of Washington 76: 123–155.
- Erwin TL (1975) Studies of the Subtribe Tachyina (Coleoptera: Carabidae: Bembidiini), Part III: Systematics, Phylogeny, and Zoogeography of the Genus *Tachyta* Kirby. Smithsonian Contributions to Zoology. doi: 10.5479/si.00810282.208
- Erwin TL (1983) Beetles and other insects of tropical forest canopies at Manaus, Brazil, sampled by insecticidal fogging. In: Tropical Rainforest Ecology, 59–75.
- Erwin TL (1984) Small terrestrial ground-beetles of the Amazon basin (Coleoptera: Bembidiini: Tachyina and Anillina). Amazoniana 8: 511–518.
- Erwin TL (1991) Natural history of the carabid beetles at the BIOLAT Biological Station, Rio Manu, Pakitza, Peru. Revista Peruana de Entomologia 33: 1–85.
- Erwin TL (1994) Arboreal beetles of tropical forests: the Xystosomi group, subtribe Xystosomina (Coleoptera: Carabidae: Bembidiini). Part I. Character analysis, taxonomy, and distribution. The Canadian Entomologist 126: 549–666. doi: 10.4039/Ent126549-3
- Erwin TL (2004) The beetle family Carabidae of Costa Rica and Panamá: Descriptions of four new genera and six new species with notes on their way of life (Insecta: Coleoptera). Zootaxa 18: 1–18.
- Erwin TL, Adis J (1978) Amazonian Inundation Forests: Their Role as Short-Term Refuges and Generators of Species Richness and Taxon Pulses. In: Prance GT (Ed.) Biological Diversification in the Tropics, 358–371.
- Erwin TL, Kavanaugh DH (1999) Studies of the Subtribe Tachyina (Coleoptera: Carabidae: Bembidiini), Supplement D: Description of a male of *Costitachys inusitatus* Erwin, with notes on distribution of this species. The Coleopterists Bulletin 53: 52–55.
- Erwin TL, Kavanaugh DH (2007) Studies of the Subtribe Tachyina (Coleoptera: Carabidae: Bembidiini). Supplement E: A Revision of Genus *Costitachys* Erwin 1974. Proceedings of the California Academy of Sciences 58: 331–338.

- Erwin TL, Kavanaugh DH, Moore W (2002) The Family Carabidae: Key to the Tribes and Genera known to occur in Costa Rica. http://www.inbio.ac.cr/papers/carabidae/esp/images/CR carabid key.doc
- Hayward R (1900) A study of the species of Tachys of boreal America. Transactions of the American Entomological Society 24: 32–143.
- Kirby W (1837) The insects. In: Richardson J (Ed.) Fauna Boreali-Americana. J. Fletcher, Norwich, 325 pp.
- Jeannel R (1962) Les Trechides do la Paléantarctide Occidentale. In: Biologie de l'Amérique australe. Volume I. Paris, 527–655.
- Kopecký T (2003) Subtribe Tachyina Motschulsky, 1862. In: Löbl I, Smetana A (Eds) Catalogue of Palaearctic Coleoptera l: Archostemata Myxophaga Adephaga. Apollo Books, Stenstrup, 273–280.
- LeConte JL (1848) A descriptive catalogue of the geodephagous Coleoptera inhabiting the United States east of the Rocky Mountains. Annals of the Lyceum of Natural History of New York 4: 173–474. doi: 10.1111/j.1749-6632.1848.tb00277.x
- LeConte JL (1851) Descriptions of new species of Coleoptera, from California. Annals of the Lyceum of Natural History of New York 5: 125–184. doi: 10.1111/j.1749-6632.1852. tb00123.x
- Lindroth CH (1966) The ground-beetles (Carabidae, exdl. Cicindelinae) of Canada and Alaska. Part 4. Opuscula Entomologica, Supplementa 29, 409–648.
- Lorenz W (2005) Systematic list of extant ground beetles of the world. W. Lorenz, privately published by the author. Tutzing, Germany.
- Maddison DR (2014) An unexpected clade of South American ground beetles (Coleoptera, Carabidae, Bembidion). ZooKeys 155: 113–55. doi: 10.3897/zookeys.416.7706
- Motschulsky V de (1839) Coléoptères du Caucase et des provinces transcaucasiennes. Bulletin de la Société Impériale des Naturalistes de Moscou 12: 68–93.
- Motschulsky V de (1851) Enumération des nouvelles espèces de coléoptères rapportés par M. Victor Motschoulsky de son dernier voyage. Bulletin de la Société Impériale des Naturalistes de Moscou 24: 479–511.
- Motschulsky V de (1862) Entomologie spéciale. Remarques sur la collection d'insectes de V. de Motschulsky. Coléoptères. Études Entomologiques 11: 15–55.
- Netolitzky F (1914) Die Bembidiini in Winklers Catalogus. Entomologische Blätter 10: 164–176. Nicolai EA (1822) Dissertatio inauguralis medica sistens Coleopterorum species agri Halensis. Grunert, Halae, 1–48.
- Ortuño VM, Arillo A (2015) Fossil carabids from Baltic amber–III–*Tarsitachys bilobus* Erwin, 1971: an interesting fossil ground beetle from Baltic amber (Coleoptera: Carabidae: Trechinae): Redescription and comments on its taxonomic placement. Zootaxa 4027: 578–586. doi: 10.11646/zootaxa.4027.4.7
- Sahlberg RF (1844) Coleoptera diebus 15–27 Decembris anni 1839 ad Rio Janeiro lecta. Acta Societatis Scientiarum Fennicae 2(1): 499–522.
- Say T (1834) Descriptions of New North American Insects and Observations on Some Already Described. Transactions of the American Philosophical Society 4: 409–470. doi: 10.2307/1004840

- Sciaky R, Vigna-Taglianti A (2003) Observations on the systematics of the tribe Tachyini (Coleoptera Carabidae). Bollettino della Societa Entomologica Italiana 2: 79–96.
- Shilenkov VG (2002) New data on the taxonomy of the carabid tribe Tachyini (Coleoptera, Carabidae). Entomologicheskoe Obozrenie 81(1): 31–4.
- Spence JR (1982) Taxonomic status, relationships, and biogeography of *Anatrichis* LeConte and *Oodinus* Motschulsky (Carabidae: Oodini). The Coleopterists Bulletin 36: 567–580.